

PROGRAMME OF THE EUROPEAN UNION



co-funded with



NO_x and NH₃ emissions derived from satellite observations

Jieying Ding, Ronald van der A, Bas Mijling, Henk Eskes

KNMI

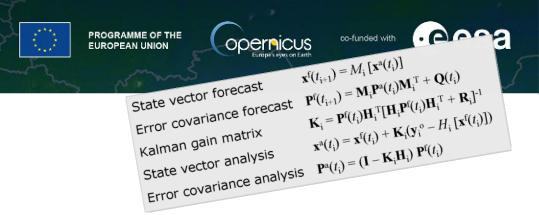
October, 2022, Taormina, Italy

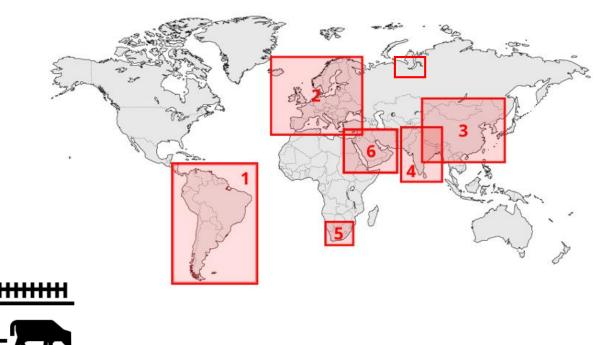
DECSO Daily Emissions Constrained by Satellite Observations

- It is fast: one model run per assimilation step of 1 day
- No a priori information needed: unknown sources will become visible.
- Full error estimation of new emission inventory
- Used for daily NO_x and NH₃ emissions
- DECSO v6.1
- Model: CHIMERE 2020 r3
- Observations:
 - TROPOMI NO2;
 - CrIS NH3 (provided by Mark Shephard^{*})







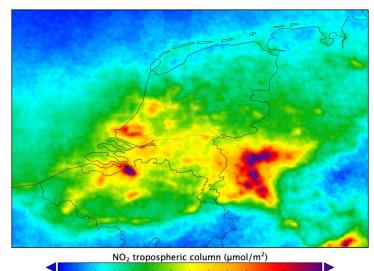


co-funded with

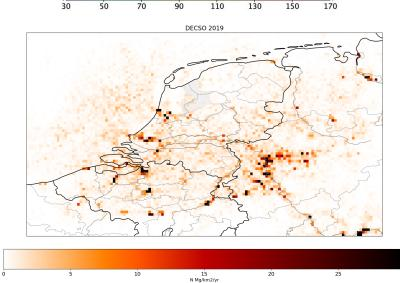
opernicus

• e e sa

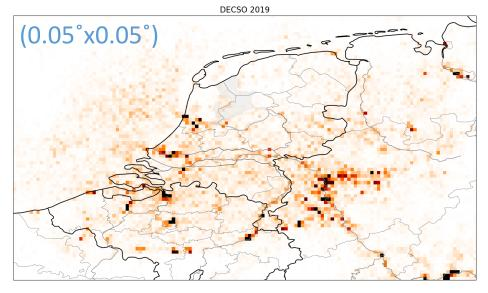




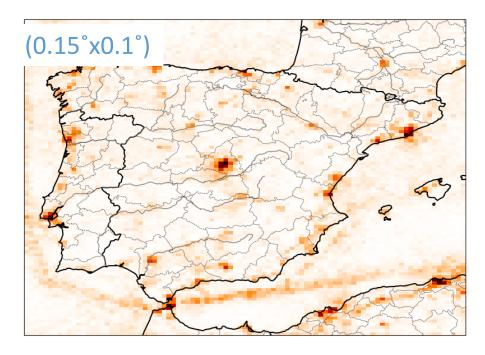
- Averaged TROPOMI NO2 observations (3.5x5 km)
- Meteorology plays a role



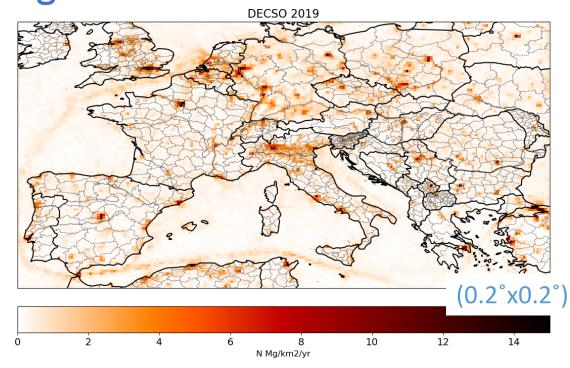
- Calculated NOx emissions (daily)
- Resolution is 0.05° (4-5 km)

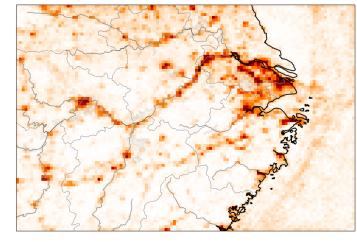


0	5	10	15 N Mg/km2/yr	20	25	30



Regions at various resolutions





N Mg/km2/yr (0.1°x0.1°)



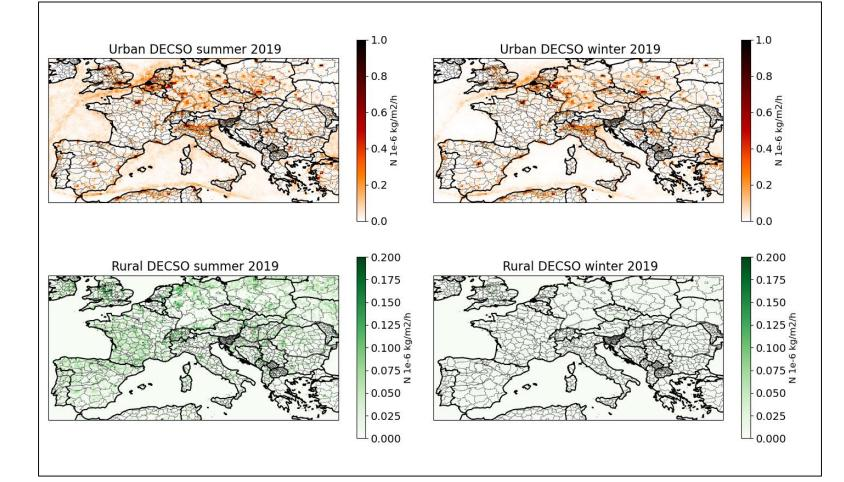
Split-up in anthropogenic and biogenic source sector

Distinguish sectors per grid cell based on the following assumptions:

- 1. Biogenic emissions in winter can be neglected, but have a strong signal in summer
- 2. Anthropogenic emissions do not show a seasonal cycle
- 3. All emissions over sea are of anthropogenic origin

Anthropogenic and biogenic NOx emissions

PROGRAMME OF THE EUROPEAN UNION






co-funded with

opernicus

· e esa



Country totals of NOx

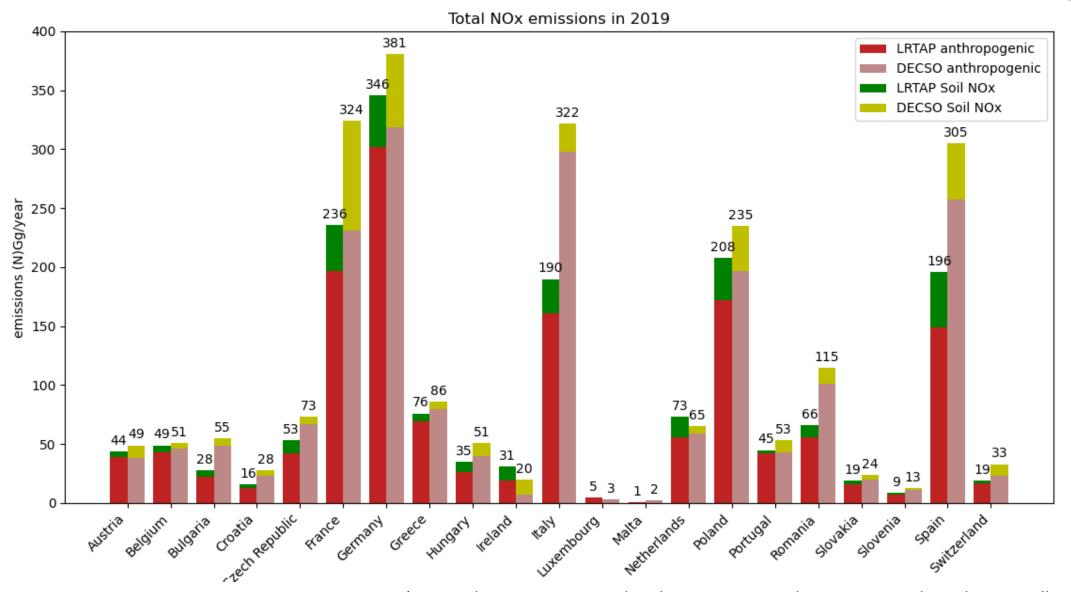


PROGRAMME OF THE EUROPEAN UNION

co-funded with

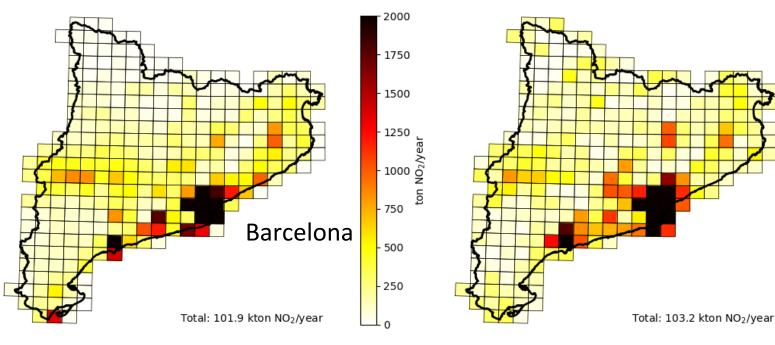
opernicus





LRTAP (National emissions reported to the convention on long-range transboundary air pollution) from EEA

NOx Emissions Catalunya 2019 (HERMES+bio)



NOx Emissions Catalunya 2019 (DECSO v6.1)

HERMES

Credits: Barcelona Supercomputing Centre + MEGAN (biogenic NOx) DECSO

(anthropogenic plus biogenic NOx)

2000

- 1750

- 1500

- 1250

- 1000 Q

- 750

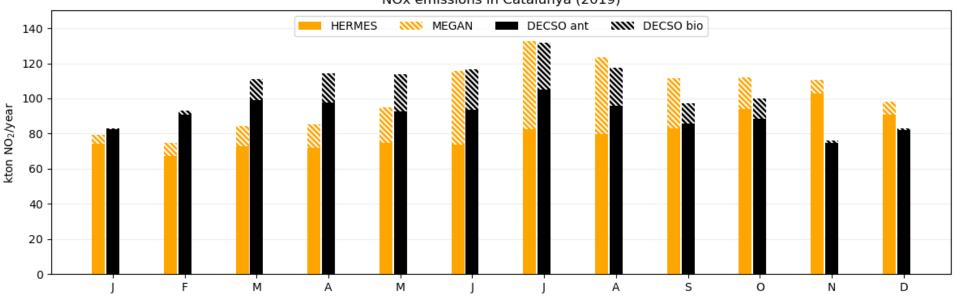
500

250

n

Comparison of NOx emissions over Catalonia

satellite-derived: DECSO anthropogenic and biogenic



NOx emissions in Catalunya (2019)

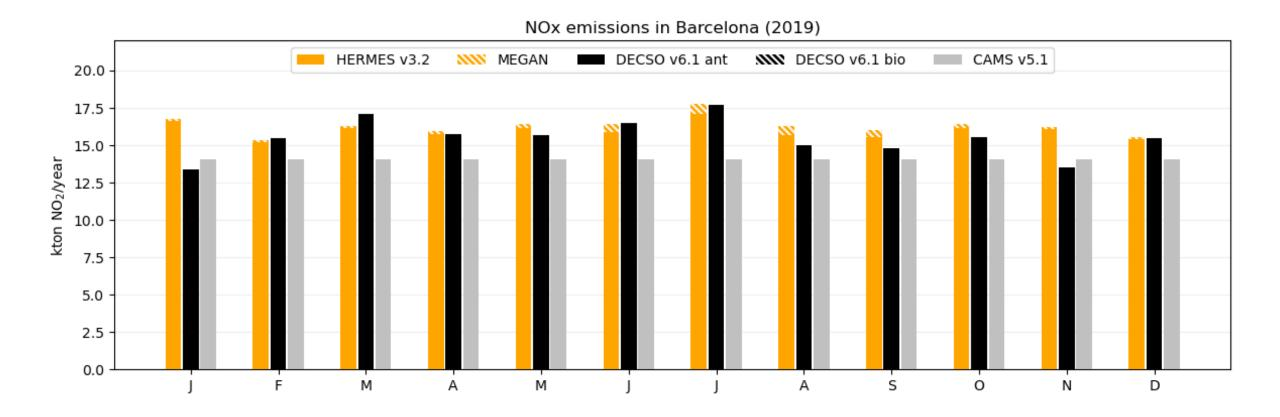
eesa

co-funded with

opernicus

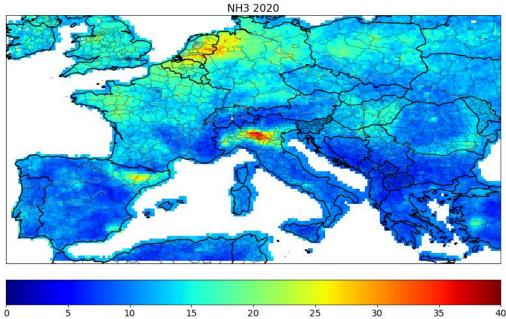
vs. bottom-up: HERMES (anthropogenic) and MEGAN (biogenic)



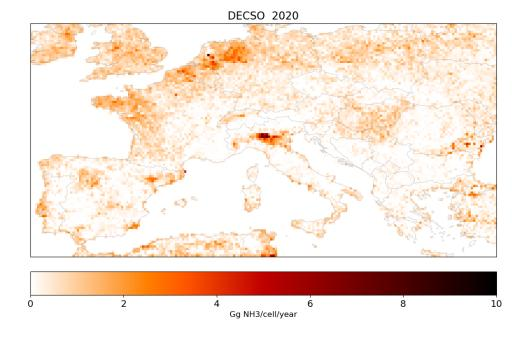


Concentrations to Emissions

NH3



1e15 molec/cm2

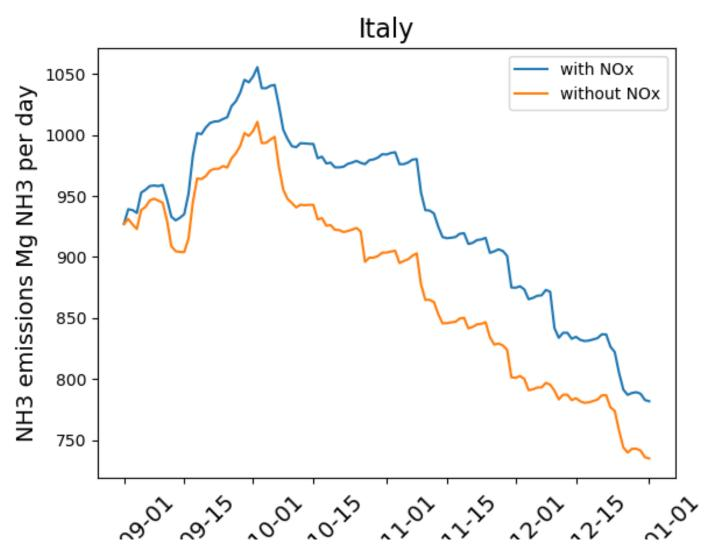


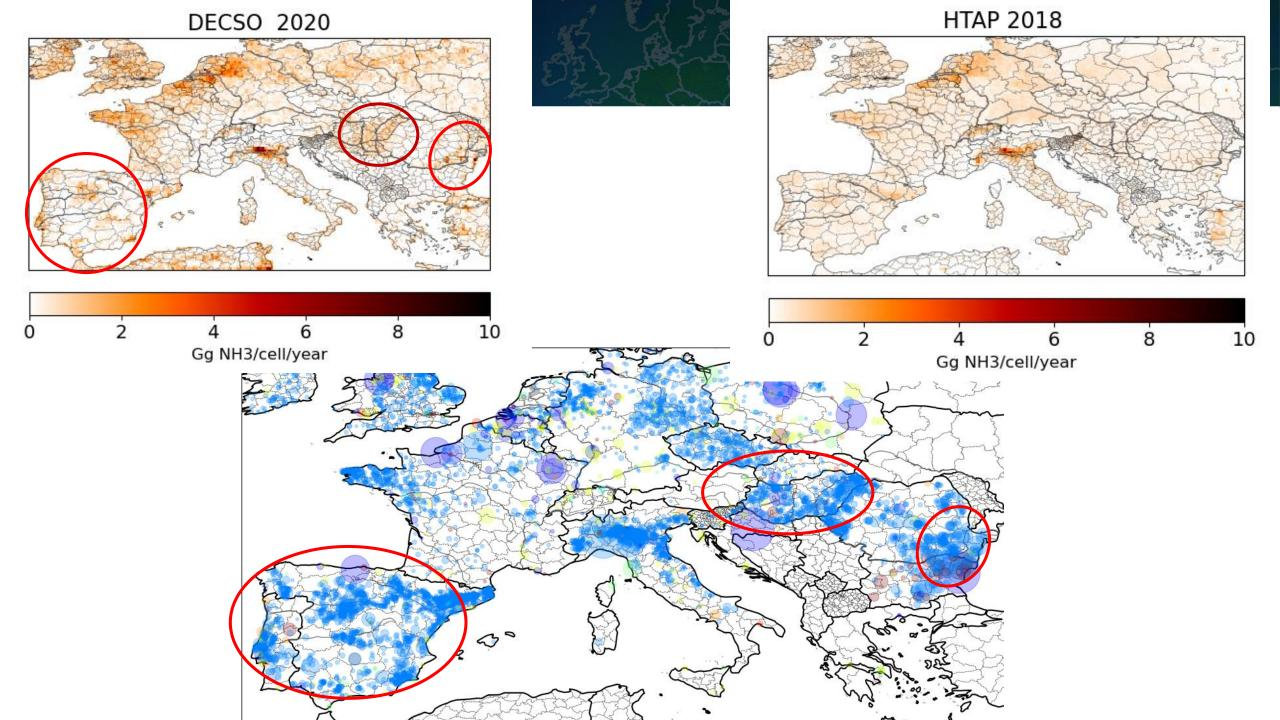
• esa

NH3 emission estimates

NOx emissions updated daily using TROPOMI

NOx emissions from bottom-up inventory (no daily updates)



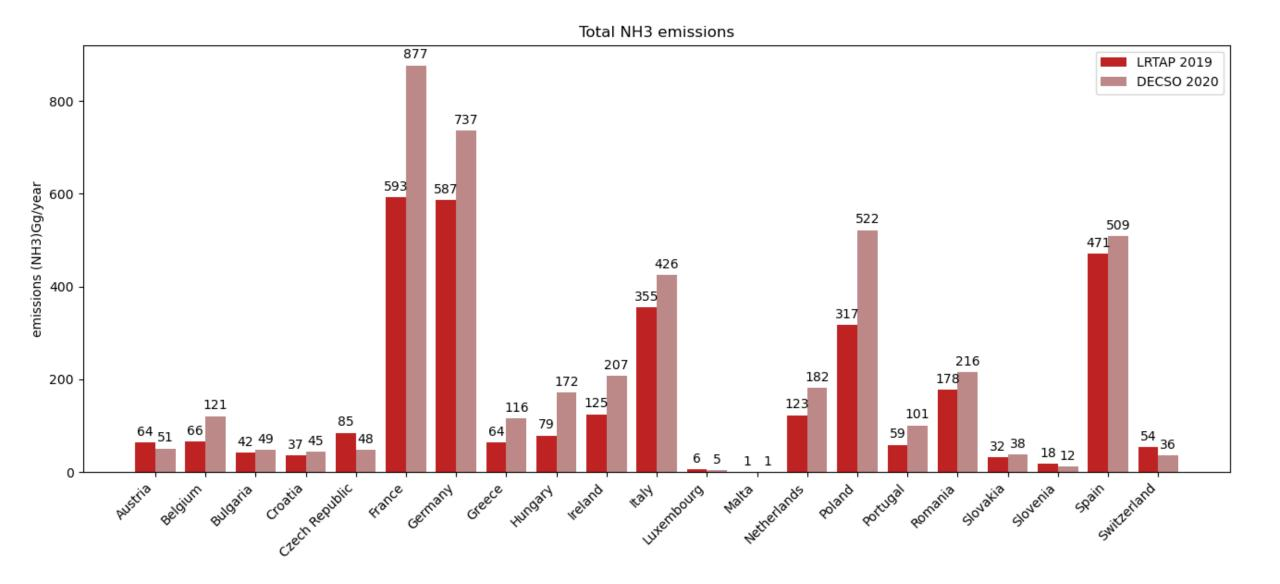


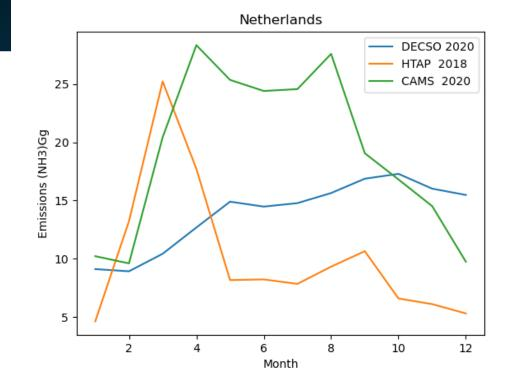
PROGRAMME OF THE EUROPEAN UNION

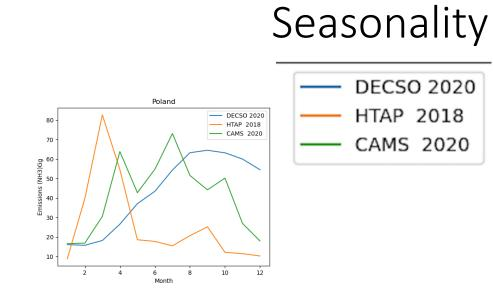
co-funded with

opernicus







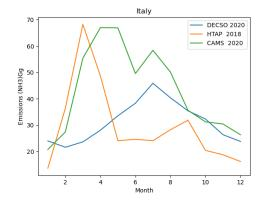


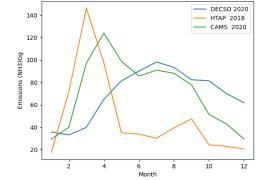
PROGRAMME OF THE EUROPEAN UNION



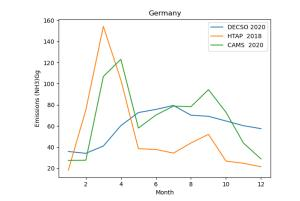
· e esa

co-funded with





France



Highlights

• With TROPOMI NO2 observations, NOx emissions are well estimated by the inversion technique.

eesa

co-funded with

opernicus

- We derive up-to-date high resolution NOx emission inventories due to high resolution TROPOMI observations.
- For NH3 emission estimates, up-to-date NOx emissions are crucial for the inversion method using CTM.