

On the potential and limitations of ML forecast models

Massimo Bonavita

Principal Scientist

Data Assimilation Team Leader

ECMWF

massimo.bonavita@ecmwf.int



Motivation...

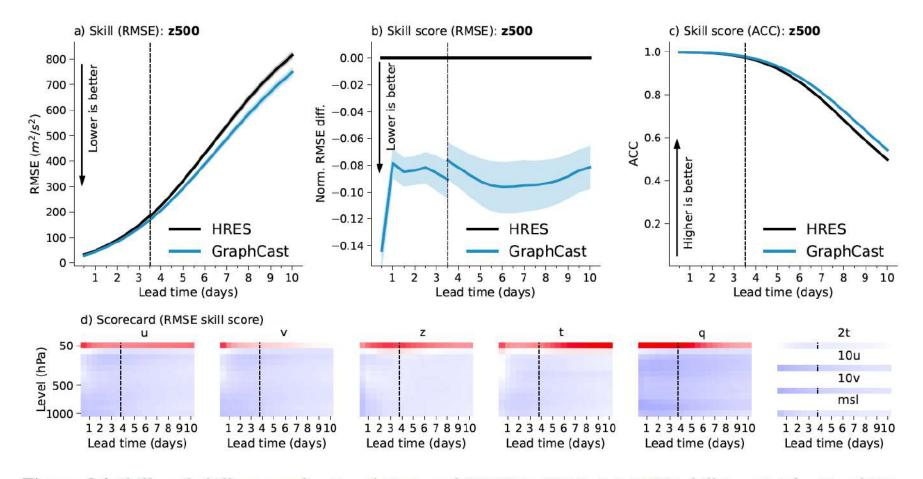


Figure 2 | Skill and skill scores for GraphCast and HRES in 2018. (a) RMSE skill (y-axis) for GraphCast (blue lines) and HRES (black lines), on z500, as a function of lead time (x-axis). Error bars represent 95%

A brave New World: Machine Learning Weather Prediction

- ML models for medium/extended-range weather prediction, trained on ERA5 reanalysis
- Starts with Dueben and Bauer, 2018, low-resolution Z500 field as an image-to-image problem, results not too exciting
- Turning point: Keisler, 2022, multiple vertical levels (13), higher resolution (1deg), Graph NN.
 Skill comparable to GFS, still below ECMWF
- Floodgates open: FourCastNet (NVIDIA, Pathak et al., 2022), Pangu-weather (Huawei, Bi et al., 2022), GraphCast (Google-DeepMind, Lam et al., 2022), FengWu (Academic, Chen et al., 2023)...
- Each claims to outperform all previous MLWP model and all traditional physics-based NWP systems, and at a fraction of the cost!!



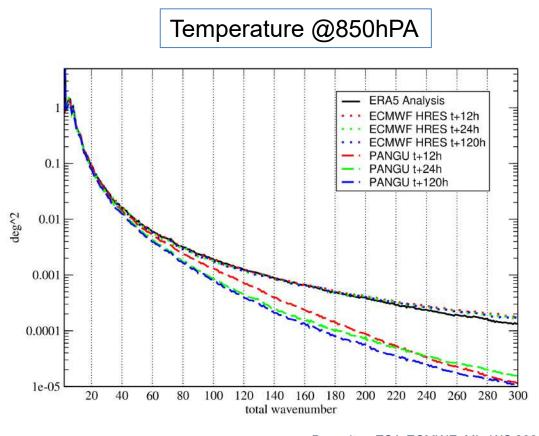


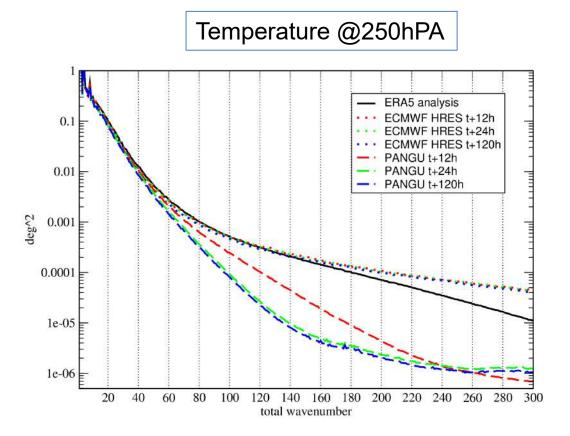




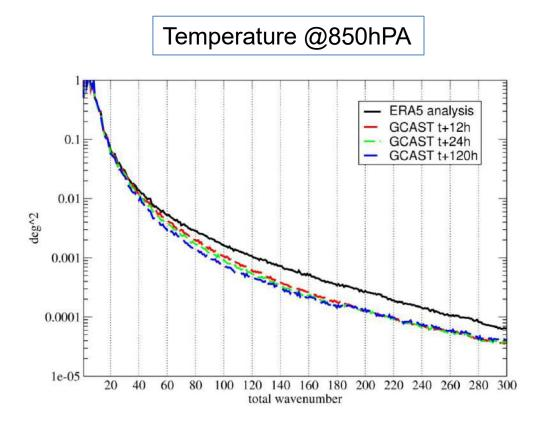
- NN Architecture:
 - 1. Pangu-Weather, FourCastNet: Vision Transformer
 - 2. GraphCast and similar: Graph Neural Network
- Training dataset: ERA5, 0.25 deg, O(10) pressure levels + surface fields
- Timestepping:
 - 1. FourCastNet, GraphCast, and others: autoregressive, 6h timestep $X^t = ML(X^{t-\Delta t})$
 - 2. Pangu-Weather: "Hierarchical Temporal Aggregation", i.e. train 4 separate NNs to forecast at t+1, 3, 6, 24 hours and combine them as required

• ERA5 Analysis and Pangu-Weather forecast power spectra:

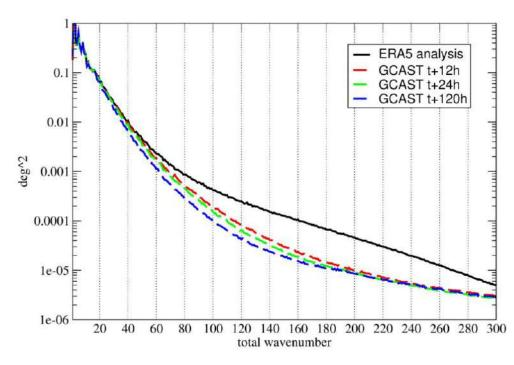




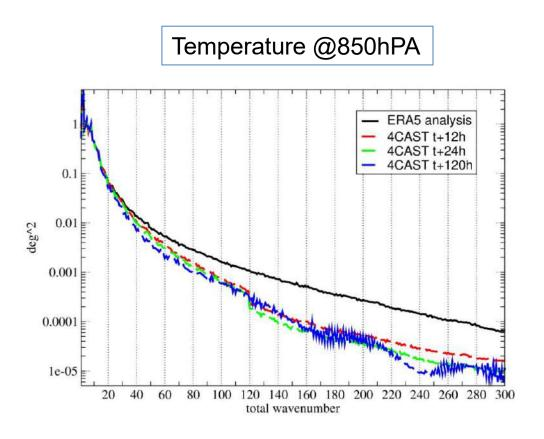
ERA5 Analysis and GraphCast forecast power spectra:

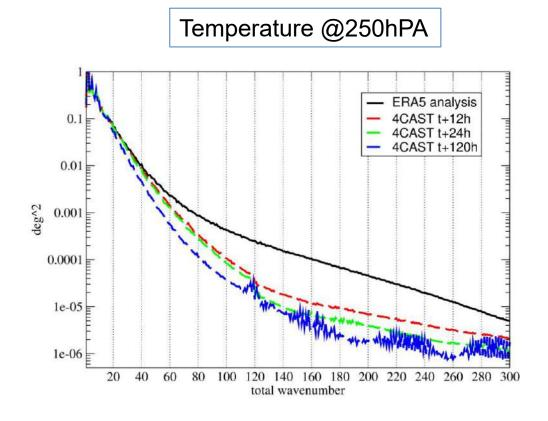




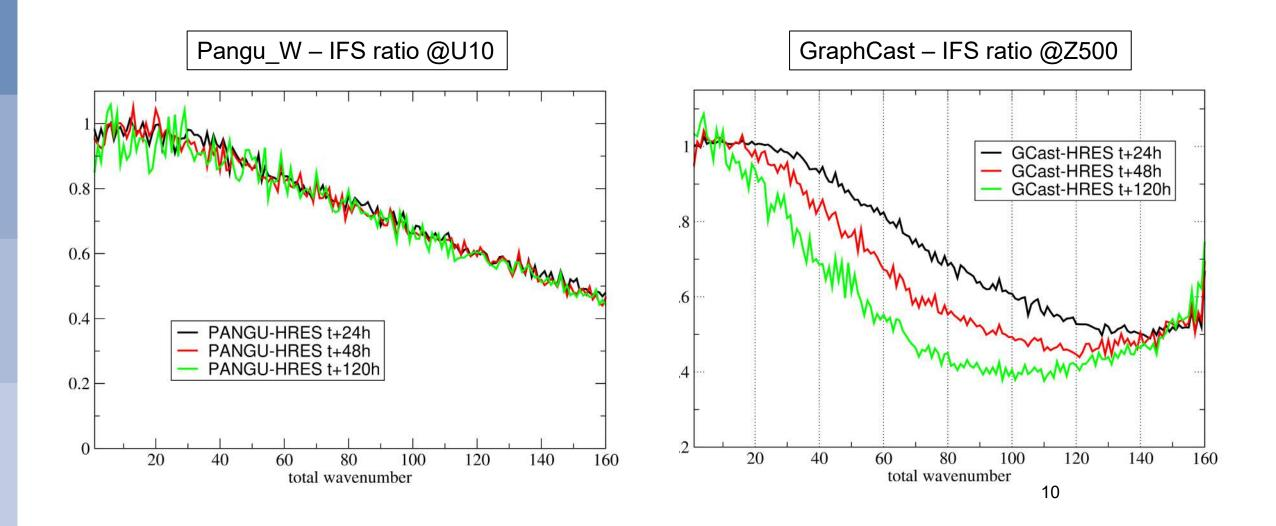


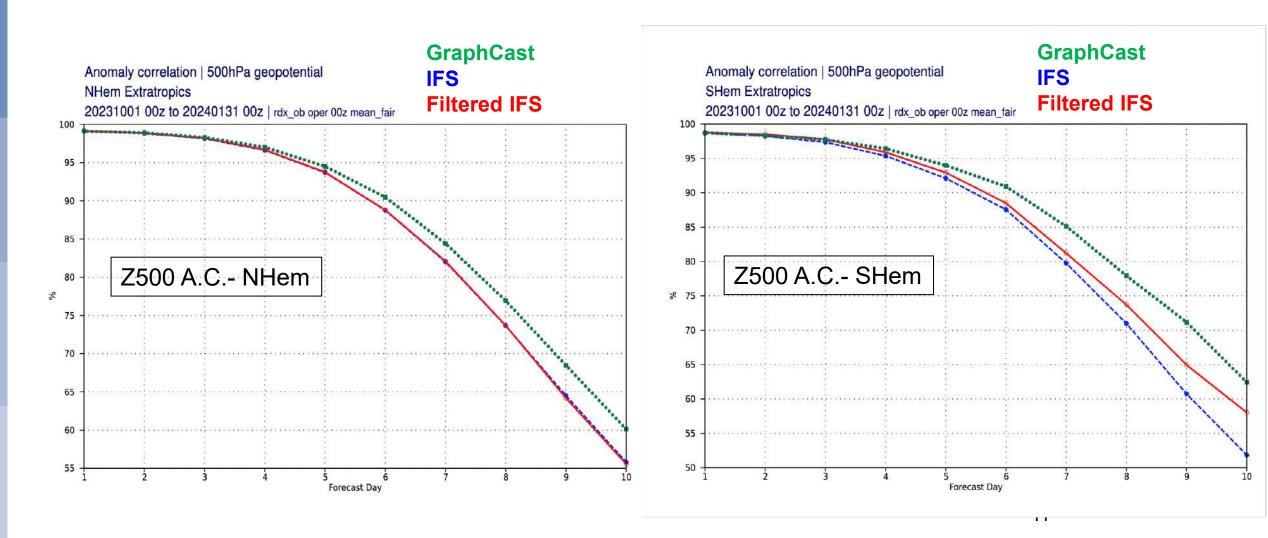
• ERA5 Analysis and FourCastNet forecast power spectra:

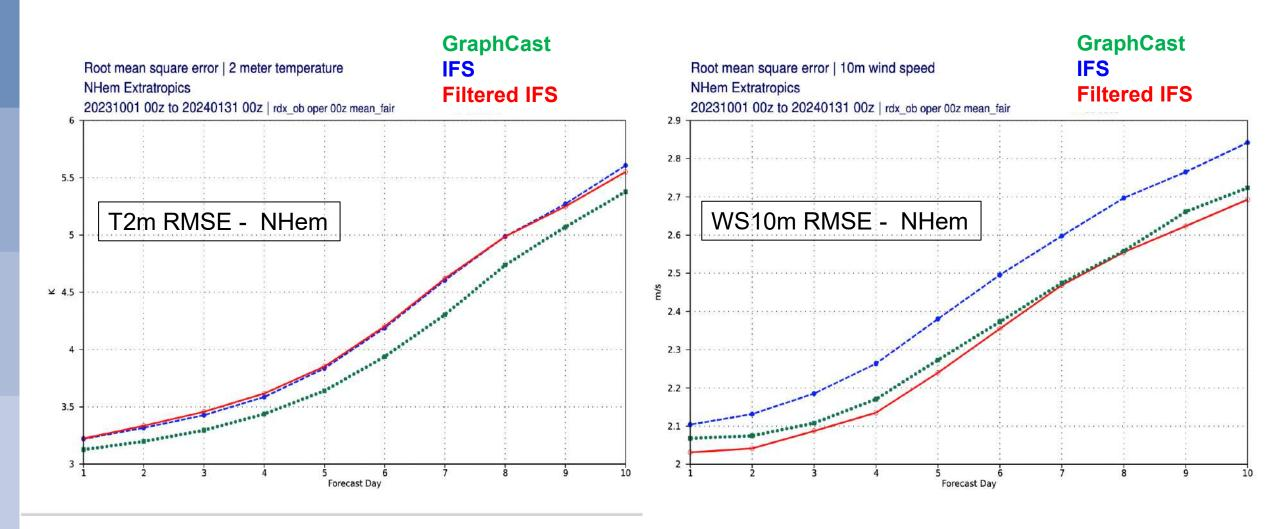


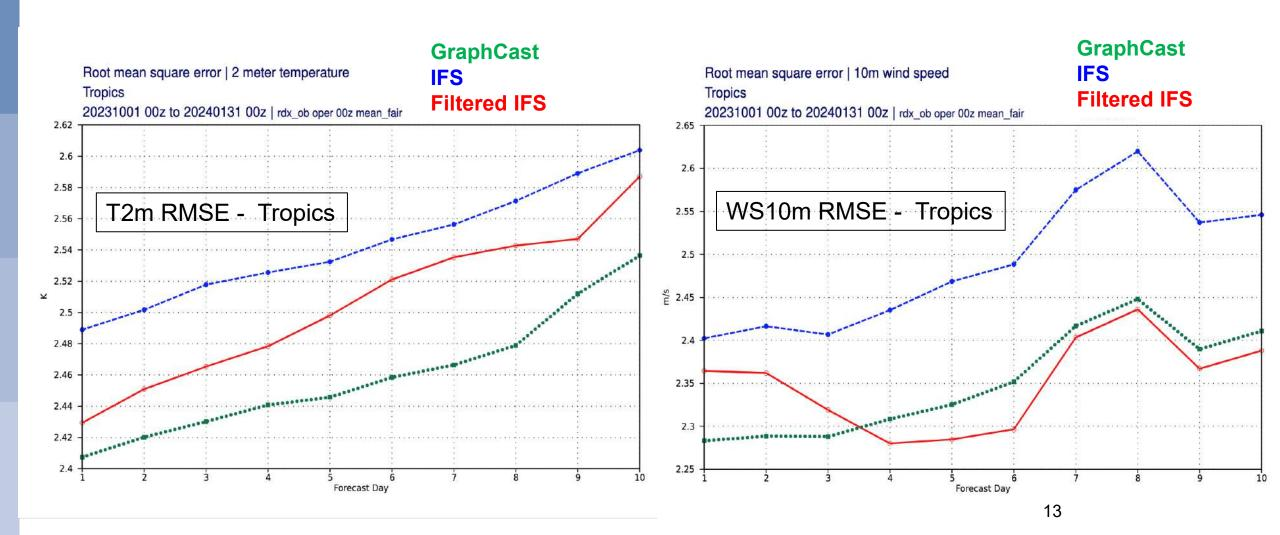


- Method:
 - 1) Compute the ratio of spectral variances of ML models' forecasts to IFS forecasts at all forecast ranges
 - 2) Use 1) to spectrally filter IFS forecast output
 - 3) Verify filtered IFS forecast output







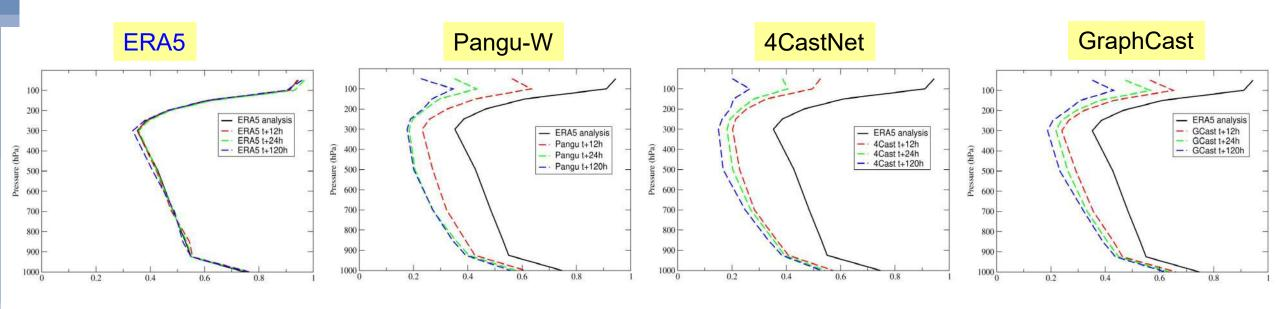


- Definitely! But not the only one...
- ML skill for variables with longer error correlation length scales (e.g. geopot., temperature) does not benefit much from ML spectra filtering
- Skill of variables with redder error spectra (wind, humidity) is largely driven by intelligent smoothing of ML forecasts
- What is/are the other ingredients of ML skill?
 - Ability to do online correction of flow-dependent model errors
 - Lack of upscale error growth from convection and moist processes in the forecast (e.g., Zhang et al., 2002; Selz and Craig, 2023)
 - to be continued...

- The peculiarities of the forecast spectra of ML models have other consequences beyond interpretation of forecast skill measures
- One of them is the lack of physical consistency

Vorticity and divergence decomposition of the flow:

$$\mathbf{u} = \mathbf{u}_d + \mathbf{u}_v = -\nabla \chi + \mathbf{k} \times \nabla \psi$$
$$\nabla^2 \chi = \mathbf{\delta}, \ \nabla^2 \psi = \mathbf{\zeta}$$



What does this mean?

Divergent motions dynamically drive vertical motions.

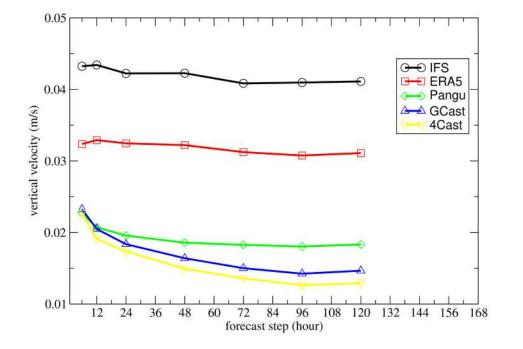
Vertical velocity is not typically predicted by ML models but can be diagnosed by integrating the continuity equation on forecasted pressure-level fields (Holton and Hakim, 2012):

$$\omega(p) = \omega(p_s) - \int_{p_s}^{p} \left(\frac{\partial u}{\partial x} + \frac{\partial v}{\partial y}\right)_{p} dp$$

This is a (surprisingly!) good proxy over Ocean and low topography areas

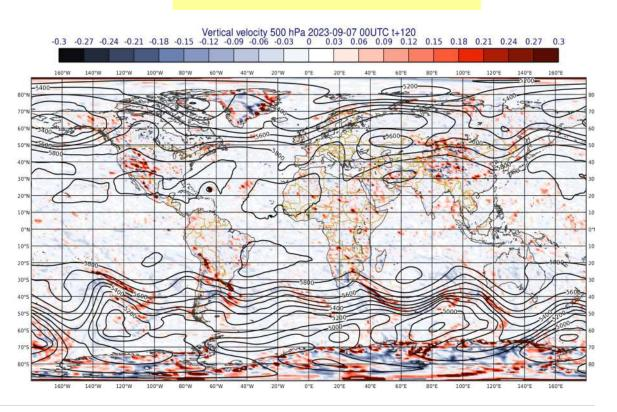
$$\omega(p) = \omega(p_s) - \int_{p_s}^{p} \left(\frac{\partial u}{\partial x} + \frac{\partial v}{\partial y}\right)_{p} dp$$

The progressive reduction in the magnitude of the ML models forecasted divergence leads to increasingly weak vertical velocity forecasts:

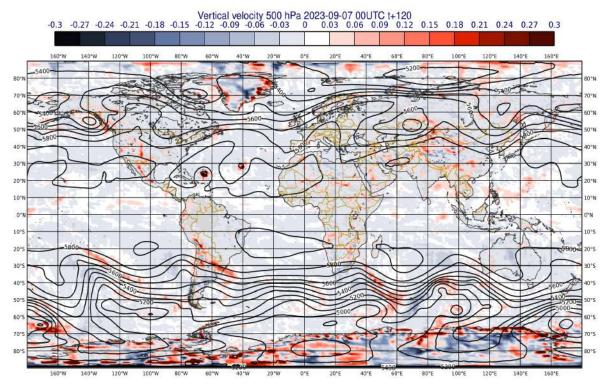


Evolution of mean abs value of fcst vert velocity IFS, ERA5 Pangu-W GraphCast FourCastNet


ERA5 fcst vert. vel. 2023-09-07 00UTC t+120h



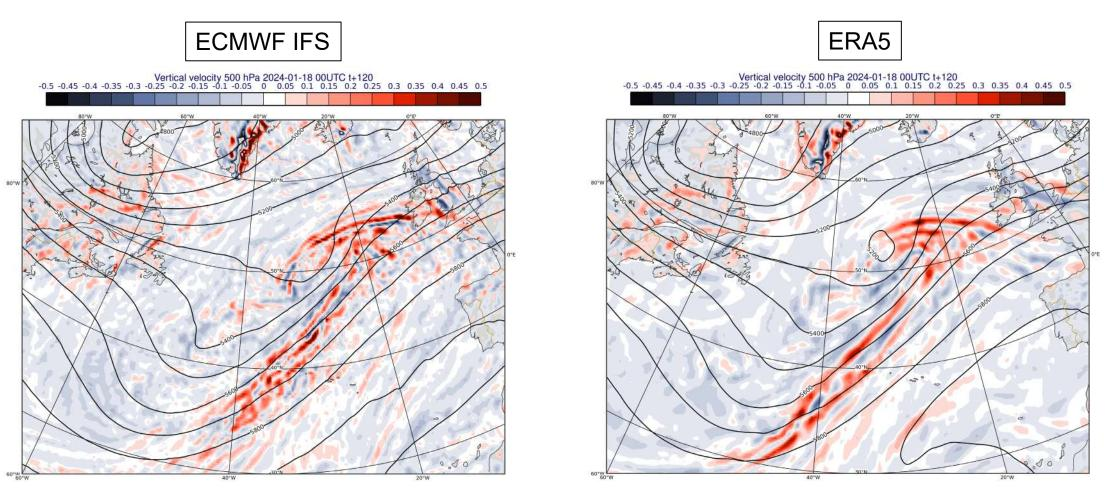
Pangu-Weather fcst vert. vel. 2023-09-07 00UTC t+120h



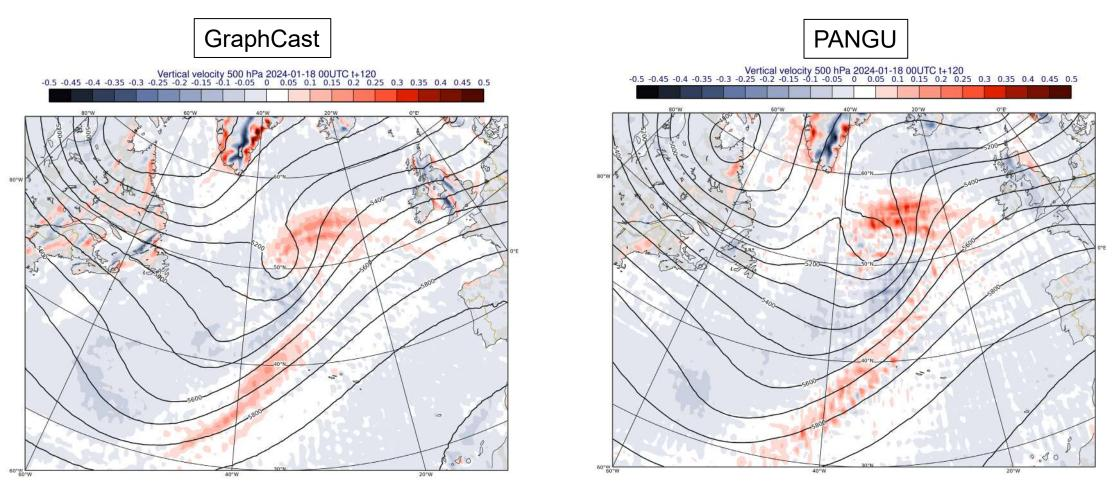
Extra-tropical cyclonic development



Extra-tropical cyclonic development



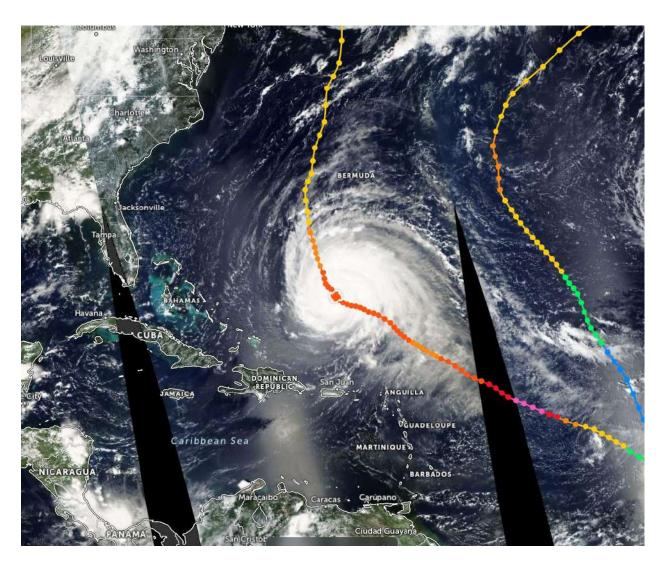
Extra-tropical cyclonic development



Z500 + vert. vel. (m/s, shaded) 2024-01-18 00UTC t+120h

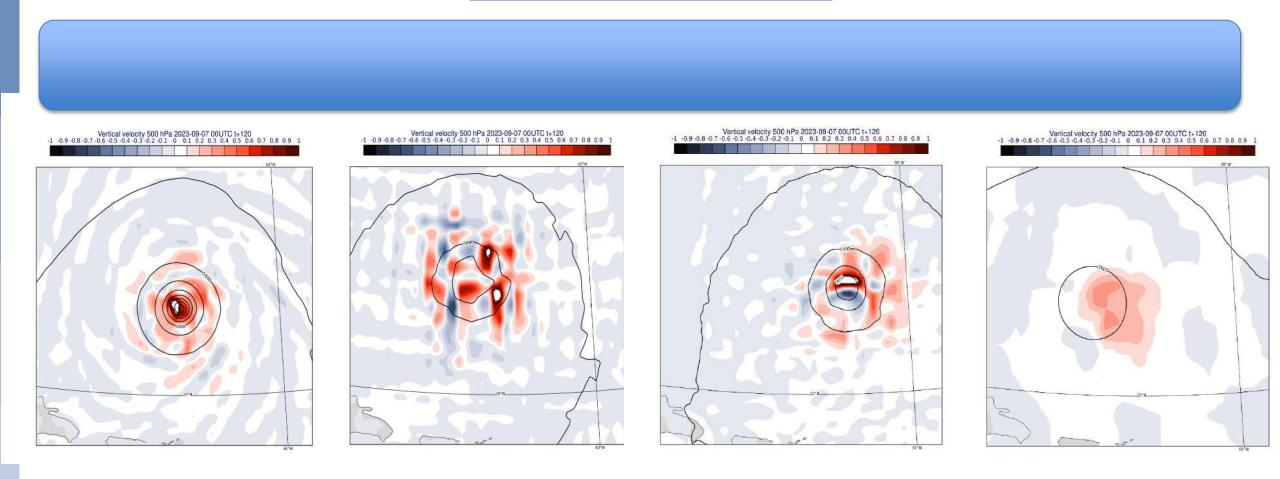
Hurricane Lee, 12 September 2023 01UTC

Strongest TC of the 2023 Atlantic Season, Category 3 at the time



https://zoom.earth/storms/lee-2023/#map=satellite-hd

Z500 + vert. vel. (m/s, shaded) 2023-09-07 00UTC t+120h



Z500 + vert. vel. (m/s, shaded) 2023-09-07 00UTC t+120h

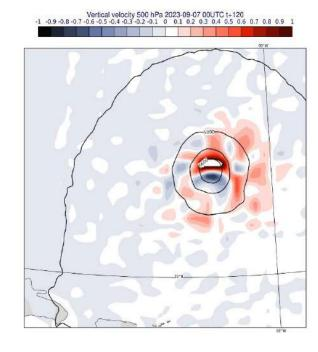
Vertical velocity 500 hPa 2023-09-07 00UTC t+120
-1 -0.9 -0.8 -0.7 -0.6 -0.5 -0.4 -0.3 -0.2 -0.1 0 0.1 0.2 0.3 0.4 0.5 0.6 0.7 0.8 0.9 1

IFS

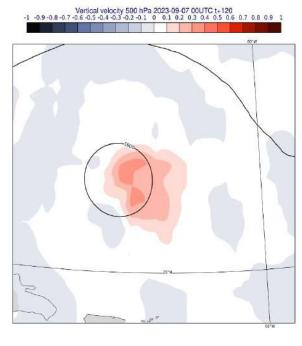
Pangu-Weather

Vertical velocity 500 hPa 2023-09-07 00UTC t+120
-1 -0.9 -0.8 -0.7 -0.6 -0.5 -0.4 -0.3 -0.2 -0.1 -0.2 -0.3 -0.4 -0.5 -0.6 -0.7 -0.8 -0.9 -1

GraphCast



FourCastNet



Discussion (1)

- 1. The "blurriness" of predictions is a feature of MLWP models' forecasts
- 2. This is because the output of any statistical regression (linear or nonlinear, eg NN) derived using a L2/L1 norm* converges to the conditional mean/median of the target data in the training distribution in the limit of large sample size (Bishop, 1995):

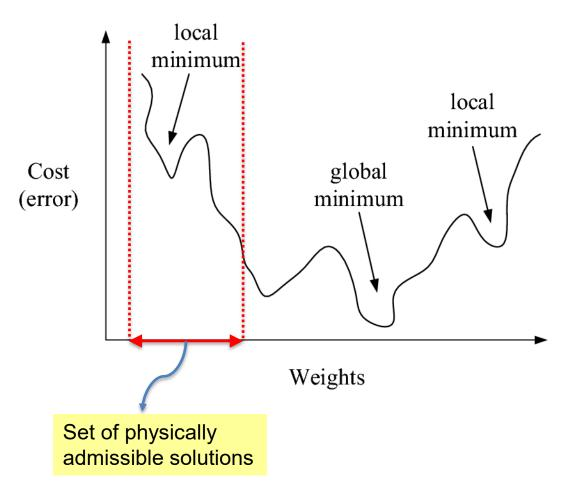
$$ML(x, \mathbf{w}) \xrightarrow[N \to \infty]{} \langle y_k | x \rangle$$

3. One can try different loss functions and/or enforce constraints in spectral space, but RMSE/ACC types of forecast skill scores will likely suffer

*Mean Squared Error / Mean Absolute Error

Discussion (2)

- Another issue is that different atmospheric motions/scales are not equally predictable (eg, divergence is less predictable than vorticity, mesoscales are less predictable than synoptic scales, etc.)
- Current ML forecast models are trained with an unconstrained minimisation of a L2/L1 loss function: this will give you the best RMSE/ACC but not a physical state
- 3. Constraints from conservation laws/physical balances will need to be enforced in the loss function to guarantee the ML produces a physically consistent output
- 4. But enforcing conservation laws/physical balances will have an impact on RMSE/ACC forecast skill scores



Discussion (3)

- 1. ML models are effective and uber-efficient forecast tools. We are gradually understanding where their skill is and what drives it
- 2. ML are not physical emulators, by construction!
- 3. There are ways to enforce physical realism in the ML solution, at the cost of perceived forecast skill: physics-constrained ML
- 4. Alternatively, one can take the road of embedding ML tools in the standard DA/NWP machinery: Hybrid ML-DA/Model
- 5. To be continued...