ACI EUROPE RACE 2024

COLLABORATION WITH OTHER REGIONAL AIRPORTS

THE LAUNCH OF THE NAPLES AND SALERNO AMALFI COAST AIRPORT SYSTEM





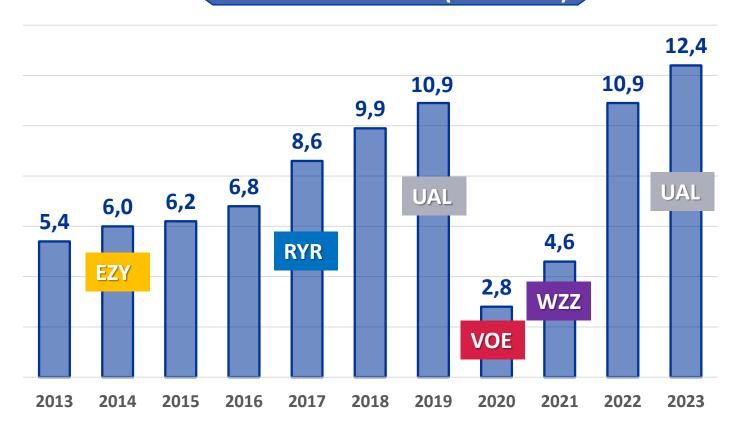




Naples Airport Traffic 2013-2023

Passenger traffic more than doubled in 10 years

TOTAL PASSENGERS (MILLIONS)



The pillars of NAP growth



2022: total recovery, back to pre-covid level

The only airport in groups 1 and 2 with overall traffic exceeding 2019 level.

TOTAL PASSENGERS 2022

10,9 Million

0,5% vs 2019

Traffic performance
change year-on-year
Top 5 airports in each group

Group 1 A>25 million per year		Group 2 25>♣>10 million per year		Group 3 10>\$\hat{k} > 5 million per year		Group 4 \$\hat{k} < 5 million per year	
PMI	-3.9%	NAP	+0.5%	ALA	+15.6%	TIA	+55.7%
IST	-6.2%	CTA	-1.2%	RHO	+6.5%	PRN	+26.1%
ORY	-8.4%	TFS	-3.3%	HER	+1.7%	JTR	+25.6%
LIS	-9.3%	ОРО	-3.6%	РМО	+1.4%	FNC	+20.8%
ATH	-11.2%	BGY	-5.1%	ACE	+0.7%	rıs	+20.4%

FY 2022

The pillars of recovery

Attract more solid low-cost carriers (LCCs traffic share 81%)

Increase LCCs aircraft based from **9** in 2019 to **15** in 2022

Comeback of all hub carriers including United Airlines

Big boost in the Domestic offer
Traffic share from **32%** in 2019 to **36%** in 2022

2023: at the top again

Best performer in Q2 and Q3

TOTAL PASSENGERS 2023

12,4 Million

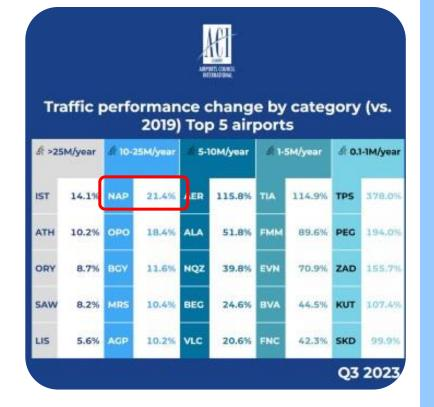
+ 14,1% vs 2019

Traffic performance change vs 2019

Q2 2023

Top 5 airports in each group

Group 1 \$\hat{\sigma} > 25 million per year		Group 2 25>औ>10 million per year		Group 3 10>औ>5 million per year		Group 4 \$\$\int <5\$ million per year	
IST	+14.5%	NAP	+17.3%	AER	+107.0%	TIA	+115.7%
ATH	+10.4%	BGY	+17.1%	ALA	+46.1%	EVN	+89.1%
LIS	+4.8%	ОРО	+17.0%	BEG	+25.1%	FMM	+55.3%
PMI	+4.3%	AGP	+9.7%	РМО	+18.0%	PRN	+50.1%
SAW	+3.8%	MRS	+9.5%	VLC	+16.8%	OVD	+40.0%
SAW	+5.8%	MRS	+9.5%	VLC	+10.8%	OVD	+40.0%



Highlights

4 Based low-cost carriers

16 Aircraft based

79% LCCs traffic share

17 Full service carriers

Direct daily flights operated by United

Daily flights to 18 hubs



A strong commitment to sustainable growth

€ 16 million enviromental masterplan

KEY ACTIONS



Solar Panel to use Photovoltaic energy



Electric Ramp Vehicles



Intensive planting in the urban areas surrounding the Airport



New «Initial Climb Procedure»



Incentive policy dedicated to new generation and bigger aircraft ops



KEY ACHIEVEMENTS 2023

- > Reduction of more than **570** hours of flight-time
- Nearly 13,000 fewer tonnes of CO2 emitted
- ➤ Reduction of 33% of total noise-exposed people

A strong commitment to sustainable growth

CERTIFICATE OF ACCREDITATION LEVEL ACA



Achieved in November 2022

Reduction of CO2 emissions over the time (since 2013 emissions per passenger reduced by 65%)



www.airportCO2.org



Aim for 2024: to reach zero emissions



> NAPLES

NETWORK SUMMER 2024

Shannon •

NEWS

Delta Air Lines **NEW YORK JFK** American Airlines **PHILADELPHIA**



Cagliari

Tunisi 💿

Palermo o

Trapani •

Lampedusa •

Oslo

Mahon

di Maiorca

Palma

Ibiza

Barcellona •

Madrid Valencia

STOCCOLMA

Helsinki

Salonicco

Skiathos

Santorini

Mykonos

SITIA

ATENE

Corfù

ZANTE

Chania 👞

Heraklion

PREVEZA

Catania

Malta

COMISO

Cefalonia

NEWARK JFK NEW YORK PHILADELPHIA



Lisbona

Siviglia •

Malaga •

Porto C

Sharm el-Sheikh Hurghada •

Pafos

Istanbul

Karpathos

Rodi

MARSA ALAM

easyJet

COMISO **CRETA SITIA GRAN CANARIA**

NANTES

PREVEZA

VOLOTEA

ZANTE

ATENE

LIONE

SPALATO

EUROWINGS

HANNOVER

STOCCOLMA

CASABLANCA

Dubai

Tel Aviv

ROYAL AIR MAROC

MARRAKECH MARSA ALAM

2024: a quality driven growth

boost in connectivity to North America





36 daily flights to **21** hubs

Further increases

Iberia express: from 10 to 12/7 Swiss: from 16 to 18/7

Turkish Airlines: from 12 to 18/7

easyJet: **8**th aircraft based

We are getting closer and closer to reaching the annual movements cap...

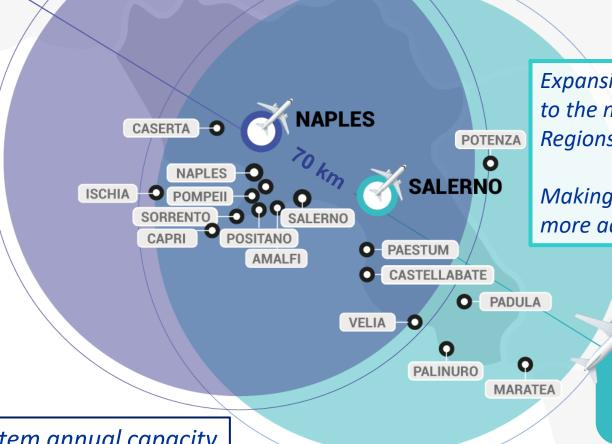




THE CAMPANIA AIRPORT SYSTEM 1 management company, 2 airports



NAP



Expansion of the catchment area to the neighboring Southern Regions (Calabria and Basilicata)

Making a bucket list destination more accessible

SALERNO AMALFI COAST AIRPORT

QSR

Enhancement of the Airport System annual capacity up to **18 million passengers**

THE IDEAL GATEWAY TO THE AMALFI COAST...

one of world's most attractive and popular destinations





SALERNO AMALFI COAST AIRPORT

A progressive development

11th July 2024
opening to
Commercial flights
and General Aviation



2024

- Runway (2,000 m)
- Commercial Aviation Apron (East)
- Commercial Aviation Terminal:
 - 4 Check-in desks
 - 2 Security archways
 - 2 Boarding Gates
 - 2 Baggage delivery belts

2025

- Runway (2,200 m)
- New General Aviation
 Terminal (to be used also for Commercial Aviation in 2025 and 2026)

2026-2027

- General Aviation Apron (West)
- New Commercial Aviation Terminal (available from 2027):
 - 16 Check-in desks
 - 5 Security archways
 - 5 Boarding Gates
 - 3 Baggage delivery belts







READY FOR TAKE-OFF JULY 2024

> 9 ROUTES





Salerno Amalfi Coast airport promotion





Volotea & easyJet web channels' promotion of Salerno Amalfi Coast airport

Naples & Salerno Amalfi Coast
 promotion through social posts &
 reels

Facebook: 123.240 followers
Instagram: 12.300 followers

THE CAMPANIA AIRPORT SYSTEM

Co-operation as a catalyst for success

Managing the airport system will:

- **Allow** the development of areas with specific growth potential for each of the two airports in a constructive fashion
- **Enable** the quicker attainment of economic sustainability for the start-up airport
- **Ensure** the economically sustainable expansion of air transport in the region, benefiting both local traffic demand and the inbound tourism industry



THE CAMPANIA AIRPORT SYSTEM

Co-operation as a catalyst for success



Sustainable growth strengthening connectivity through hub carriers quality offer and more intercontinental services



Mainly point-to-point connections to serve a growing leisure and VFR traffic demand



See you in NAP&QSR!