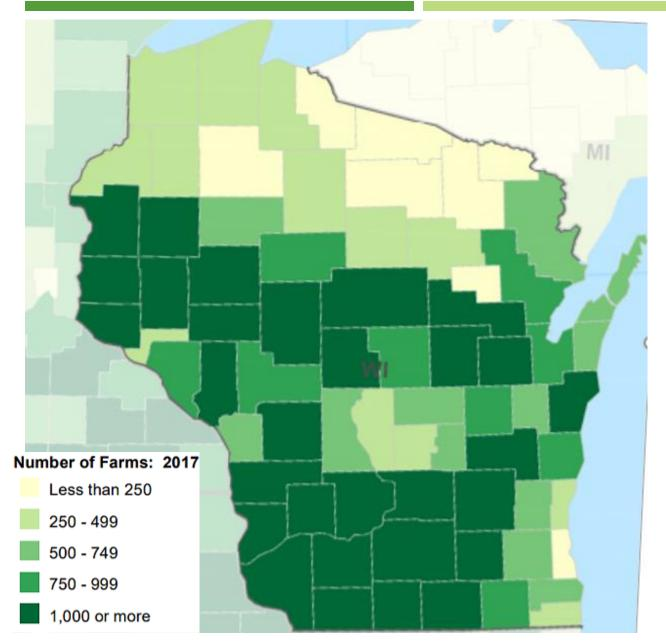


Supporting Farmers' Mental Health & Well-Being

Jessica Beauchamp MSW, LCSW, SAS, CSOTS
Off The Couch Counseling & Consultation

Jayne Krull
Director, Wisconsin Farm Center

WISCONSIN DEPARTMENT OF AGRICULTURE, TRADE AND CONSUMER PROTECTION (DATCP)



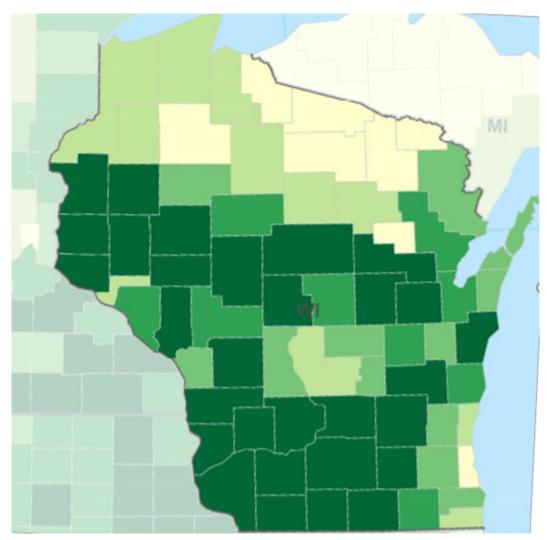
NUMBER OF FARMS IN WISCONSIN (2017)

Counties with 1,000+ farms include:

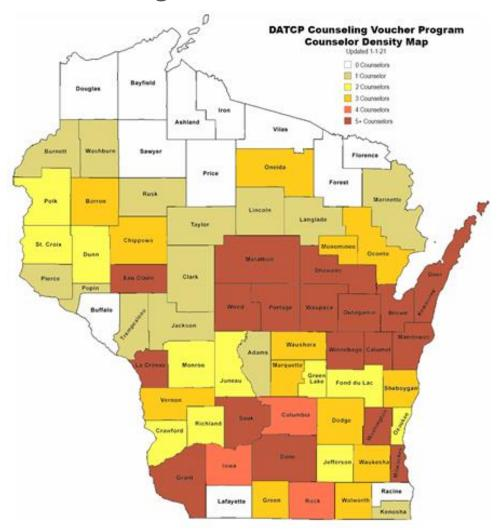
- Barron
- Chippewa
- Clark (2,095)
- Columbia
- Crawford
- **Dane** (2,566)
- Dodge
- Dunn
- Eau Claire
- Fond du Lac
- **Grant** (2,482)
- Green
- lowa
- Jefferson
- Lafayette

- Manitowoc
- Marathon (2,237)
- Monroe
- Outagamie
- Pierce
- Polk
- Rock
- Richland
- Sauk
- Shawano
- St. Croix
- Trempealeau
- **Vernon** (1,961)
- Waupaca
- Wood

Farms



Counseling Voucher Network





FARMING & ITS UNIQUE STRESSORS

AND THE STRENGTH OF FARMERS





FROM THE FARMERS: MAJOR STRESSORS *



I.Time Pressure



2. Management of the Farm



3. Unpredictable Income



4. Isolation



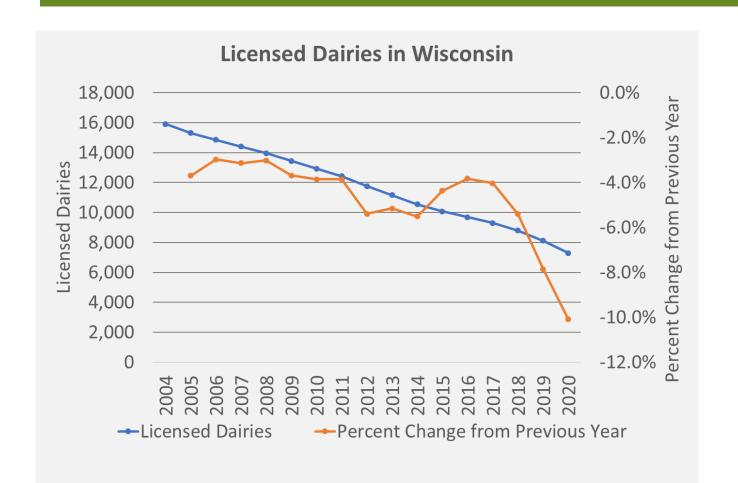
5. Farm Succession& InterpersonalConflicts

Other Stressors include:

- COVID
- Financial Management
- Pressure to Expand & Improve
- Daily Unpredictability
- Life



A STRUGGLING WISCONSIN FARM LANDSCAPE



2019


10% (818 farms) of dairy herds went out of business

2020

343 dairy herds went out of business



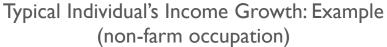
FARM FINANCES

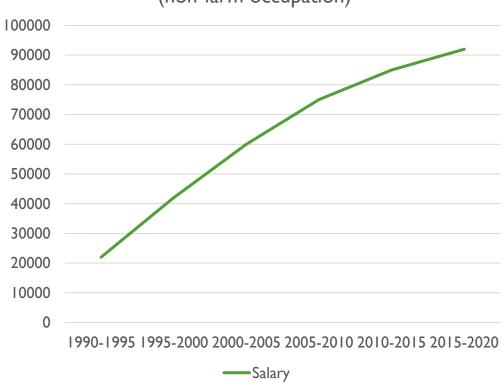


Farmers are often "Equity Rich and Cash Poor"

- Farmland values can make farmers appear wealthy on paper
- Profit does not equal cash flow
- Might have a negative cash flow more cash is going out than coming in
- Profit margins are often thin or negative
- Rates of return on assets and equity are low

FARMERS LIVE WITH VOLATILITY





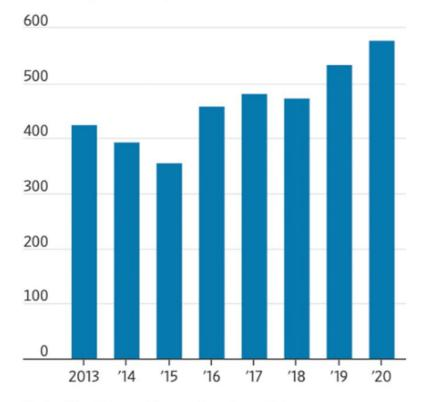
Net farm income and net cash farm income, 2000-20F \$ billion (2020) 160 120 Net cash farm income (NCFI) 2000-18 average NCFI Net farm income (NFI) 2000-18 average NFI 2000 01 02 03 04 05 06 07 08 09 10 11 12 13 14 15 16 17 18 19F 20F Notes: F = forecast. Values are adjusted for inflation using the chain-type GDP deflator, 2020=100. Source: USDA, Economic Research Service, Farm Income and Wealth Statistics.

Data as of February 5, 2020.

FARM BANKRUPTCIES

Wisconsin currently ranks HIGHEST in the nation for farm bankruptcies.

Farming Bankruptcies



Note: For 12 months ending June 30

Source: U.S. Courts



WHEREYOUR FOOD DOLLAR GOES


2019 Food dollar: Industry group (nominal)





THOUGHTS

- Impossible to judge the financial condition of a farm from appearances
- Some farmers don't have a strong understanding of their farm finances
- Farm families that work together all day, every day, may have never had a conversation about the farm's financial situation or how the future looks
- The stress can lead to a whole host of other issues like anger, depression, domestic violence, and suicide
- Being the third or fourth generation to operate a family farm can be a wonderful opportunity or a great burden – sometimes both



SO, WHY DO THEY DO IT?

STRENGTHS OF FARMERS

- Resilient
- Creative/Adaptable
- Passionate
- Hardworking
- Family oriented
- Dependable
- Spiritual
- Perseverance
- Motivated









FARM CULTURE

- Prideful and Stoic "Pull yourself up by the bootstraps."
- Identity "It's not just a job."
- Legacy of Farm Riding on Their Success

There's a heavy pressure--the weight of expectations from previous generations and a sense of failing the next generation.

U.S. Representative J.T. Wilcox WA speaking to farmers in 2018



WHY FARM?

(Farmer Videos)

https://youtu.be/hJDEB2sr3Xc



HOW THIS IMPACTS FARMER MENTAL HEALTH

FARMER MENTAL HEALTH

According to the American Farm Bureau Federation (2019), farmers/farm workers:

- 21% sought out care.
- 46% found it difficult to access help locally.
- 82% think mental health is important for them/their family.

According to the American Farm Bureau Federation (2020), farmers/farm workers:

- 66% thought their mental health was impacted by pandemic.
- 65% were nervous, anxious, or on edge during pandemic.

FACTORS IMPACTING FARMER'S USE OF MENTAL HEALTH SERVICES



Affordability

 Mental health services can be expensive (especially with certain insurance plans or no insurance)

Accessibility

Getting to services – time, transportation, etc.

Acceptability

Stigma – taboo nature of mental health

Availability

Lack of services

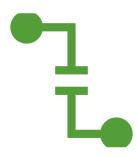
FROM THE FARMERS: BARRIERS *



I.Time & Timing



2. Self-Reliance



3. Disconnect




4. Stigma



5. Fear of Interventions



6. Access to Providers



7. Cost



8. Other Reasons



FROM THE FARMERS: COPING TECHNIQUES

Negative Coping Strategies:



Overwork



Self-Isolation



Positive Coping Strategies:



Support System



Social Activities




Self-Care



Time Off the Farm



FARMER SUICIDE



According to USA Today:

 Over 450 farmers died by suicide from 2014-2018 in 9 Midwest states

According to the National Farm Medicine Center:

• 14.3 suicides per 100,000 farmers/farm workers in Wisconsin from 2017-2018





WHAT CAN WE DO?

HOW TO ADDRESS BARRIERS









Affordability

Accessibility

Acceptability

Availability



WISCONSIN FARM CENTER





Farmer Wellness



Conflict, Legal, & Financial Mediation



Financial & Business Consultation



Veteran Farmer Assistance




Succession & Transition Planning



Herd-Based Diagnostics

FARMER WELLNESS PROGRAM

- 24/7 Wisconsin Farmer Wellness Helpline
 - I-888-901-2558
- Tele-Counseling (Phone or Video)
 - I-888-901-2558
- Counseling Vouchers
 - I-800-942-2474



All services are free and confidential

FARMER OR FARM COUPLE SUPPORT GROUPS

- Bring farmers/farm couples together to share ideas, provide encouragement and build community
- 8 p.m. | 4th Monday of every month
- Held online via Zoom (registration required)
- Led by trained peer leaders with assistance from a licensed mental health professional

ONLINE FARM CULTURE TRAINING



- "Supporting Farmers' Mental Health and Understanding Farm Culture and Farm Family Dynamics"
- Created in partnership with DHS / UW-GB

Available at

https://bit.ly/3jdKVdt



RURAL REALITIES PODCAST



Available at

https://farmcenter.wi.gov

Breaking the Stigma on Mental Health

Renee Sutkay Journey Mental Health

Discussing the "Undiscussabull"

Elaine Froese Farm Transition Specialist Your Brain on Stress

John Shutske UW-Division of Extension

Farm Financials: When to Reach out for Help

Paul Dietmann Compeer Financial Navigating Change When the World has Changed

Dianne Deaton Vielhuber author & pastor

Finding Fairness in Farm Transfer

Elaine Froese Farm Transition Specialist


Farm Children: They Experience Stress Too!

Monica McConkey Rural Mental Health Specialist Keep Farmers Doing What They Love

Amanda Harguth
AgrAbility of Wisconsin



RESILIENT FARMS NEWSLETTER



Resilient Farms and Families

A project of the University of Wisconsin-Madison Division of Extension and the Wisconsin Farm Center at the Wisconsin Department of Agriculture, Trade and Consumer Protection

Available at

https://farms.extension.wisc.edu/farmstress

- Partnership between Farm Center & UW-Extension
- Monthly e-newsletter
- Financial curriculum for farms
- Farmer focus groups
- Future survey to providers
- Future regional workshops





Jessica Beauchamp MSW, LCSW, SAS, CSOTS wifarmerwellness@gmail.com

Jayne Krull jayne.krull@wisconsin.gov

WISCONSIN DEPARTMENT OF AGRICULTURE, TRADE AND CONSUMER PROTECTION (DATCP)