# PAIN – The blessing and the curse

**Dr Nicoletta Frescos** 

Faculty of Pain Medicine, Australian New Zealand College of Anaesthetists,

Adjunct Senior Lecturer, La Trobe University

Clinical trials coordinator and Podiatrist, Austin Health

Podiatrist Northern Health



## CHRONIC WOUND-RELATED PAIN

Significant unmet clinical need, impact on all aspects of the life.

The pain associated with their chronic wound that has the most significant and detrimental impact and is the main area where they wish to see more intervention, invention and research

Blessing: "god's gift"

Serves an essential physiological function, warning against potential damage and danger.


Maladaptive alterations in central and peripheral nervous system components relating to the pain experience can lead to a pathological state of persistent pain.

Can be acute, chronic, nociceptive or neuropathic

Depending on aetiology - common to experience multiple types of pain, making ulcer pain challenging to diagnose and treat.

Up to 80% of individuals with lived experience of chronic wounds suffer from persistent pain **between** dressing changes

Up to 46% of patients reporting moderate to severe pain



# HOLISTIC MANAGEMENT OF WOUND-RELATED PAIN

AN OVERVIEW
OF THE EVIDENCE
AND
RECOMMENDATIONS
FOR CLINICAL
PRACTICE



#### Evidence included in the document:

- 38 systematic reviews
- 27 additional articles
- Total = 65 individual pieces of evidence

THEME/PROJECTS	No. of Articles
Pain Assessment	25
Physical Therapies	8
Patient Education	12
Psychological Therapies	2
Complementary and Alternative Approaches	18

Each chapter provides a summary of recommendations based on evidence





#### 2. Multidimensional Nature of pain

Categories and description of pain

- Acute pain: 4 x physiological stages
- Chronic pain: neuropathic wind up, sensitisation, neuroplasticity
- bio-psycho-social understanding of pain

Pain is a normal sign in the inflammatory phase of wound healing, so all wounds have the potential to be painful.

In combination with other intrinsic and extrinsic factors pain can be exacerbated.

The experience of wound-related pain is complex and needs to take into consideration the psycho-social factors contribute to the pain experience, particularly emotional (psychological) factors which can also act as modulating factors and can impact on QoL.

#### 3. Wound-related pain assessment

Explores the evidence related to pain assessment to establish what assessment tools are being used in research and clinical practice.

- Unidimensional: acute/chronic pain NRS, VAS, VRS, Faces
- Special Population: Abbey, PAINAD
- Multidimensional: QoL/Intensity
- Frameworks & Models: TSAS-T, WAP

Consider an individual's ability to respond to the assessment - active listening and attending to verbal and non-verbal cues.

Adapt assessment techniques to socially, culturally and linguistically diverse populations

"One size does not fit all"





# 4. Physical therapies for Wound-Related Pain Management

- Physical therapies/physical activities –VLU
- Procedural pain:
- Topical analgesics/Local Anaesthesia
- Dressings: non adherent; impregnated; antimicrobials
- Peri-wound moisture balance

#### Debridement mechanisms:

- Extra corporeal shock wave therapy
- LFUS
- Ultrasonic mist therapy
- The role of interventions to manage anticipatory and procedural pain as well as inflammation

#### **5.**Role of patient education

Examines evidence related to patient education

- including determinants of non-adherence,
- tailored treatment regimes,
- the role of social models of care,
  - The leg club
  - PUPP
- the importance of listening to individuals

# HOLISTIC MANAGEMENT OF WOUND-RELATED PAIN



#### **6.Role of Psychological approaches**

Evidence is sparse

there may be a role for social models of care and

motivation enhancement programs

Focused on individuals with leg ulcers

#### 7. Role of Complimentary and Alternative Therapies

Honey

**Chinese Traditional Medicine** 

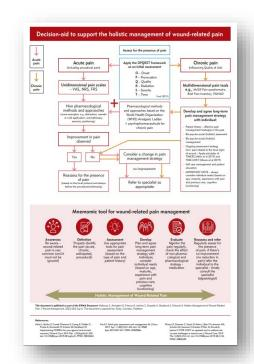
Aromatherapy

Plant therapies

Low level laser therapy

# **One-page Guidance**



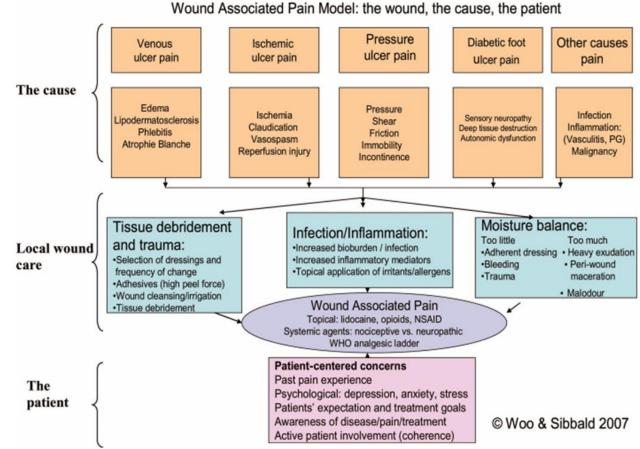




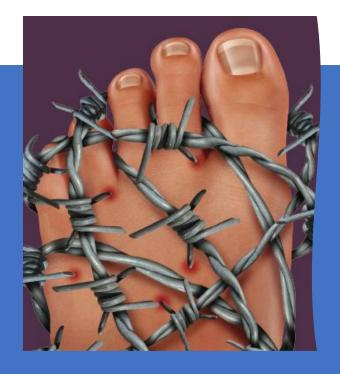
### Models and Frameworks

N D D Z

- "Heal not hurt"
- Toronto Symptom
   Assessment System for
   Wounds (TSAS-W)
- Wound Associated Pain model (WAP)
  - integrates principles of wound pain assessment and management into the principles of wound bed preparation



Advances in Skin & Wound Care21(4):175-188, April 2008



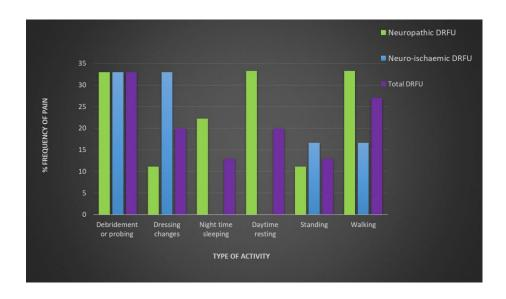
Myth of no pain.

Preconceived presumptions about a patients' pain based on assumptions related to wound aetiology.

Misconception that patients with DFU do not experience wound related pain.

Prevalence studies show 86% with peripheral neuropathy reported wound-related pain

"Do you have pain in your wound?" 33% Using a formal pain assessment tool 53%



The consequences of misdiagnosing or ignoring the pain associated with DFU is perilous.

Accurate diagnosis of the wound pain may be missed – due to the complexity of diabetes foot disease

Understanding that there are layers of pain in DFU is central to effective assessment and management

Need to discriminate neuropathic and nonneuropathic pain in patients with sensory neuropathy

Nociceptive /neuropathic /anticipatory /background /chronic /ischaemic /infection

#### ALWAYS ASSESS PAIN IN DIABETIC FOOT ULCERS!





# Barriers to wound pain assessment and management



### Habituated Behaviours

"Health professionals' behaviour is shaped by beliefs or contextual factors such as the characteristics of a condition or illness, external policy and organisational support, and lack of knowledge" (Smith et al 2018)



# Systems related factors

**Variations in assessment** practices were attributed to workplace behaviours such as <u>workload requirements, time pressure</u> and resources.

Lack of clearly defined standards and pain management protocols, for how and when wound-related pain is assessed, and regular assessments for persistent wound related pain are not consistently performed

Limited access to pain specialists

".....You've got so many people to see and asking them the quick basic question sometimes you think "oh that will do for now I don't have time to do a 2-page pain assessment"

#### Delayed referrals to GP,

the lack of resources to refer to other services or lack of referral pathways to specialist clinics

Health policy and economics preventing access to analgesia

"it's not always easy referring them in, ....being an allied health practitioner is the challenge or barrier that I find ....It's a lot easier if the referral comes from medical."

The scope of practice for most healthcare professionals working with chronic wounds, is limited by legislation and access to pain-relieving treatments or medications, which often must be prescribed by a medical practitioner



### Attitudes and Beliefs

Attitudes and beliefs are key determinants of wound pain assessment and management

Value judgements by healthcare practitioners influence whether pain assessment and management are implemented

Healthcare practitioners have preconceived ideas about the pain patients experience

"They pop in and they've got pain coming from everywhere and you are just not sure whether it is real or not it is hard to take seriously"

<u>practitioners' interpretations</u> of pain and the <u>patients' own reporting</u> are based on personal and individual judgements

"They're neuropathic, they're diabetic, there is nothing we can do about it. Control your sugars, take a few Panadol, off you go"

These assumptions, estimates and value judgments are based on the appearance and size of the wound, a wound's aetiology and the patient's behaviour



## Avoidance Behaviours

Healthcare practitioners' avoidance behaviours
or the ignoring of patients' pain impacts
patients' perceptions that wound pain is
something they have to suffer or manage
themselves.

"Brushed aside"

Avoidance behaviours result in poor practices, as these are also used as coping mechanisms for practitioners' inability to manage pain.

Some healthcare practitioners use social defences, such <u>as emotional</u> <u>distancing and denial, to protect</u> <u>themselves from feeling overwhelmed</u> <u>by inflicting pain on their patients</u>

<u>coping strategy</u> to protect oneself, might produce an artificial or inappropriate relationship between healthcare practitioners and their patients, hindering healthcare.

Denial is used to compensate for lack of knowledge of wound pain management and as a means of not acknowledging the existence of patients' wound pain

"if pain is really complex,.so they're probably are a bit like I'm not going to ask. It's a don't ask, don't tell policy."



# Education and Knowledge

Many do not feel confident managing pain, in particular, implementing pharmacological interventions, due to what they believe to be inadequate training.

"..we don't learn much about pain. We might in Physiology 101 or whatever. I don't remember it"

Although the assessment of pain is one element of the problem, the root problem is frustration with not knowing what to do with assessment results.

Lacking knowledge about the characteristics of chronic pain and the confidence to determine the cause of pain, including distinguishing between physical and emotional pain, and the appropriate use of pain medications, particularly in older populations

I think it's why our pressure assessment tool works well, You have those initial sort of questions at the beginning of the assessment and then in leads onto much more comprehensive assessment where it is warranted followed by the management

Limited scope of practice



"I can't do anything about it so why bother"

- Barriers to effective pain assessment and management may be influenced by attitudes, beliefs, culture, sensitivity knowledge and understanding
- Pain is not always assessed and managed effectively and referral to pain services is often slow / lacking
- Lack of formal education on pain theory and practice
- HCPs and Patients lack of knowledge on pain analgesia

### References

Dubský, M., Fejfarova, V., Bem, R., & Jude, E. B. (2022). Pain Management in Older Adults with Chronic Wounds. *Drugs & Aging*, 39(8), 61 -629.

Frescos, N., & McGuiness W. "Healthcare practitioners' views on the assessment and management of pain in chronic lower limb wounds" *Journal of Wound Management*, 2021 3(22), 7-12

Heinen, M. M., Persoon, A., van de Kerkhof, P., Otero, M., & van Achterberg, T. (2007). Ulcer-related problems and health care needs in patients with venous leg ulceration: A descriptive, cross-sectional study. *International Journal of Nursing Studies*, 44(8), 1296 -1303.

Leren, L., Johansen, E., Eide, H., Falk, R. S., Juvet, L. K., & Ljoså, T. M. (2020). Pain in persons with chronic venous leg ulcers: A systematic review and meta-analysis. *International Wound Journal*, 17(2), 466-484.

Leren, L., Johansen, E. A., Eide, H., Sørum Falk, R., & Ljoså, T. M. (2021). Prevalence and factors associated with ulcer-related pain in persons with chronic leg ulcers—an explorative study. *Journal of Clinical Nursing*, 30(17-18), 2732 -2741.

Newbern, S. Identifying Pain and Effects on Quality of Life from Chronic Wounds Secondary to Lower-Extremity Vascular Disease: An Integrative Review. *Adv Skin Wound Care* **31**, 102–108 (2018).

Nicoletta Frescos. (2019). Assessment of Persistent Pain in Chronic Lower Limb Wounds. PhD Dissertation La Trobe University

Price, P. E., Fagervik-Morton, H., Mudge, E. J., Beele, H., Ruiz, J. C., Nystrøm, Harding, K. G. (2008). Dressing-related pain in patients with chronic wounds: an international patient perspective. *International Wound Journal*, *5*(2), 159-171.

Probst, S., Gschwind, G., Murphy, L., Sezgin, D., Carr, P., McIntosh, C., & Gethin, G. (2023). Patients 'acceptance' of chronic wound-associated pain - A qualitative descriptive study. *Journal of Tissue Viability*, 32(4), 455 -459.

Sabah, L., Burian, E. A., Kirketerp-Møller, K., Thomsen, S. F., & Moltke, F. B. (2024). Prevalence and characteristics of pain in patients with lower-extremity ulcers-A cross-sectional study. *Wound Repair and Regeneration*, Wound repair and regeneration, 2024.