$IMAGINE \wedge H_2O/ASIA$ 

## **TECHNICAL DOCUMENTS**





## **EnvironSens**











## fluid health

## **Automated Sampling**

- Time and Flow based Grab and **Composite Sampling**
- Programmable flow-rates 0.1 ml/min -1,000 ml/min
- FluidHealth App for safe, touch-free and remote operation
- Samples stored at 4°C
- Portable and easy to install in manhole chambers, STPs, Water Tanks, etc.
- Battery Operated and easy to sanitize
- Customized sample storage capacity
- Customized sample containers based on sample type

- (SSOs)
- Sampler

## **Remote Level Monitoring**

 Real-time water level monitoring system for installation inside sewer manhole chambers and STP outlets

Remote monitoring capability

Auto-clean option available

 Dashboards for real-time tracking, alerts and preventive action

 Customized early-warning system for pipeline blockages and flooding

Prevent Sanitary Sewer Overflows

Optional integration with FluidHealth



## 🎄 fluid health

- etc.
- TDS, etc.
- portals

info@fluidrobotics.com | +91 7720035843

## Wastewater Quality and Pathogen **Detection**

• Real-time BOD, COD, TSS, pH monitoring system for installation inside sewer manhole chambers, STPs, tanks,

 Automated sampling and lab testing for effluent quality parameters such as pH, TSS, BOD, COD, Total Nitrogen, Total Phosphorus, Fecal Coliform, etc.

 Optional laboratory testing of certain heavy metals, oil and grease, pathogens,

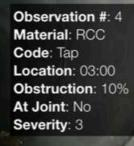
 Dashboards for real-time tracking, alerts and data transfer to government

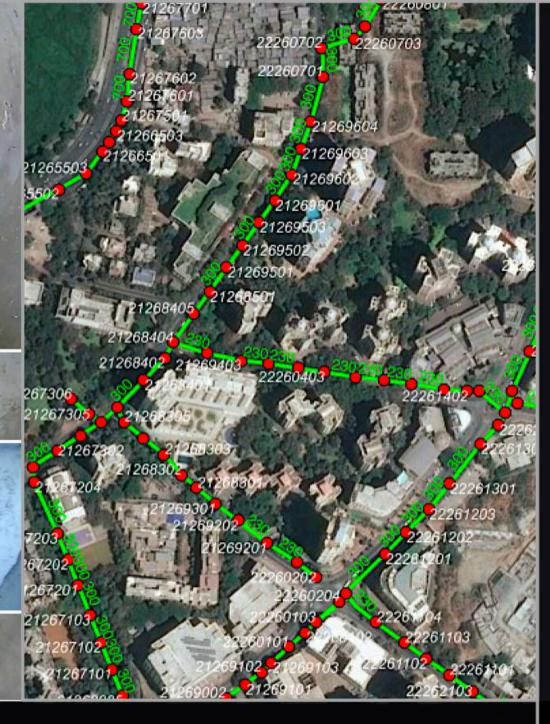
System integration optional

 Customized pathogen detection programs including SARS-CoV-2 RNA in wastewater for cities, communities, commercial establishments, etc.











- and WRC
- secure access
- and water pipelines
- more than 2x

info@fluidrobotics.com | +91 7720035843

## **AI Based Pipeline Fault Detection and Pipeline Mapping**

 Artificial Intelligence based Softwareas-a-Service product for automated fault detection from pipeline CCTV video

 Compatible with international sewer inspection standards such as PACP

Cloud-based data management for

Optional defect data integration with GIS

Optional Asset Management for sewer

Pipeline digitization for smart cities

Increase daily inspection productivity by

Reduce inspection costs by 50%

# **SENTRY**<sup>™</sup>

## Real-time microbial performance monitoring in wastewater treatment systems.

Monitor microbial bio-activity, optimize performance and provide early warning of system imbalance.



**Reduced risk** of process failure by preventing toxic events and system imbalance.



**Detailed monitoring** to identify patterns in system performance (daily, weekly, monthly)



**Increased efficiency** by mazimising reactor performance.



**Clearly monitor real-time performance** of resident microbiology from any device.

**SENTRY**<sup>M</sup>



**Receive early warning alarms** for system imbalance and toxic events.

Accurately diagnose poorly performing systems and match to operational events.



Version: SENTRY-2.0



## SENTRY<sup>™</sup>

## **Probe Installation**

The SENTRY probes are designed to installed in various anaerobic and aerobic locations through the wastewater treatment process. including:

- Influent load/fluctuation monitoring
- Toxic shock monitoring and identification
- Conditioning tank optimization for biological phosphorous removal
- Nutrient bioreactor monitoring
- Monitoring of anaerobic digestion performance
- Effluent compliance monitoring

SENTRY probes can be installed easily with existing recirculation lines of a tank.

The probes install into a PVC in-line tee fitting with an 1.5" NPT thread. A suitable tee fitting will be suppied to fit each on-site application.

Recommended tee size : Sch 40/80 PVC 2" or larger

SENTRY probes can also be easily added to numerous open bio-reactor locations using drop-in installation options.



Figure 2.3 Protected drop-in mount



Figure 2.0 installed in 2" tee



Figure 2.1 Electrodes installed parallel to flow path.



Figure 2.2 Open bio-reactor install



Figure 2.4 Drop-in mount option









#### **Technology Description**

SENTRY is a world-first, real-time sensor solution that provides direct monitoring of microbial activity of the microbes involved in the wastewater treatment process.

SENTRY leverages bio-electrochemical sensor technology to relay bio-activity (metabolic activity) of the microbiology to the wastewater system operator. This data allows operators to continually monitor the microbial stability (health) of their wastewater treatment process. Furthermore, this data can be leveraged with other water quality and operational data to improve/optimize system performance.

Bio-electrochemical systems (BES) are a novel technology that rely on bacteria that use insoluble metal deposits as electron sinks during the anaerobic consumption of organic substrates. By substituting an electrode for the metal deposits, electrical current can be recorded as it passes through an external resistor. The generated bioelectric current is the product of microbial metabolic activity of exoelectrogenic bacteria involved in the wastewater treatment process. The obtained biological data is instrumental in understanding the impact of water quality (pH, nutrient content) and operational parameters (temperature, flow rate, organic load) on the biological process's efficiency, and resulting system performance.

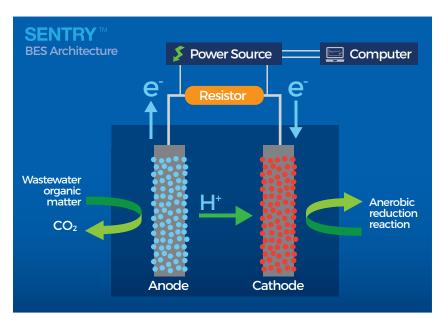


Figure 1.0 - BES Architecture Diagram

SENTRY includes an online dashboard for remote visualization and storage of real-time microbial performance data. SENTRY is a tool for system operators to help stabilize/optimize system performance and avoid costly system failures by providing early warning of biological instability.



The sensors are installed and connected through a 1.5" NPT fitting into a pipe with at least 2" in diameter. Typical installation

for a single probe is in the recirculation line of the anaerobic tank, but if sequential tanks are present for hydrolysis, acidogenesis etc. – a probe installation in each tank is recommended.

NOTE: Each SENTRY system can accommodate up to 4 probes.

Data produced from the sensor can be used to:

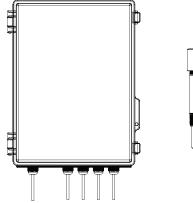
1. Predict process upset via instability in microbial metabolism

 Correlate fluctuating bio-electrode output to system input / process / operational events
 Aggregate data to determine daily, weekly, and monthly performance patterns

weekly, and monthly performance patterns



## **General Specifications**



ACPOWERIN

Dimensions Enclosure Inputs Probe	15.9" x 12" x 5.2" NEMA 4X/IP67 wall mounted IWT SENTRY probes (up to 4) In-line 1.5" NPT via IWT 2" Sch 80 Tee fitting.
Certification	UL/CSA 61010 certified
Power Supply Communications	100-240 VAC 50/60Hz, 24vDC operating. WiFi. Optional cell modem
Interface	Onboard operational status indicators. Touch panel on controller with display for current reading and operational status
Data Management	Cloud storage provided - Online real-time dashboard with graphs provided - Data available for download for further analysis



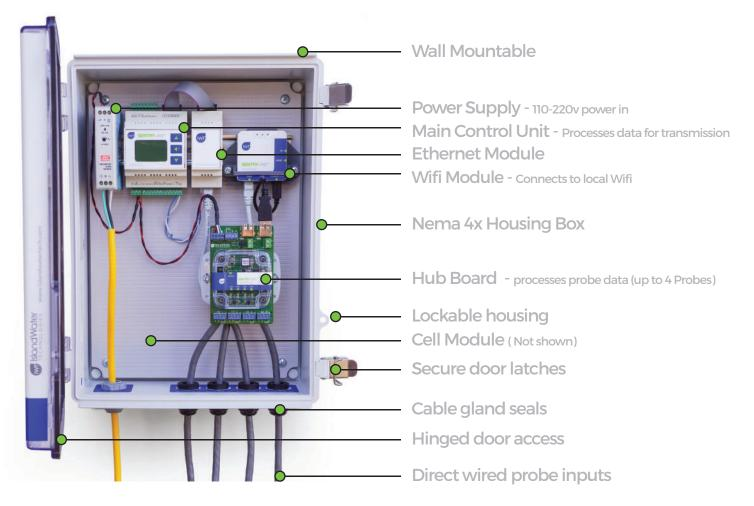


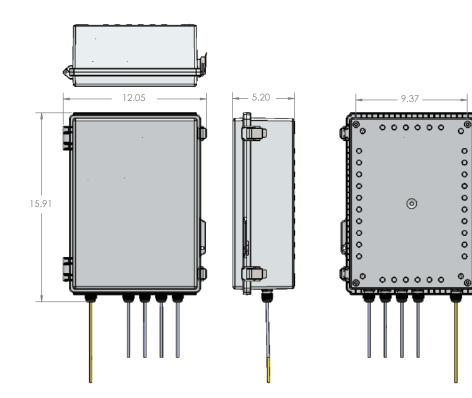






#### **Housing Features**





#### **Housing Dimensions**

Overall sizes, not including mounting brackets.

Dimensions in inches

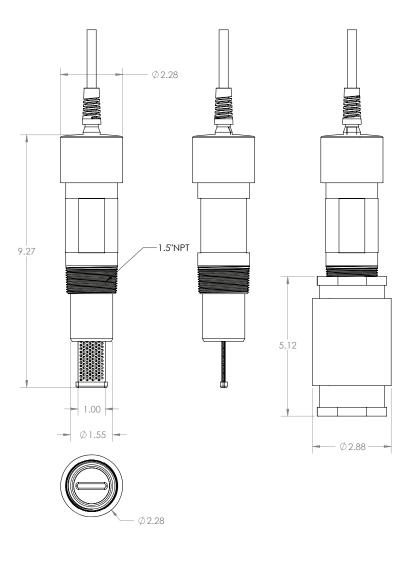
13.31



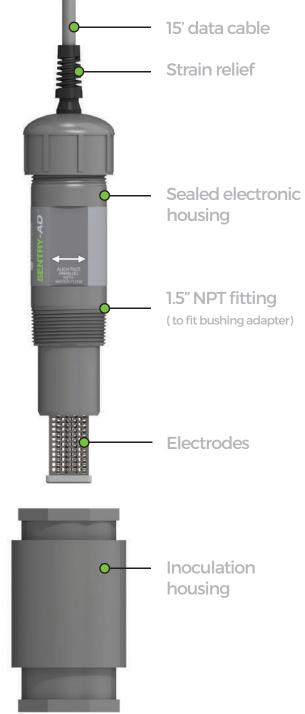


## **Probe Features**

## **Bio-Electric Sensor Probe 1.0**



DimensionsAs above (Dims in INCHES)CableStandard 50', other lengths availableInstallStandard 1.5" NPT PVC fitting, other<br/>options available







## **Online Dashboard**

The online dashboard allows users access to visualize microbial-electrode metabolic activity in real time. Data is presented with user options to view on hourly, daily, weekly, monthly or customized intervals. Customizable alerts can be setup for real-time operator notifications.

Data can be selected and downloaded in CSV format for off-line data analysis. Multiple installed electrodes can be visualized with the same login and dashboard allowing for a single location to visualize a network of installed probes or systems.





## Microbial Performance Monitoring

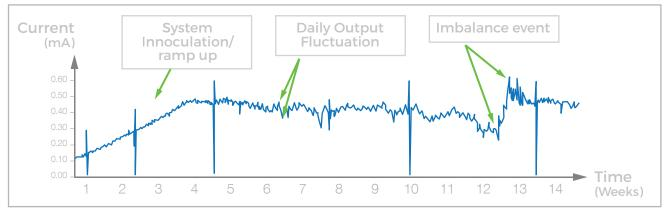


Figure 3.0 - Sensor data, as displayed on the dashboard, from a sensor installed as a commercial demonstration



# Integrated Intelligent Bio-Sensor (I2BioS)



## **12BioS**

On-line and Real time Water Toxicity and Quality Monitoring Sensor System

#### Real time 24/7 detection of heavy metals and cyanide along with pH and ORP

State-of-the art patented MES (Microbial Electrochemical Sensor) technology

Stand-alone fully automatic sensor system

Economical alternative of pH based penstock system

Artificial Intelligence (AI) enabled

Real-time and online surveillance

Provides end-to-end solution

Low maintenance



Intelligent Sensor System based on state-ofthe-art MES Technology for Real-Time Water Toxicity and Quality Monitoring

# **EnvironSens**



## Integrated Intelligent Bio-Sensor (I2BioS)

Smart Sensor System for On-Line Water Toxicity and Quality Monitoring

#### Features

- Fully automatic standalone sensor system for online measurement of water toxicity and quality monitoring
- 24/7 online biomonitoring system for detecting the presence of heavy metals, cyanide and acidic toxicity
- In-house autosampler for collecting and storing toxic sample
- Real-time data analysis, on-line surveillance and remote operation through AI enabled IoT platform

Voltage or current

#### Benefits

- Prevents accidental or illegal discharge of heavy metals into sewer network and water bodies
- Provide timely detection to prevent high concentrations of heavy metals in trade effluents/wastewater from entering wastewater treatment plants (WWTPs)
- Provides inexpensive replacement of current penstock systems
- Assures reliable 24/7 operation, provides grabbed toxic sample as a proof of discharge limit violation, alerts authority for immediate action and saves manpower time
- Fully enclosed and safe for onsite operation

#### Applications

- I2BioS can be deployed at the last discharge point of any factory/industry, sewage network, water resources (river, reservoirs and lakes, etc.), pumping stations, Wastewater treatment plants, etc.
- Holistic solution for measuring real-time heavy metal toxicity together with pH and ORP.
- Can be integrated with a central information system and also be customized to measuring other water quality parameters such as COD, BOD, TSS, EC, TOC, DO, nitrate, ammonia, etc.

		_				
Heavy Metal Detection Range	1ppm-500 ppm					
Heavy Metals Detected	Cu, Zn, Ni, Cd, Cr, Pb, Hg, As, Ag, CN, etc.			Real-time data transmis	ssion	
Sensor's Response Time	< 20 mins		-	by NB-loT/3G/4G		
Data Update Frequency	1 min					
Sample Temperature Range	4-60 C			I2BioS		Real-time data analysis, on
pH Detection Range	1-14	<ul> <li>Standalone I2BioS time water toxicity monitor</li> </ul>	y and quality			surveillance and pre-warni through AI enabled IoT dashboard
Power Consumption	< 350 W			, in the second		
Dimensions HWD enclosures:	1000 x 500 X 500 mm			Toxic sample collection	4	
Weight	~ 55 Kg			Collected toxic samp	le by	_
Operator Interface	Al enabled IoT platform and dashboard	_		in-house autosampl I2BioS		
Sampling Facility of in- house Auto-sampler	8 Samples	_				
Required Maintenance Frequency	15 Days	Contact:				65-8432-6713 ailesh@environsens.c

#### **Product Specifications**

**Output Signal** 

# **SENTRY**<sup>TM</sup>

Real-time microbial performance monitoring in anaerobic wastewater treatment systems.

For more information please contact:



web: email: phone: www.islandwatertech.com info@islandwatertech.com (+) 902-894-1366

# SpaceAge LABS

Revolutionizing Operations and Maintenance of remote & distributed assets in water / wastewater networks

> Company Deck Aug 2021

**PROPRIETARY & CONFIDENTIAL** 



# Urgent need of digitalization in urban water & landscaping:

- Lots of Distributed Assets, insufficient real-time data
- Increasing Demand, stress on current systems
- Silo-ed Solutions, need for Unified Data Platform

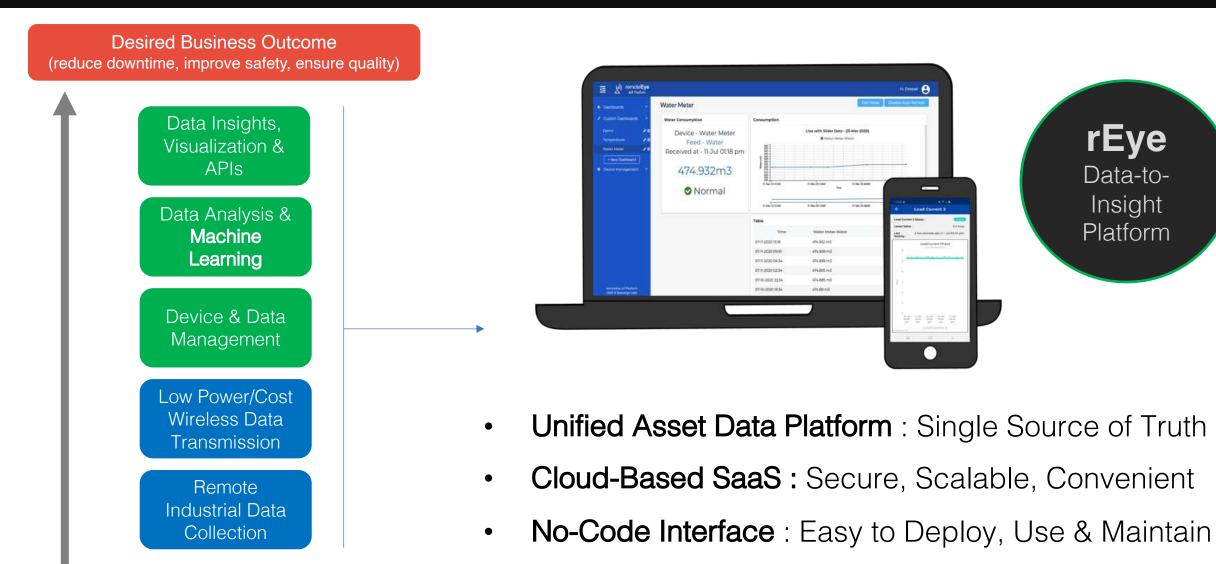


**Image (on the right):** Sewer networks in cities are under tremendous stress and can lead to sewage overflowing into streets. Real time sewer data and prediction of such overflows could be a gamechanger.





All your Remote or Distributed Assets (water meters, sewers, pipes, pumps, skids, mobile equipment)



© SpaceAge Labs Pte Ltd. I All Rights Reserved I 2021

## remoteEye

Full stack solution to connect any asset to IoT over low power wireless networks



Monitoring & Control of remote M&E assets

## SewerEye

Low Power IoT Devices + AI/ML Software for holistic predictive maintenance of wastewater networks

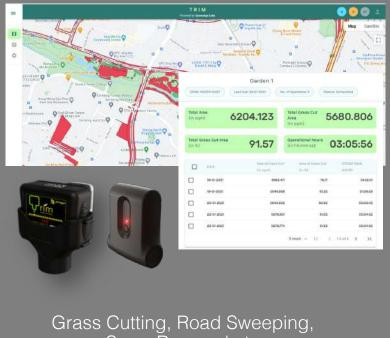




Sewers, Drains, Grease Traps, Tankers, Pumps

## Landscape IoT \*

(High Precision GNSS Trackers & Geospatial Analytics Software to monitor & quantify outdoor work)



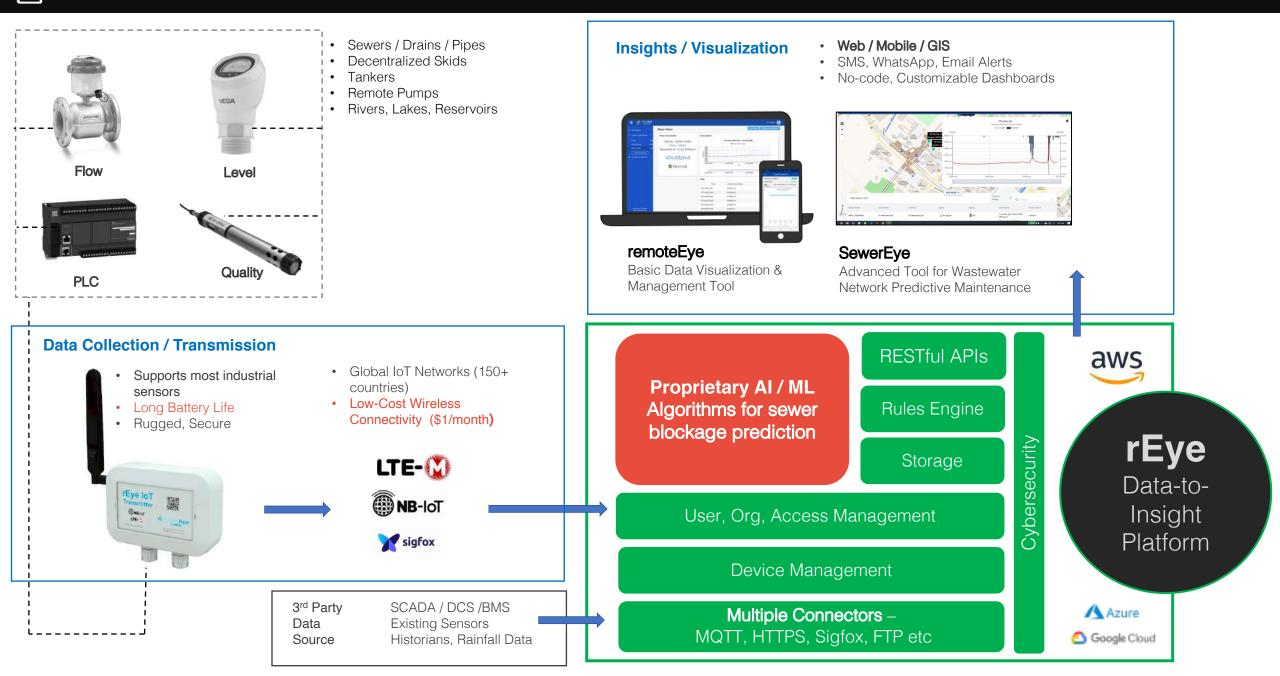
Snow Removal etc

\* Working Title. Currently under process of being given a brand name.

## How it works

(•))

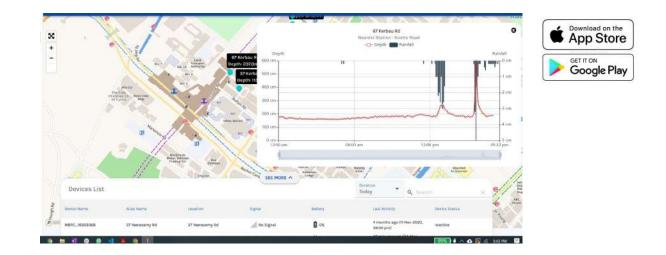
## Water / Wastewater Solutions







- **Proprietary Wireless IoT Device** to measure level, flow, quality in sewer network in real-time
- Long Battery Life
- Supports cutting edge wireless networks such as LTE-M, NB-IoT
- Rugged, Industry Grade hardware to survive harsh sewer conditions



- Cloud based machine learning software to monitor sewer conditions in real time and predict blockage / overflow scenarios
- Prediction model based on real time sensor data, sewer meta data and historical data
- Can be integrated with existing SCADA or other software
- Available on Web / Mobile



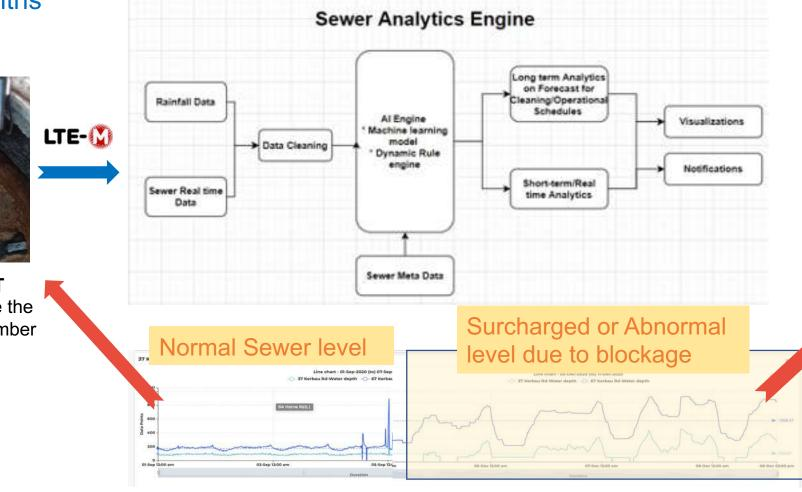
## **Detected 7 Blockage events** in the last 6 months



SewerEye IoT Device inside the Manhole Chamber



- Long Battery Life
- Wireless
- Rugged



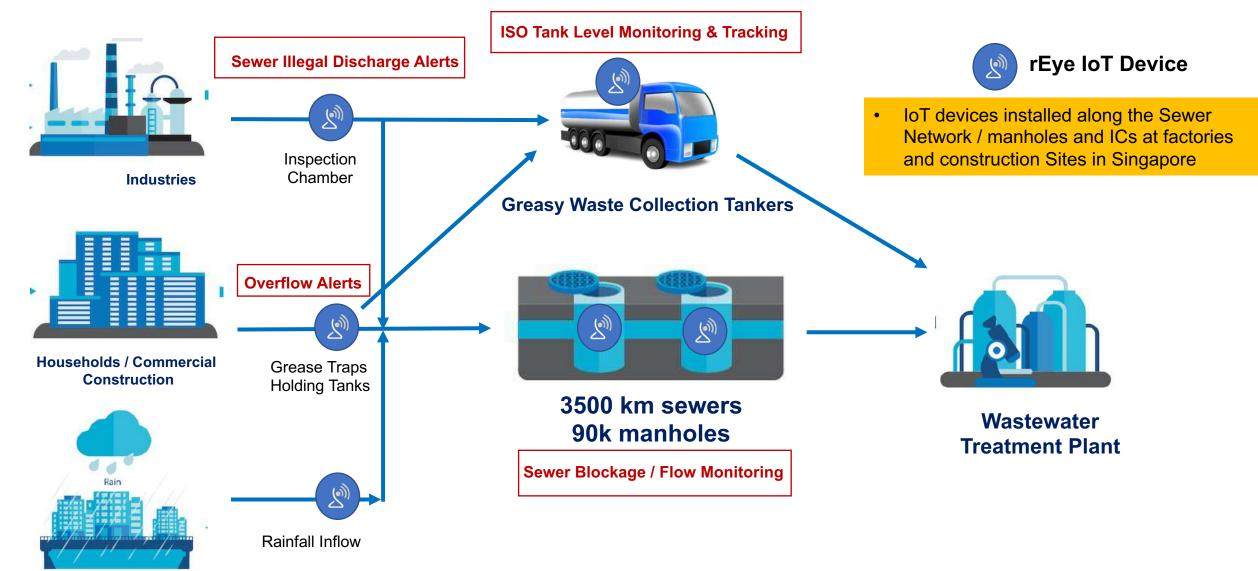
Sewer Level Trend at 67 Kerbau Rd showing the increase of base flow level over time







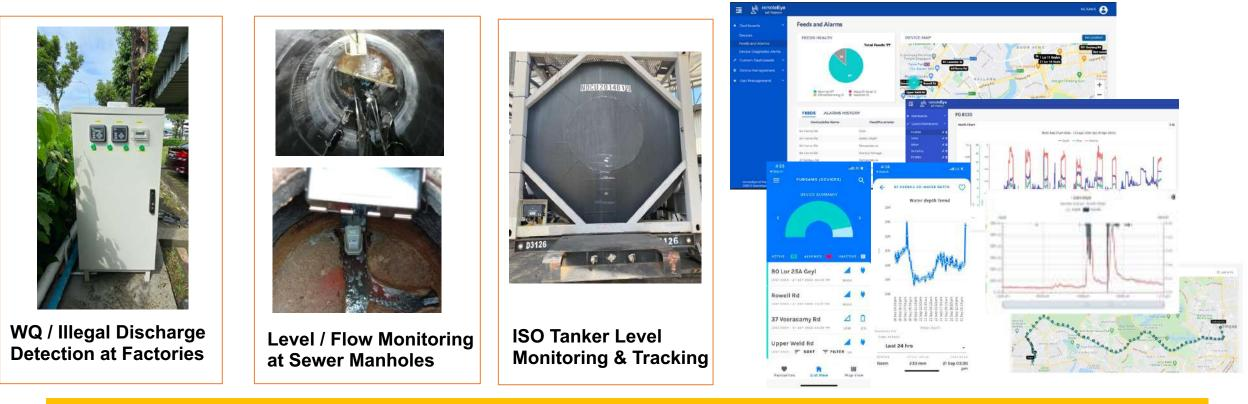
## One unified platform for managing the wastewater collection network



Stormwater management



## **Device to Insights: AI/ML based Smart Integrated Sewer network management**



- 265 unique rEye Sensor Nodes installed along the Sewer Network / manholes and ICs at factories and construction Sites in Singapore
- 7 Sewer Blockage Events predicted
- >25 Illegal discharge events detected
- Substantial \$\$\$ savings through prevention of pollution and sewer overflow events
- Predictive or condition based Maintenance instead of scheduled or break down maintenance



(•))




Water meter / flow monitoring

Water leak detection



Pump condition monitoring



Sewer / Drain level, flow, quality monitoring



Water Quality monitoring



# ISO Tanker tracking / monitoring



Water Skid Process monitoring / control