Managing diabetes in pregnancy

MARINA MICKLESON

- NURSE PRACTITIONER
- MIDWIFE
- CREDENTIALED
 DIABETES
 EDUCATOR
- KEMH AND PRIVATE PRACTICE

Overview

Types of diabetes

Importance of pre-conception counselling in women with pre-existing diabetes

Risks of poorly controlled diabetes in pregnancy to the mother and fetus

Managing diabetes in each trimester of pregnancy

Other considerations

KEMH Telehealth Service

TYPES OF DIA BETES

- Type 1
 - B-cell destruction
 - Usually autoimmune
- LADA (Latent Autoimmune Diabetes of Adult)

• Type 2

- Insulin resistance and insulin secretory defect
- MODY
- Monogenic diabetes-caused by a single gene mutation affecting 1-2%-MODY

Gestational diabetes

- Usually appears during pregnancy, 2-3rd trimester
- Within 5-10years, 30-40% will develop T2DM
- Pre-diabetes (IFG and IGT)

- Defects of Beta cell function due to genetic mutations
 - various types MODY (14 diff MODY mutations)
 - monogenic, single gene defects
 - dominant inheritance, affects several generations.
- Genetic defects in Insulin action.
- Diseases of the Exocrine Pancreas
 - CF
 - Pancreatitis.
- Endocrinopathies
 - Drug or chemical induced

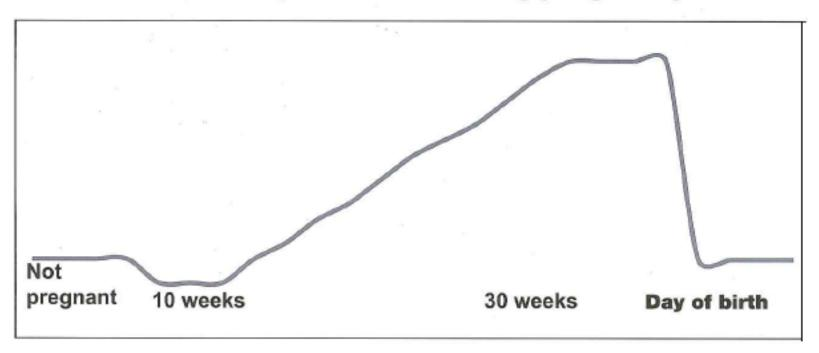
Preconception care

- Ideally offered to all women with pre-existing diabetes of reproductive age
- Reduces the risks of major congenital anomalies and perinatal morbidity
- This care aims to:
- ➢Optimise glycaemic control
- >Assess and manage diabetes complications
- ➢ Review of potentially teratogenic medications
- ➤Commencement of folic acid

Effects of pregnancy on diabetes

- Increased insulin resistance and altered carbohydrate metabolism
- Increased insulin requirements
- Accelerated vascular damage
- Ketoacidosis can be precipitated by:
- ≻Hyperemesis
- ≻Infection
- ➤Corticosteroids
- ➤Tocolytics

Insulin requirements during pregnancy



Effects of diabetes on pregnancy

Maternal Risks:

- Miscarriage
- Hypertensive disorders
- Infection
- polyhydramnios

Women with pre-existing diabetes:

- Worsening retinopathy, nethropathy
- Increasing insulin requirements
- Hypoglycaemia
- ketoacidosis

Chronic complications of Diabetes I) Hypertension

- 1 in 10 diabetic pregnancies
- Those with underlying renal or retinal vascular disease are at higher risk
 - 40% will have chronic hypertension
- Patients with chronic hypertension and diabetes are at increased risk of:
 - IUGR
 - Superimposed PET
 - Abruptio placentae
 - Maternal stroke

2) Renal dysfunction

- Patients with underlying nephropathy can expect deterioration of renal function during pregnancy
- Renal blood flow and glomerular filtration rate increase 30-50% during pregnancy
 - Results in the degree of proteinuria increasing
- Pregnancy does not alter the course of diabetic renal disease, nor does it increase the progression to end stage renal disease
 - This is related to the duration of diabetes and degree of glycaemic control
- Perinatal complications are higher in patients with diabetic nephropathy, eg:
 - Preterm birth
 - IUGR
 - PET

3) Diabetic Retinopathy

- Leading cause of blindness in women aged 24-64
- Risk factors for progression during pregnancy
 - Pre-existing retinopathy
 - Poor glucose control preconception
 - Longer diabetes duration
 - Rapid improvement in BGL control during first trimester
 - Previous or current PIH
- Ideally- detailed eye exam preconception.
 - permits appropriate mx before optimisation of BGL control
 - hence reduce risk of progression
- Retinal assessment, ideally (UK guidelines)
 - First AN appointment, if not performed in the previous 12 months
 - At 28 weeks if first assessment is normal
 - Additionally at 16-20 weeks if any retinopathy is present

Miscarriage



- Strong link between quality of glycaemic control prior to conception and miscarriage rate
 - Poor control = increased risk of miscarriage
 - Patients with long-standing (>10 y) and poorly controlled (HbA1c > 11%) diabetes have been shown to have a miscarriage rate of up to 44%
- Conversely, a normalisation of miscarriage rate with excellent glycaemic control

Effects of diabetes on Pregnancy

Fetal risks

- ➤Congenital anomalies
- ≻Fetal macrosomia
- ≻Shoulder dystocia
- ≻Late still birth
- ➢Premature delivery

Neonatal risks

Neonatal hypoglycaemia
Polycythemia
Jaundice
RDS
Childhood risks
Obesity
Type 2 diabetes

Fetal A nomalies

- In the general population, major birth defects occur in 1-2% of births
 - Rises 4-8 fold in women with overt diabetes and suboptimal glycaemic control prior to conception
- All structural anomalies are more common
 - Two-thirds of anomalies involve the cardiovascular and central nervous systems
 - Neural tube defects occur 13-20 times more frequently in diabetic pregnancy
- No increase in birth defects occurs among the offspring of:
 - Fathers who are diabetic; or
 - Women who develop gestational diabetes after the first trimester
 - Meticulous glycemic control periconceptionally – only way to reduce the risk (HbA1C < 6.5% = risk of anomalies in a normal pregnancy population

Ist trimester of pregnancy

- Check if on folic acid
- Review and change meds
- Tight glycaemic control
- Dating/viability scan
- Discuss first trimeter screening and options
- Opthalmology screen
- Assess renal function
- Always do 13 week scan even if has low risk NIPT

2nd trimester

- Consider 16/40 anatomy for HbA1c above 10%
- Optimise diabetes control
- 20/40 GTT for high risk women
- Switch from megafol to pregnancy multi's
- Repeat HbA1c
- Consider commencing aspirin and calcium if prev PET or high risk of PET

3rd trimester

- Serial growth and well being scans
- Repeat ophthalmology screening
- Review renal function
- Repeat hbA1c, continue optimizing control
- Watch for decreasing insulin requirements
- CTG's as indicated
- Antenatal expressing from 36/40 if no contraindications
- Planning timing and MOD
- Delivery by 41+3 for GDM diet with normally grown fetus

Gestational Diabetes

Risk factors:

≻Ethnicity

Advanced maternal age

≻Obesity

➤Family history of diabetes

►PCOS

➢ Previous poor obstetric history

Postpartum management

- Baby needs feeding within 1 hour of birth
- Monitoring of PGL's pre 2nd and 4th feed
- Type 1's insulin requirements
- Stop type 2's and GDM's insulin
- Metformin can be recommenced
- Review pre pregnancy medication with possibility of recommencing
- Offer contraception
- Follow up GTT for GDM's
- Discuss/offer preconception review 3 months prior to ceasing contraception

Antenatal corticosteroids and the Diabetic Patient

- Bsl's increase
- Will require insulin dose adjustment for up to 4 days
- Watch for DKA
- Test for blood ketones not urine

Bariatric surgery considerations

- Rates of bariatric surgery have risen 800% worldwide
- Women account for 80%
- 56% of child bearing age
- Ideally weight 12 to 18 months
- Offer contraception
- Most women will not be at their goal weight by conception
- Monitor for nutritional deficiencies in pregnancy

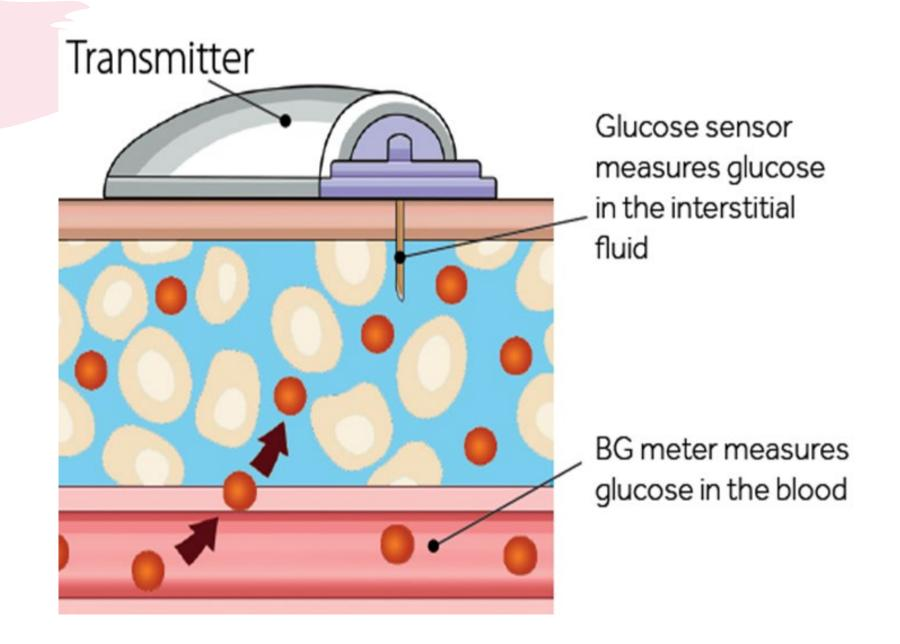
- Monitor fetal growth closely in women who have had bypass surgery
- GTT's not well tolerated
- High risk or early or late dumping following glucose load
- Other options to GTT:
- ➤Fasting plasma glucose after 12/40
- ≻CGM for 7 days
- >Bsl testing for 1 week from 24 28/40

CGM





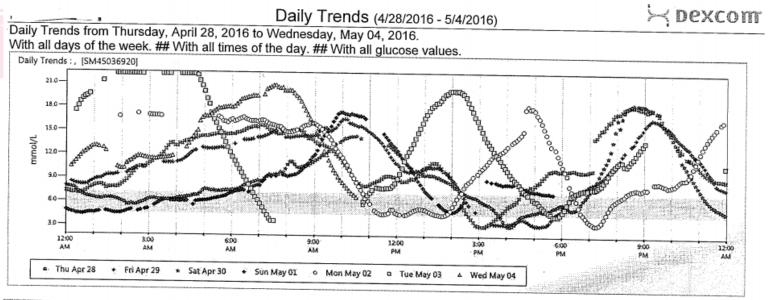
- Translation of data into management decisions.
- Patterns, ranges, summaries of statistics, possible considerations
- Best interpreted with diary information, including insulin administered, meals exercise & hypo symptoms.
- Some allow real time use and other retrospective data analysis. Alarms and Alerts
- Active Monitoring when patients cannot
- Hypoglycaemia...unawareness , nocturnal, reduced occurrence.
- Tighter control and fine tuning...where your glucose is, where its going and how fast its getting there.
- What you put in...you get out.







Freestyl e Libre



CGM

KEMH Diabetes Telehealth Service

- Established for 13 years now
- Available to country WA, Christmas and Cocos Islands
- GDM education done through Diabetes WA
- Women do not have to be delivering at KEMH
- Aim is for majority of care in country town with apps coinciding with scans at KEMH
- VC's with multi disc team during diabetes ANC

