# Antenatal screening for syphilis and related care

EMMA GRIFFITHS

SYPHILIS ENHANCED RESPONSE PROGRAM GP

KIMBERLEY ABORIGINAL MEDICAL SERVICES

### Session outline

Overview of the syphilis outbreak

Syphilis testing

Syphilis staging

Syphilis treatment and follow-up

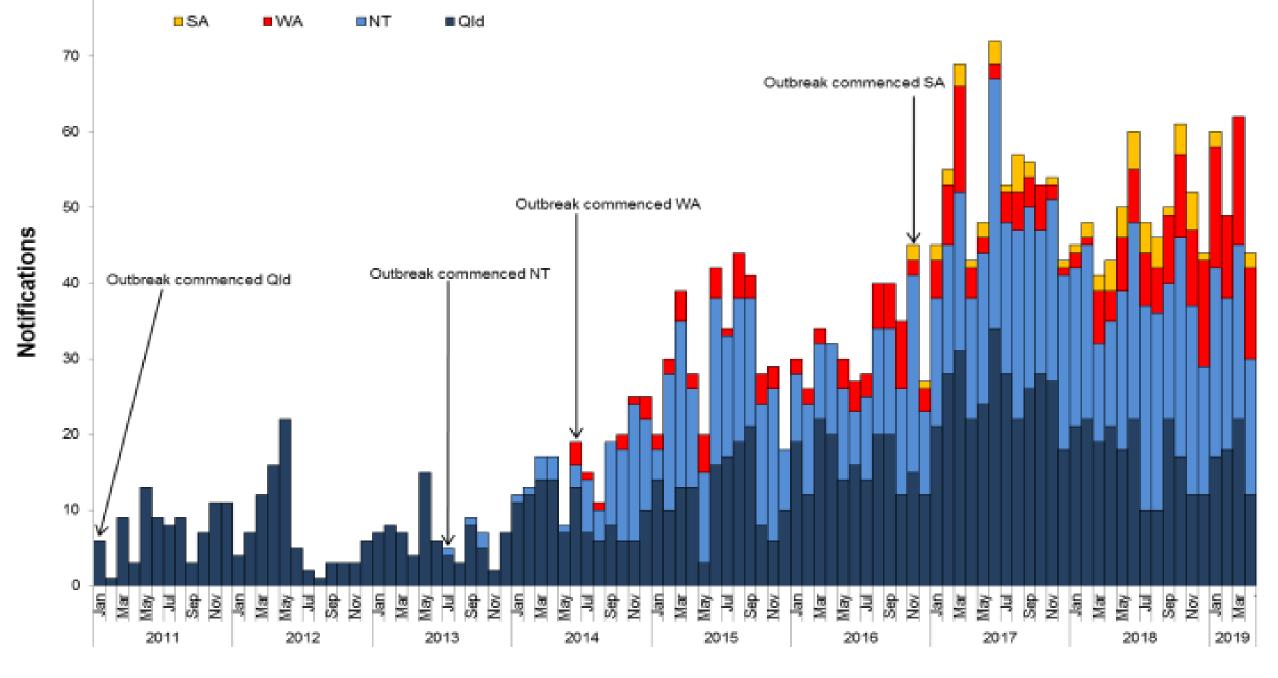
Congenital syphilis natural history and presentation

Strategies to prevent congenital syphilis

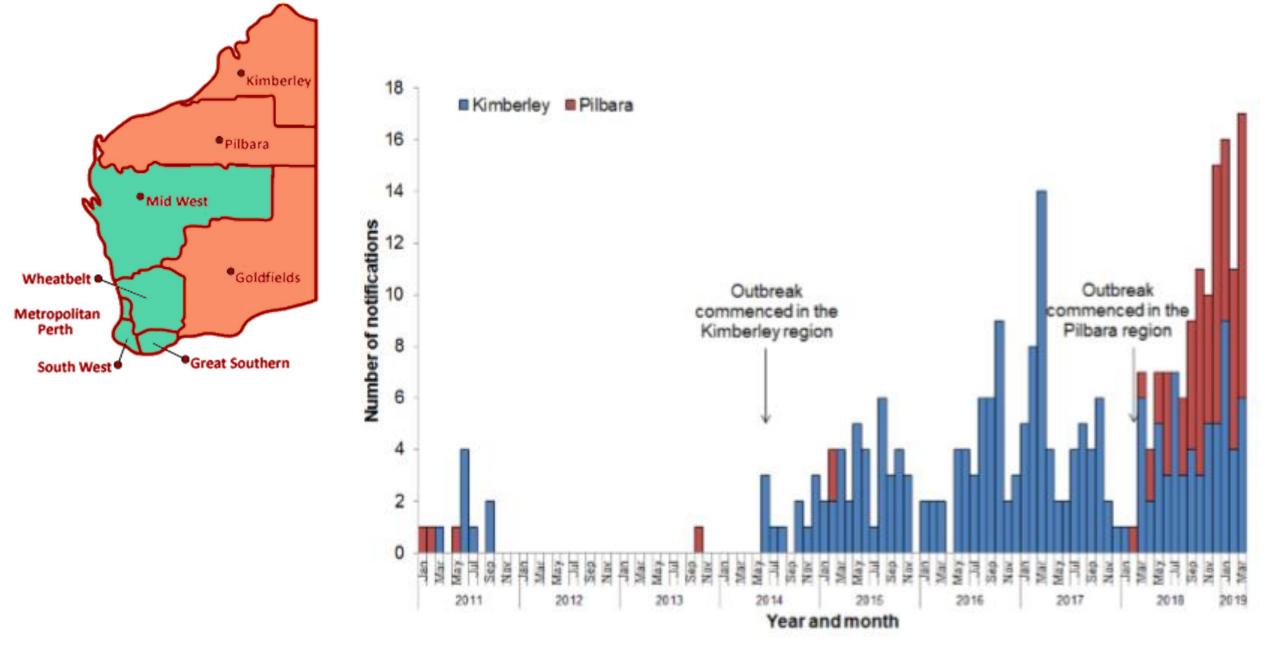
## Syphilis

- Late 15<sup>th</sup> Century: Sailed to Europe with Christopher Columbus
- 17<sup>th</sup> Century: Mercury used as standard treatment
- 18<sup>th</sup> Century: Natural history first described
- 1900's: Treponema pallidum identified and test developed
- 1940's: Penicillin available as a treatment
- Bacteria spirochaetes very difficult to grow in vitro (first achieved last year!)





Year and month



#### Who to test

Asymptomatic screening of high risk / priority groups:

- Target age groups (15 30 years: 6 monthly, 30 40 years: 12 monthly)
- Pregnant women

Testing of those with symptoms (primary, secondary)

Testing of named contacts

Testing of those who have been diagnosed with another STI

#### MUST RETEST AT TIME OF TREATMENT

# Syphilis tests

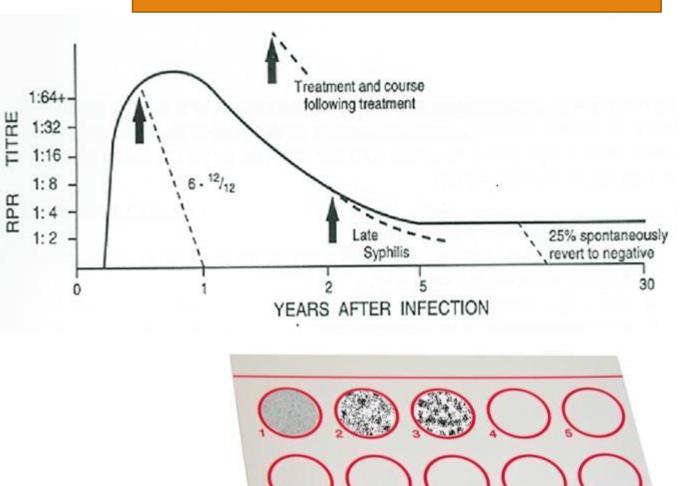
Specific tests: TPTA / TPPA:

- Neg = no previous syphilis infection
- Pos = previous syphilis infection could be treated / untreated
- Automated

Non-specific test: RPR:

- Titre = indication of syphilis activity IF specific test is positive
- High = acute infection
- Low = adequate treatment or long interval since infection
- Manual

PCR tests of clinical lesions (swabs, biopsies) or CSF



**RPR-CARBO** 


## Point of care testing

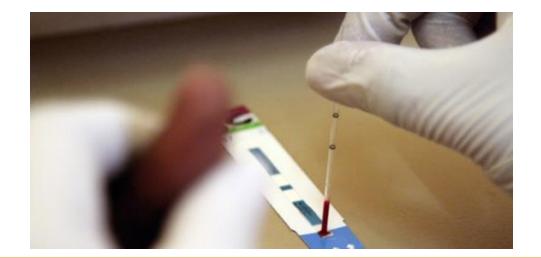
Enhanced response program

**ONLY** detects specific AB

Stanting and a stant of the stant Can't distinguish between treated and untreated

Aim is to reduce time to treatment





# Routine syphilis testing in antenatal care

#### NON-OUTBREAK AREA

#### Test at first antenatal visit

#### Then assess risk:

STI in current pregnancy or last 12 months

Previous infectious syphilis in pregnancy

IVDU during pregnancy

Comes from high prevalence country

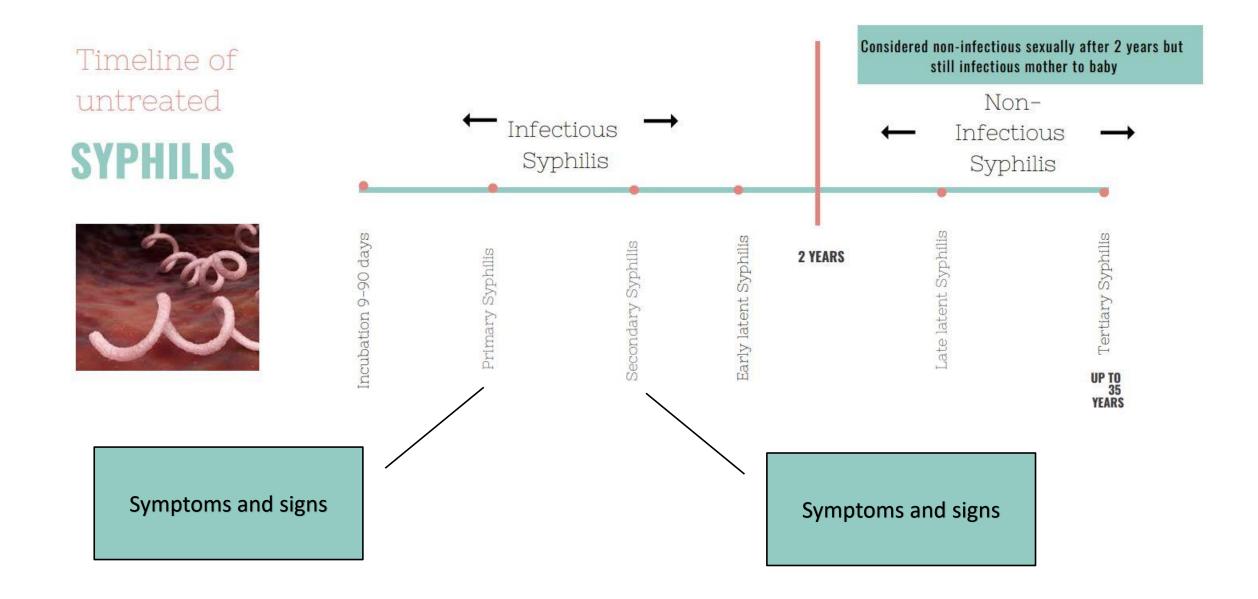
Has partner who: is a man who has sex with men, or who has the risk factors above

#### **Consider offering increased testing**

#### OUTBREAK AREA

Test at:

- First antenatal visit
- 28 weeks
- 36 weeks
- Delivery
- 6 weeks post-partum



	Time period	Signs / symptoms	Implications
Incubation	9 — 90 days Typically 2 — 3 weeks	Nil	
Primary	4 – 6 weeks duration	Local symptoms: Inoculation site (chancre) + / - regional lymphadenopathy (Usually described painless and indurated, but consider <b>any ulcer</b> as possible syphilis)	Infectious syphilis Initial rx: 1 x LAB Contact trace: 3/12
Secondary	3 – 12 weeks duration may overlap with primary may be relapsing	Systemic symptoms: Flu-like, pharyngitis, generalised lymphadenopathy, fatigue Rash Usually papulosquamous, symmetrical, face, flexures, genitals, palms and soles of feet and non-pruritic but can present with <b>any morphology</b> Condylomata lata, patchy alopecia Ocular and neurological symptoms (meningitis, cranial neuropathy)*	Infectious syphilis Initial rx: 1 x LAB Contact trace: 6/12
Early latent	< 2 years post infection	Nil	Infectious syphilis Initial rx: 1 x LAB Contact trace: 12/12
Late latent	> 2 years post infection	Nil or <u>tertiary syphilis</u> (CVS, CNS*, gummatous lesions in bone and soft tissues).	<u>Non-infectious</u> <u>syphilis</u> Initial rx: 3 x LAB

Neurosyphilis may occur at any stage and requires specific treatment.

#### Treat

- Benzathine penicillin 1.8g (2.4 million units)
  - TWICE dose for RHD prophylaxis
- Three doses unless:
  - Baseline serology confirms duration < 2 years
  - Symptoms of primary or secondary syphilis documented
- If three doses:
  - Given a week apart
  - If missed for more than two weeks, must restart
  - Single injection = repeat dose with full 1.8g
- Other regimes are available but are less effective, consult a specialist
- In pregnancy, consult a specialist



# Follow-up

#### Of the case:

- Retest at 3, 6 and 12 months, by the same laboratory to allow testing in parallel
- Looking for four-fold drop in titre (e.g. 1:64 down to 1:16) at 6 months
- Ensure full STI screen has been completed
- Infectious cases are non-infectious by 5 days

# Follow-up

Contact tracing:

- Resources exist to support what can be a difficult task prioritise rapport, allow sufficient time, do not assume number or gender of partners
- Up to 12 months back depending on stage
- Test and treat contacts of infectious syphilis at the first review
- If no positive contact is found or two cases name only each other, cases may need to be reinterviewed

Treatment does not prevent reinfection!

# Congenital syphilis: Natural history

Frequency of vertical transmission is greatest with PRIMARY / SECONDARY infection (highest infectious dose) LATER in pregnancy

However:

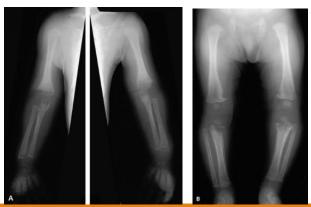
- Severity of foetal infection decreases with gestational age
- Transmission may occur even in late latent if untreated

In the pre-antibiotic era, most pregnancies affected by infectious syphilis resulted in congenital syphilis or stillbirth

Most common congenital infection worldwide



Angoori G, Observance of Kassowitz law-late congenital syphilis: Early congenital syphilis, Indian Journal of Paediatric Dermatology 2015



<u>www.isradiology.com</u>, The imaging of tropical diseases.

# Early congenital syphilis

Intrauterine growth restriction, premature birth, stillbirth, neonatal death, failure to thrive

Hepatosplenomegaly, jaundice, lymphadenopathy

Rhinitis (severe / persistent, white / may be bloody from ulceration)

Maculopapular rash + / - bullae (peeling)

Skeletal abnormalities

Ocular and neurological (cataracts, chorioretinitis, nerve palsies, seizures)

Nasal discharge and fluid from bullae are highly contagious



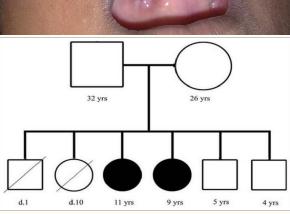
# Late congenital syphilis

Characteristic deformities:

- Facial features frontal bossing, saddle nose
- Hutchinson teeth, Mulberry molars
- Bowing of the shins

Ocular, auditory, neurological deficits Intellectual disability

Children with late congenital syphilis are not infective



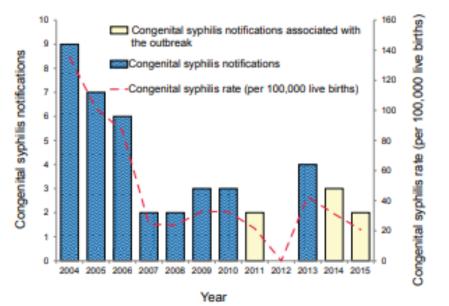
congenital syphilis: Palatal perforation and saddle nose deformity as presenting features, Indian Journal of Sexually Transmitted Diseases and AIDS 2011



Pessoa et al, Clinical aspects of congenital syphilis with Hutchinson's triad, BMJ Case Reports 2011

#### Congenital syphilis in Australia

Figure 2: Number of congenital syphilis notifications and notification rate per 100,000 live births, in Aboriginal and Torres Strait Islanders people, Western Australia, the Northern Territory and Queensland, 2004 to 2015



Public health emergency

Australia: outbreak cases:

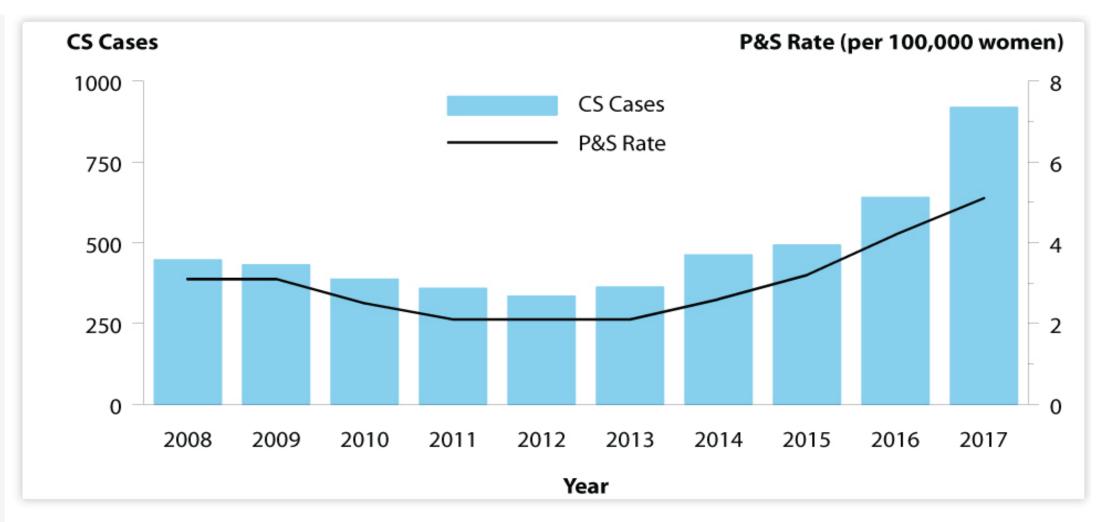
15 cases total from 2011 - 2018 (first seven years of outbreak) i.e. average ~ 2 cases a year.

Western Australia:

1991 – 2009: six cases in WA, two acquired overseas

Current outbreak: one case

*Timely penicillin is very effective at preventing congenital syphilis.* 



ACRONYMS: CS = Congenital syphilis; P&S = Primary and secondary syphilis.

Congenital syphilis – Reported cases by Year of Birth and Rates of Reported Cases of Primary and Secondary Syphilis Among Women Aged 15-44 Years, United States, 2009 – 2017 https://www.cdc.gov/std/stats17/figures/49.htm

# Strategies to prevent congenital syphilis

### Reduce background rate of infection

#### **@** Rate of testing in target groups

<u>Sector Strain Activity Act</u>

- Time to treatment < two weeks (80%)</p>
- Symptomatic cases treated at first presentation (80%)
  - Cases follow-up up with serology at 3 6 months (80%)

• Contacts tested and treated at first presentation, and within a month of being named (80%)

#### Screen and treat pregnant women

Engage women in antenatal care

Test as per local guidelines

# Test and treat partners

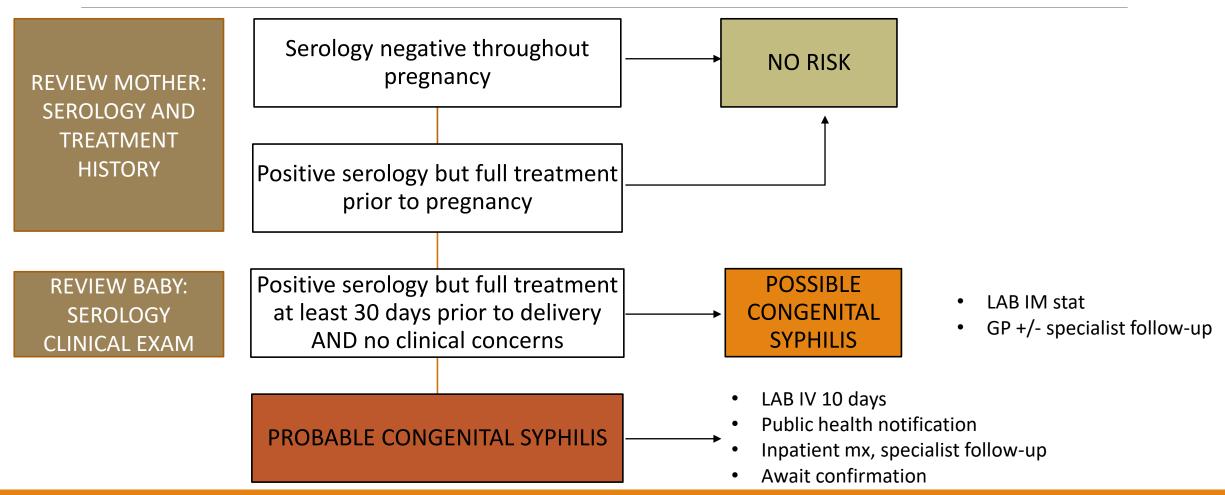
#### Test additionally if risk increases

(e.g. diagnosed with other STI, partner change, partner has partner change) Good clinical handover between service providers



https://youtu.be/U AxOB6T2zk

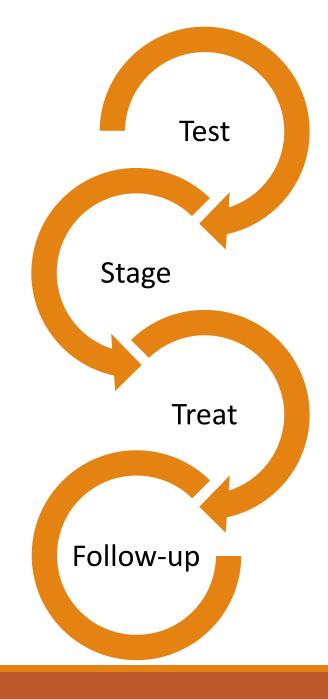
#### Identify high risk neonates and treat



https://static1.squarespace.com/static/5b5fbd5b9772ae6ed988525c/t/5ca5b8a1c8302509fba43e59/1554364579595/KAHPF\_protocols\_Syphilis.pdf

## Summary

- Primary
- Secondary
- Latent (early, late)



- Asymptomatic screening of high risk / priority groups
- Testing of symptomatic individuals

- LAB
- Promptly
- Adequate to stage
- Contact tracing

- Confirm serological response
- Identify reinfection

## Testing and staging

#### PITFALLS

No baseline serology to compare a new positive result to

Symptoms of infectious syphilis not documented, therefore patients need three instead of one doses

Atypical symptoms missed (e.g. skin lesions)

Contacts tested early in window period (3 weeks), false negative serology

#### SOLUTIONS

Achieve good coverage of testing in target group

Look for and document symptoms

Low threshold for testing with suggestive symptoms

 Including PCR swab of any possible lesions (genital ulcer multiplex)

Remember mouth + / - anus for chancres

If known exposure and result negative re-test at 4 weeks

#### Treatment and follow-up

#### PITFALLS

900mg given instead of 1.8g

Pain at needle site with injection

Not retested at time of treatment, therefore can't prove treatment was effective

Patient tests positive and then proves hard to track down

#### SOLUTIONS

Consider reminders in pharmacy near LAB storage

Reduce pain as much as possible by using lignocaine, warming syringe to room temperature, apply pressure for 10 seconds, administer slowly

Ensure re-testing day of treatment (extra venesection better than extra 3x LAB!)

Treat immediately if symptoms of infectious syphilis OR named contact

#### Resources

Silver book: <a href="https://ww2.health.wa.gov.au/Silver-book">https://ww2.health.wa.gov.au/Silver-book</a>

Young deadly free: <a href="https://youngdeadlyfree.org.au/">https://youngdeadlyfree.org.au/</a>

National pregnancy care guidelines: <u>https://beta.health.gov.au/resources/pregnancy-care-guidelines</u>

Your local public health unit!

# Syphilis outbreak control attempts a 'total failure' says Australian Medical Association

ABC Radio Darwin By Robert Baird

Updated 8 Jan 2019, 11:29am

Attempts to reduce the spread of a disease that can kill newborn children have been labelled a "total failure" by an expert medical group.

Federal health data shows 896 Indigenous men and women have been infected with syphilis, a sexually transmitted infection, since it spread from north Queensland in 2013, now reaching three states and the Northern Territory.

That includes around 30 new cases in the NT per month — a far higher rate than in other jurisdictions.

Australian Medical Association NT president Robert Parker said the national problem had been met with a lack of federal leadership.

"There's a total failure of the Federal Government to actually control the situation currently," Dr



**PHOTO:** The syphilis outbreak has reached three states and the Northern Territory. (AAP)

**RELATED STORY: 'Massive' syphilis outbreak in NT** 

**RELATED STORY:** A disease that once sent kings mad is now killing babies in Queensland

RELATED STORY: Sixth infant dies from congenital syphilis amid outbreak in northern Queensland

Kev points: