







MODE OF TRANSPORT	AUCKLAND	HAMILTON	TAURANGA	WELLINGTON	CHRISTCHURCH	QUEENSTOWN
Car	68%	81%	80%	49%	73%	78%
Company car	<b>0</b> 7%	● 7%	<b>1</b> 0%	<b>•</b> 5%	<b>0</b> 7%	10%
Motor cycle	• 1%	• 2%	• 2%	● 3%	<b>2</b> %	• 4%
Bus	11%	4%	• 2%	15%	<b>5</b> %	• 4%
Train	<b>6</b> %			15%		
Ferry	• 1%			0%	0%	0%
Taxi or ride share	• 1%	0%	0%	• 1%	• 1%	0%
Bike/scooter share	0%	• 2%	● 3%	• 2%	<b>4</b> %	• 1%
Own bike/scooter	• 2%	• 2%	• 2%	● 3%	<b>0</b> 4%	•2%
Walk/run	• 2%	● 3%	• 1%	● 8%	<b>3</b> %	•1%



# CYCLING MODAL SPLIT IN THE NETHERLANDS



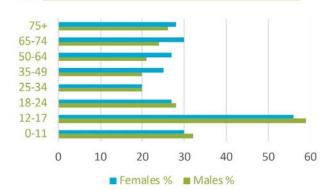




Mode share for Non-Western women of all ages groups
\* 1st and 2nd generation

MOBYCON.COM

#### Reverse Age Modal Split







## Paradigm shift for our towns and cities

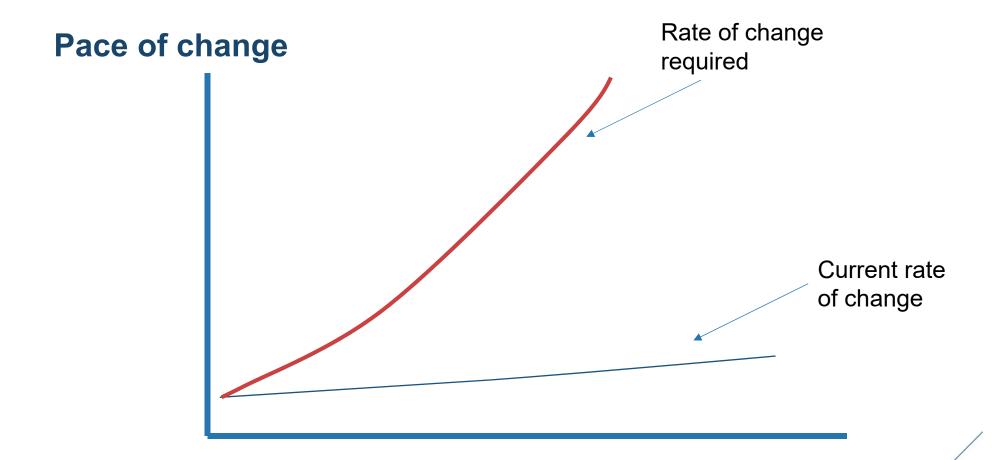



















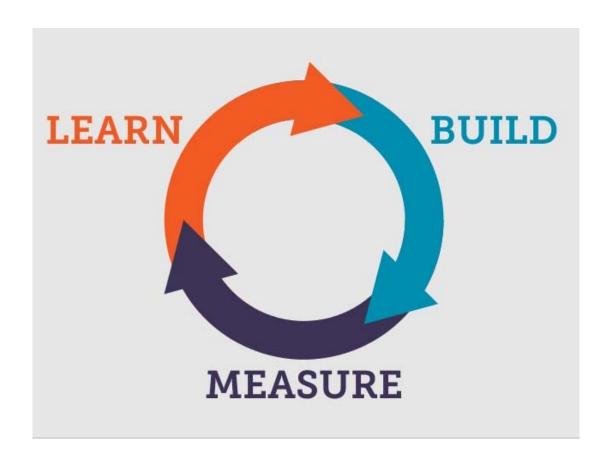




Privilege is when you think that something's not a problem because it's not a problem for you personally.

**David Gaider** 







### Pop-up



1 day to 1 week

#### **Pilot**



1 week to 12 months

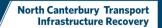
## **Semi-permanent**



A number of years






















































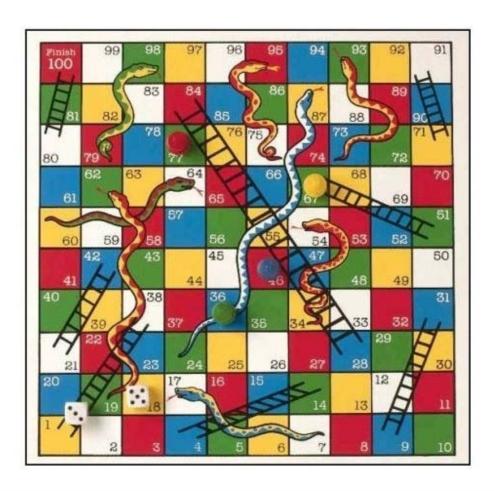




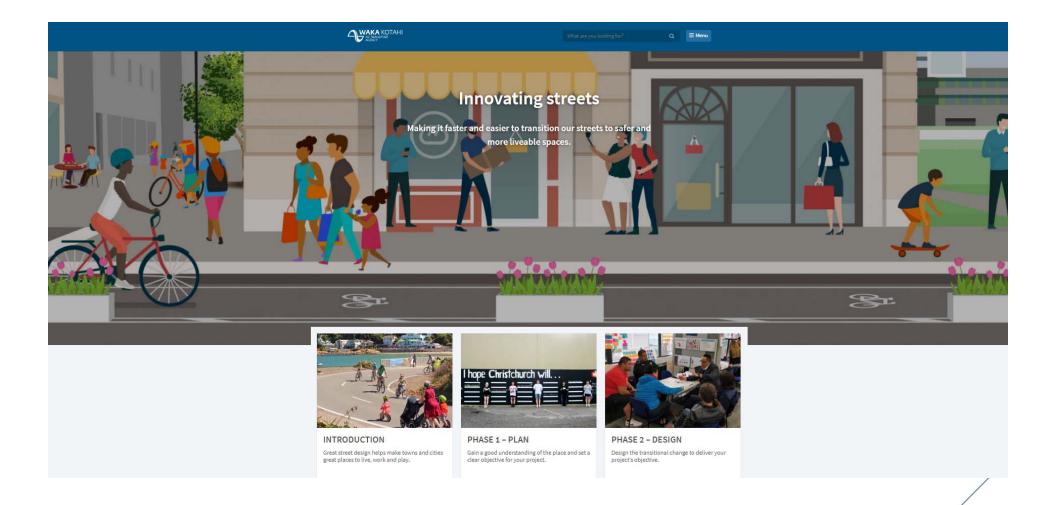





"It's a bit like snakes and ladders, with no ladders"
































# Final thoughts on equity

- Ensure all voices are heard.
- Focus on the system barriers.
- Evaluate the outcomes.



