



# Understanding more by studying New Zealand's highest cycle commuting suburb

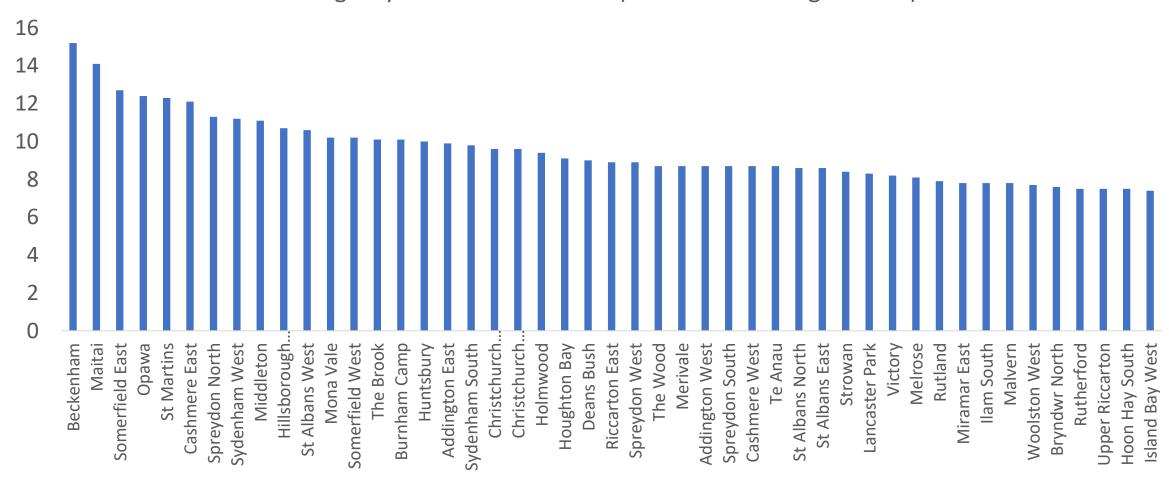
Lily Roling, Lexie Blanchet, Jack Lorimar, Zoë Marshall-Means, Joe Young and Simon Kingham

Te Whare Wānanga o Waitaha | University of Canterbury

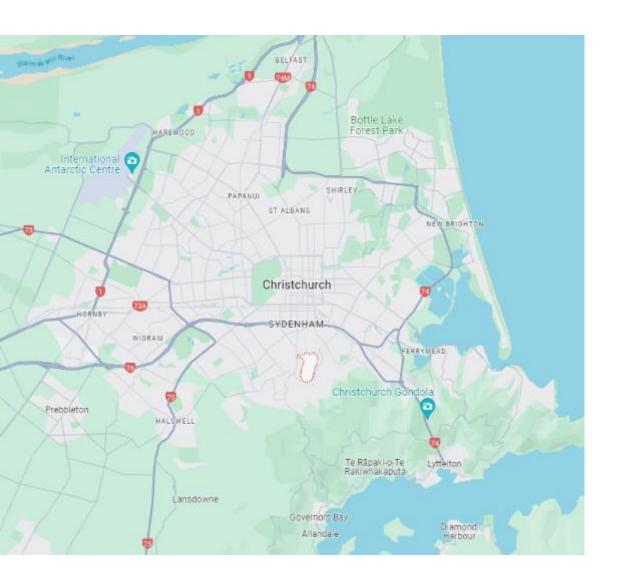
#### Beckenham



% using bicycle to travel to work (of those travelling to work)



### Beckenham







### Research question



What factors influence the high rates of cycling in Beckenham, and are they transferable to other areas?



#### Data and Methods

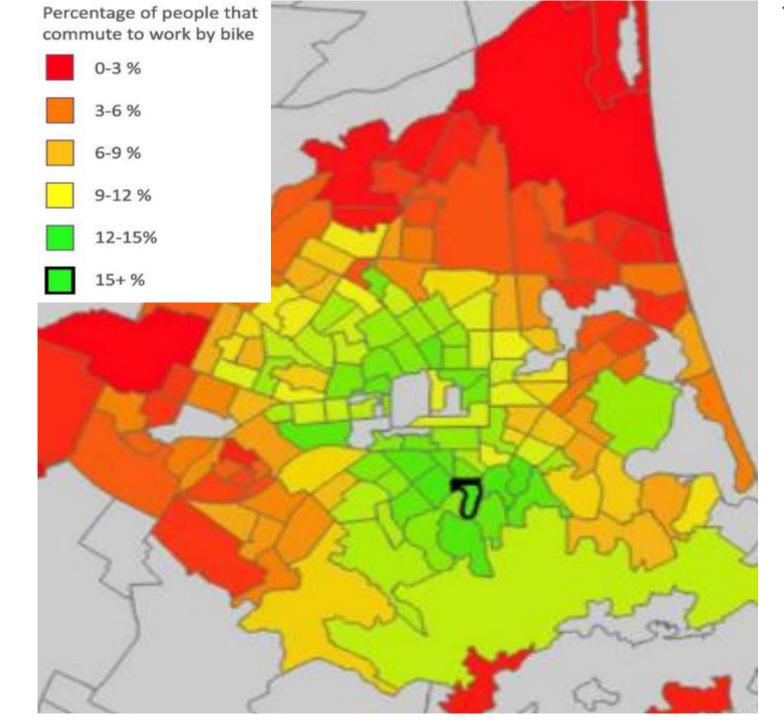
UNIVERSITY OF CANTERBURY
Te Whare Wānanga o Waitaha CHRISTCHURCH NEW ZEALAND

- Census data
- Life in Christchurch survey (2022)
- Community survey (n=94)
- Focus groups (3 groups, 25 people)



# Proximity

# Proximity to central city





# Proximity to Port Hills



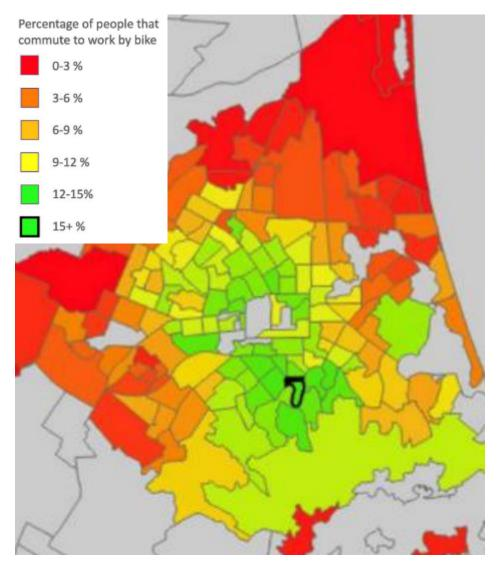


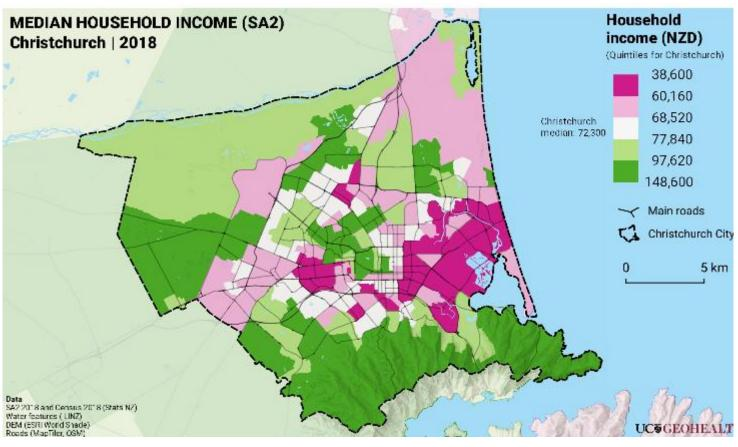


# People

# Relatively affluent







Source: 2018 Census Stats NZ



"The cargo bike becomes our "2nd car" to transport kids around" Focus Group 3



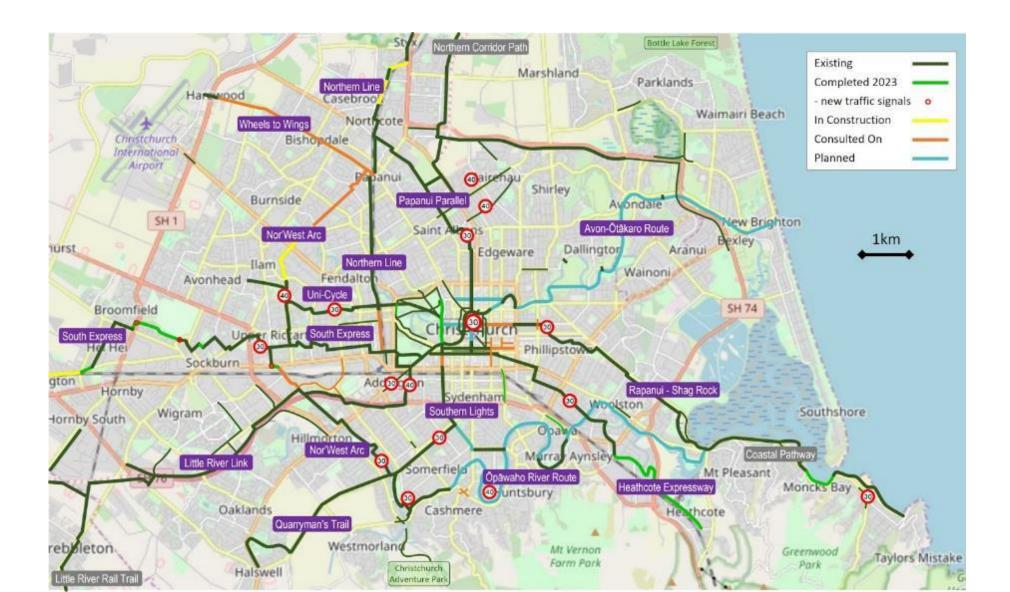




# Infrastructure

## Major Cycle Routes





# Cycle infrastructure

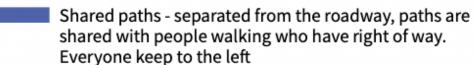
#### Key

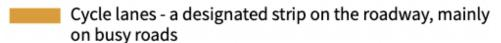


Cycleways - mainly separated from the roadway. The routes are a mix of one- and two-way separated cycleways, shared paths, and neighbourhood greenways along quiet low-speed streets.

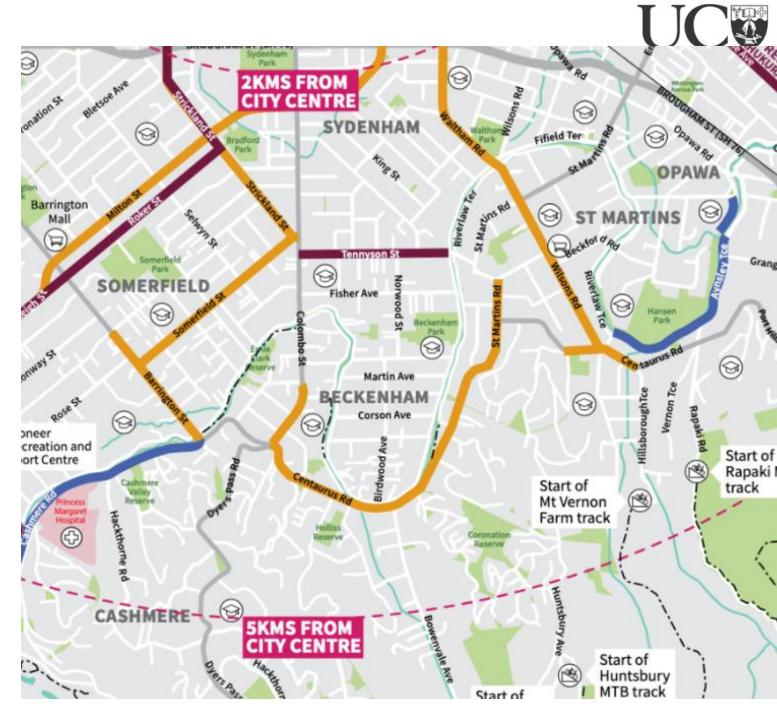


Cycle routes - one-way only







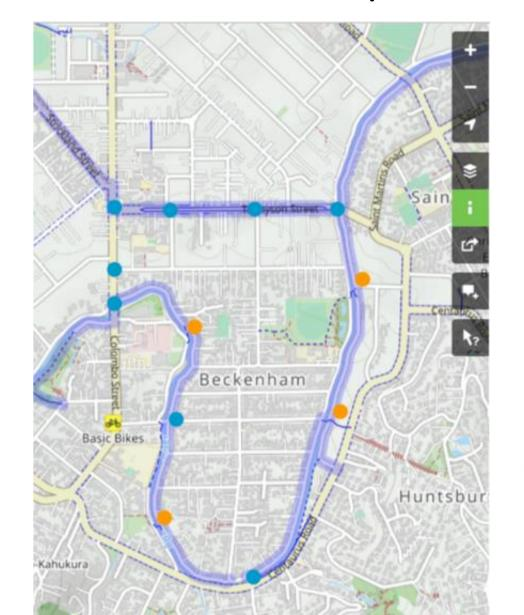




# Place

### Filtered Permeability





"There are a lot of alternative routes that you can take that can make you feel safe" Focus Group 3

#### Map Key

- Local cycleway
- Vehicle access
- Cycle and pedestrian access

# Low Speed








"Beckenham feels quite safe, the roads are wide, speed limits are low" Focus Group 3

# Topography



• Christchurch is mainly flat, including Beckenham



Pleasant environment

"[having a] sense of community, you are driving around people you know so you have a heightened sense of consciousness, within the loop people are much more cautious" Focus Group 3 "The river encapsulates [Beckenham] from traffic, have separate routes to avoid sections" Focus Group 1 "The river creates a natural barrier.... Pleasant green space that is nice to go around... Beckenham attracts people that like cycling" Focus Group 2

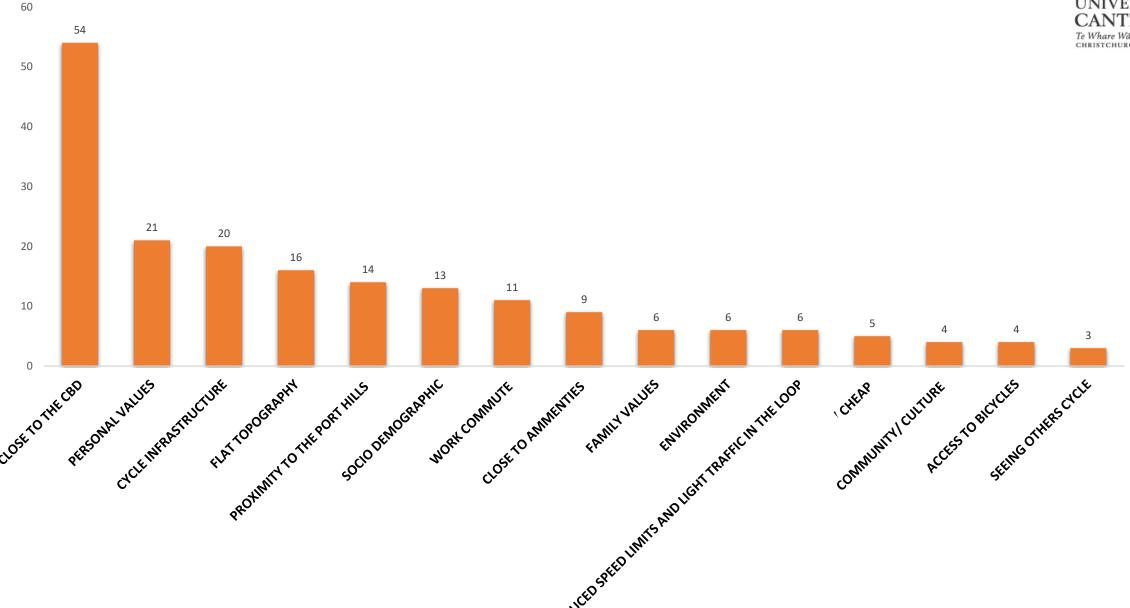




# Residents Perceptions

#### Reasons why residents believe Beckenham has high rates of cycling





# Main factors that influence cycling rates



#### People

- Socio-Economic Status
- A sense of community
- Proximity
  - Close to hills and to CBD
- Infrastructure
  - Connections to key destinations
- Place
  - Filtered permeability
  - Slow speeds / low traffic
  - Pleasant environments for cycling







- Add filtered permeability through retrofitting street furniture
- Pleasant environments e.g. greenspace
- Cycling infrastructure
- Lower speed limits
- Creating a sense of community (e.g. cycling for mothers and children)
- E-bikes and Cargo bikes





# Thanks Questions?

