

Shifting Tides: Black Sea Grains – Ambitions and Challenges in Russia and Ukraine

Sergey Feofilov
UkrAgroConsult July 31, 2019
The Australian Grain Industry
Conference – Melbourne

Disclaimer

Past performance is no guarantee of future results.

The opinions expressed in this presentation are the opinions of the writer and do not represent the official position of UkrAgroConsult.



Global Challenges



Agricultural output growth to keep food prices low over the coming decade, but many uncertainties are ahead

- Global demand for agricultural products is projected to grow by 15 % over the coming decade,
- Agricultural productivity growth is expected to increase slightly faster
- Inflation-adjusted prices of the major agricultural commodities to remain at or below their current levels.
- At the same time, new uncertainties are emerging on top of the usual risks facing agriculture.

OECD-FAO Agriculture Outlook

http://www.oecd.org/newsroom/agricultural-output-growth-to-keep-food-prices-low-over-the-coming-decade-but-many-uncertainties-are-ahead.htm



Black Sea Region: Ukraine and Russia.

POLITICAL? ECONOMY? POLITICAL ECONOMY?



UKRAINE DRIVERS: POLITICAL? ECONOMY? POLITICAL ECONOMY?

- New Ukrainian President promised to cease fire quickly. Support to European movement
- Uncertainty in decision making as President's team is in formation with short selection list for appointments
- Good point: Election uncertainty finished three months earlier as Parliament election was on July 21st 2019
- Ukraine defaulting on its internationals is highly unlikely
- Macro-economic stability has been maintained for more than three years
- G2B: POSITIVE MESSAGES SENT TO BUSINESS COMMUNITY
- ➤ Ukraine will be in the top10 on the World Bank's Ease Doing Business in the next 5 years (71 currently)
- >Judicial reform needed/ Corruption eradication in the courts.
- > New law on punishment on illicit enrichment should be voted in
- >Transparent tax policy & secure investment rights
- Land reform acceleration

RUSSIA: POLITICAL? ECONOMY? POLITICAL ECONOMY?

- EU prolonged sanctions against Russia (June 20)
- Council of Europe's Parliamentary Assembly has restored Russia voting rights: impact on Russia sanctions?
- Russia reduces its investments in US treasuries. Starting from April 2018 the investments dropped from \$96 B to \$12.024 B in May 2019
- Russia intends to start its quantitative easing program? Is it a reply to easing monetary policy of the US Fedreserve?



Competitiveness of the Black Sea Grains

Production costs and margin



Black Sea Region in the Global Grain Trade

CORN WHEAT SUNOIL 2018/19 2017/18 2002/03



Low Production Costs – Key Factor of High Competitiveness of Ukrainian and Russian Commodities

Wheat: On-farm Production Costs

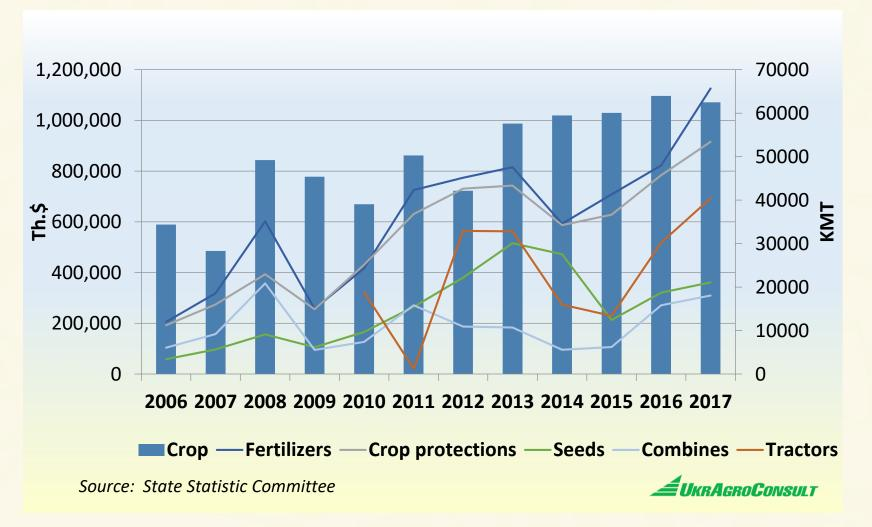
USD per tonne

- Ukraine 133
- Russia 121
- Australia 216

Source: Australian Export Grains Innovation Center, estimates



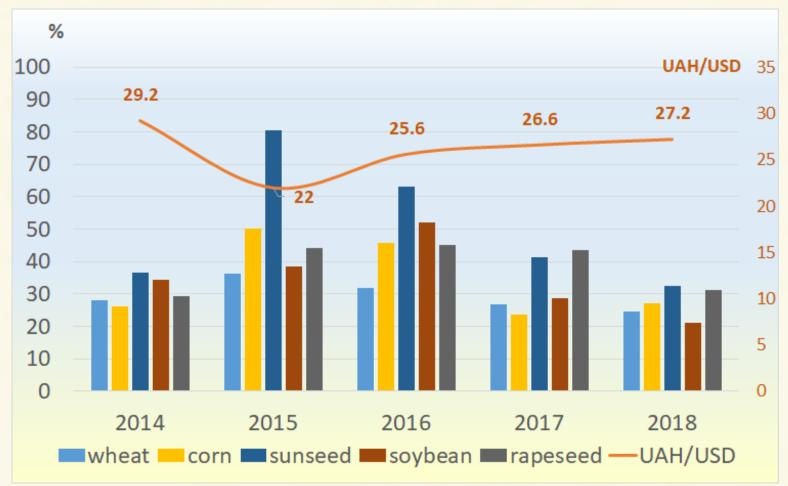
Ukraine: Usage of Modern AG Technology





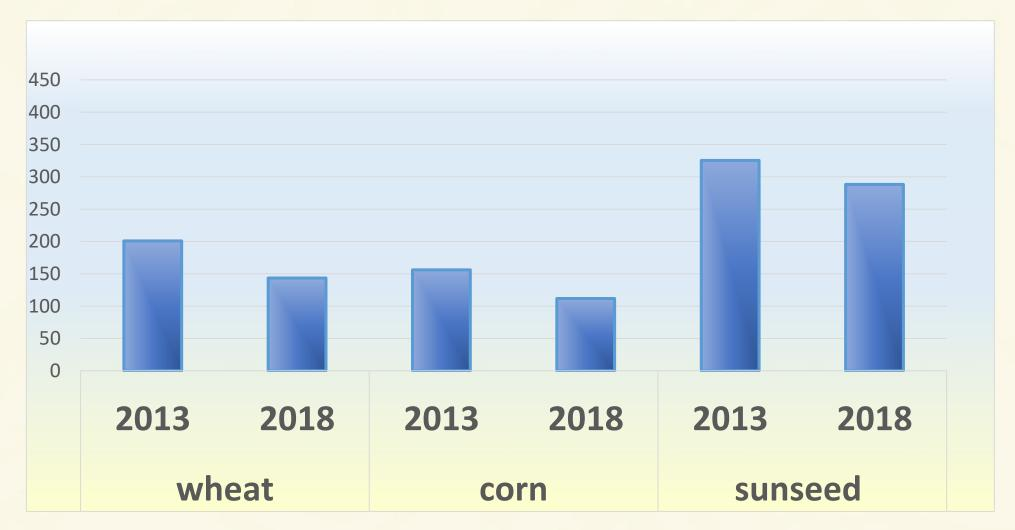
Ukraine: Crop Margin Evolution

Key Factor of High Competitiveness - Low Farm Production Costs - FOR HOW LONG?





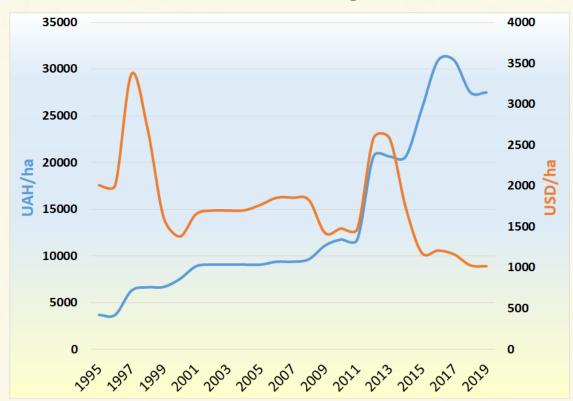
Ukraine: Production Costs Evolution, \$/MT



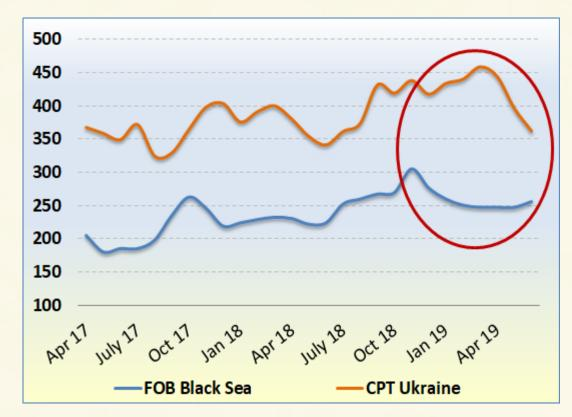
Black Sea: Key Factor of High Competitiveness - Low Farm Production Costs - FOR HOW LONG?

Ukraine: Production Costs Evolution

Ukraine: Prices of Plough Land



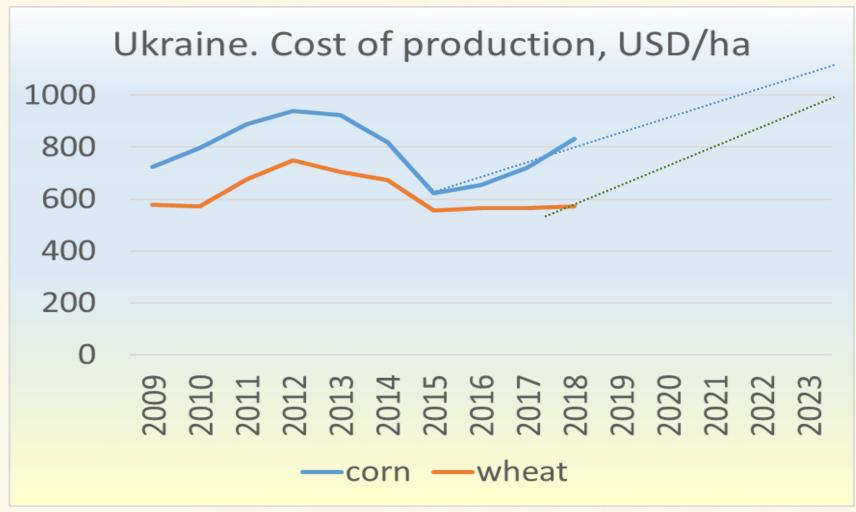
Urea Prices: FOB Black Sea vs CPT Ukraine



Key Factor of High Competitiveness –

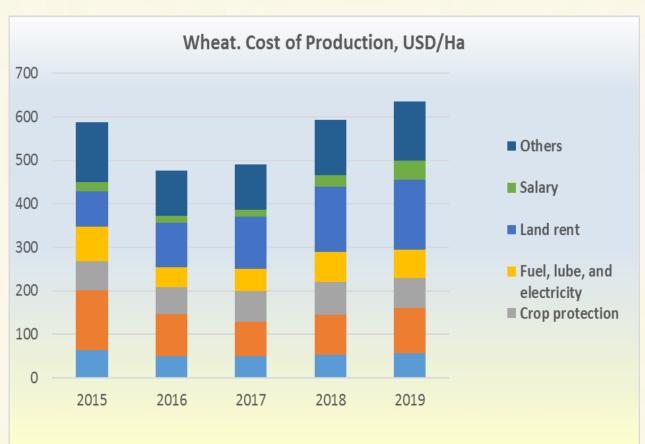
Low Farm Production Costs – FOR HOW LONG?

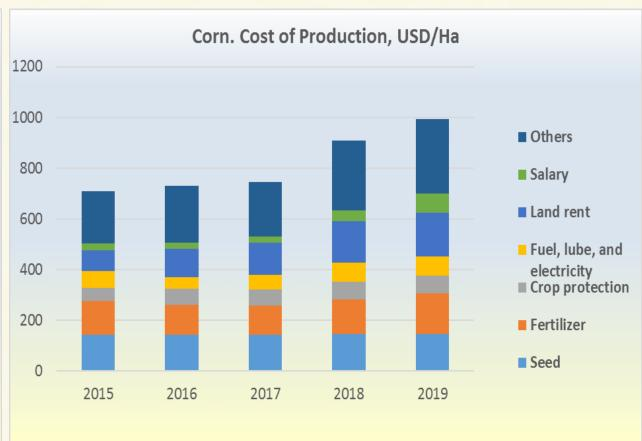
Farm Production Costs, 2018-2023 Forecast





Evolution of Grains production costs







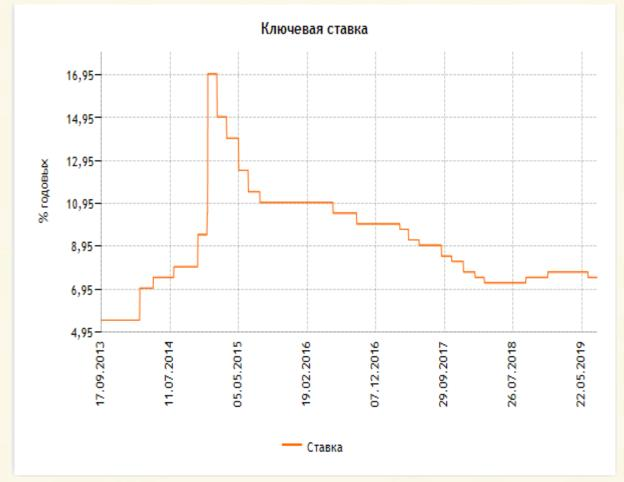
Farm Sector Financing

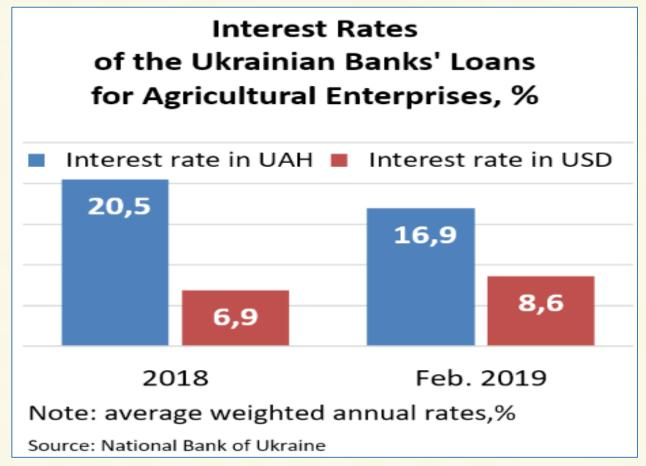


Price of Money

Russia: Central Bank Interest Rate

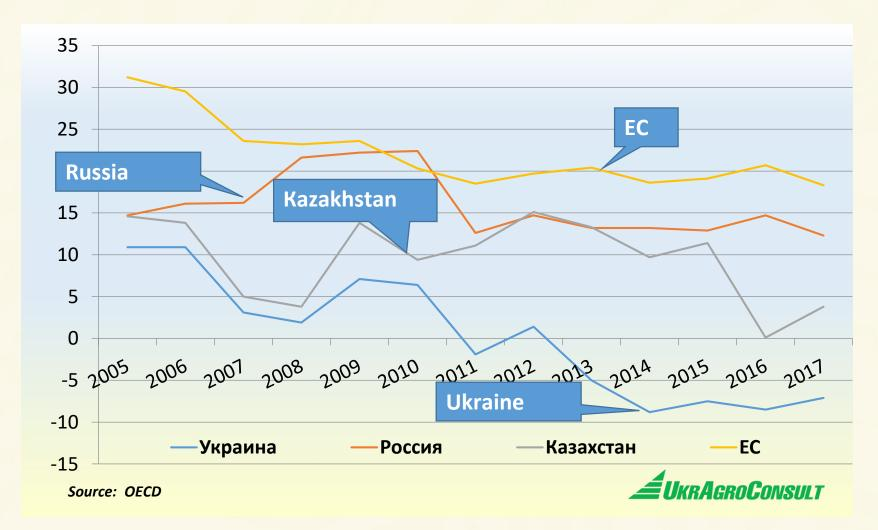








State Budget Support to Farm Sector



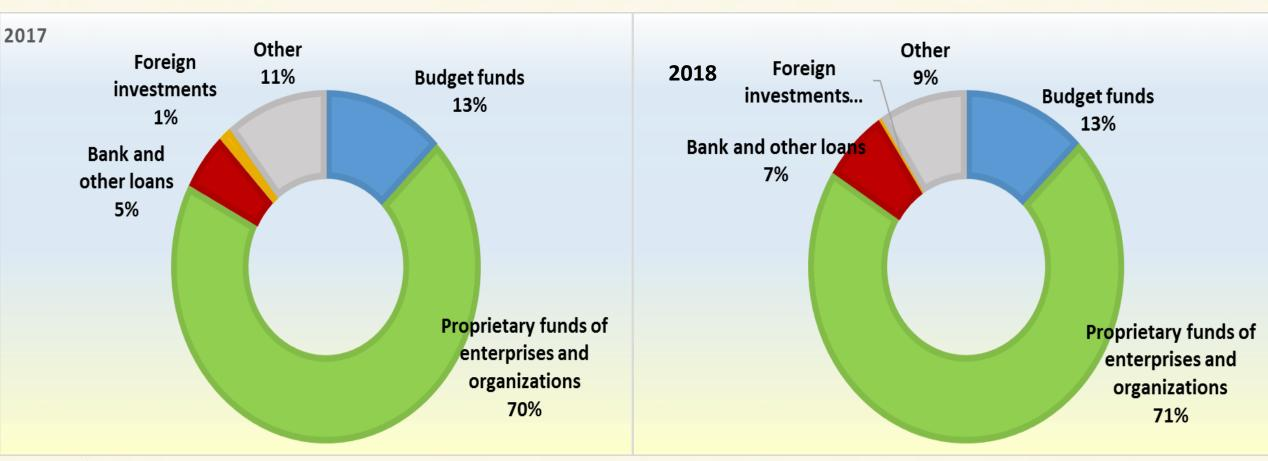


Ukraine: State Budget Expenditures to Support Farm Sector, 2019





Ukraine: Farmers' Incomes as Key Source of Financing of Grain Production

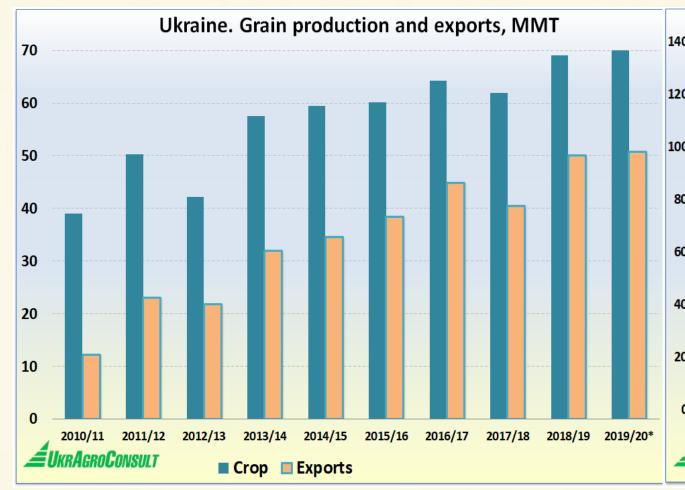


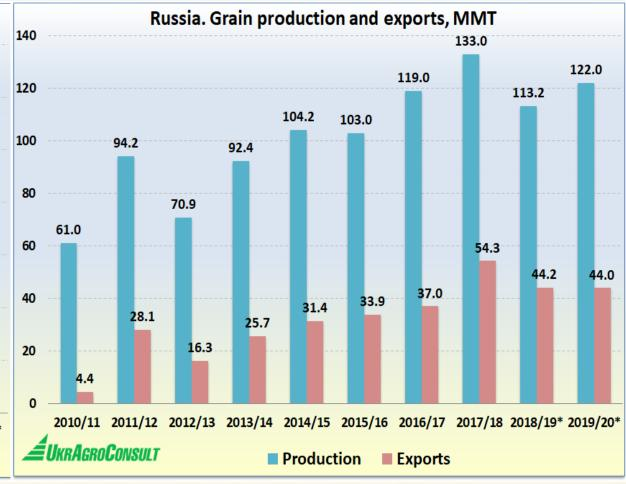


• Black Sea region: Grain Export Vs. Domestic Grain Consumption



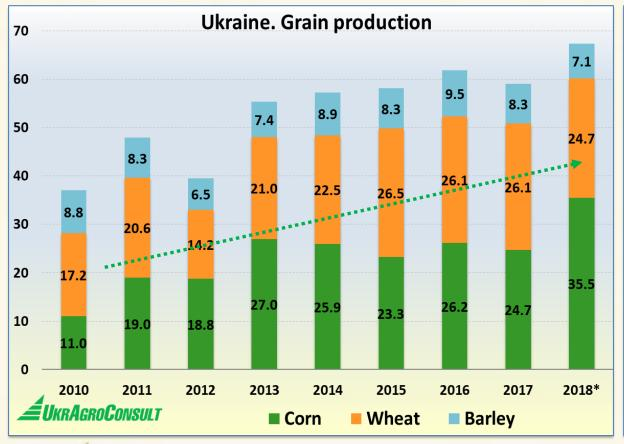
Black Sea Region: Grain Production and Export

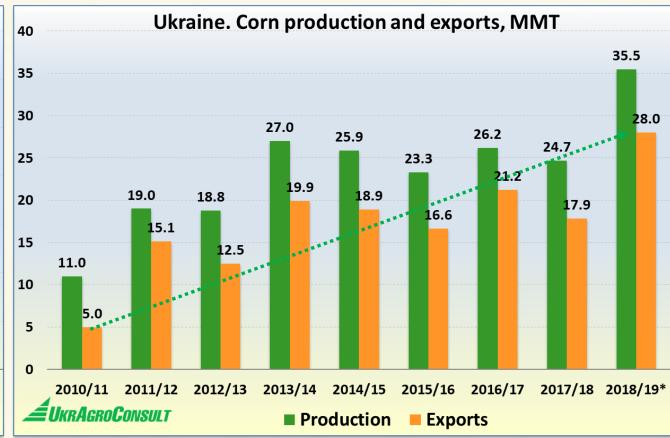






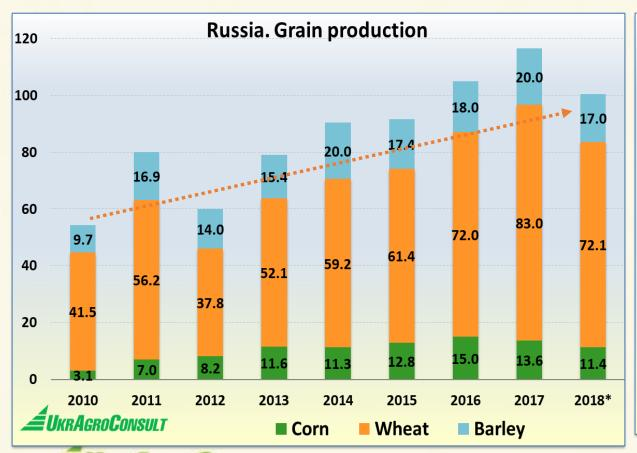
Looking for margins: Increase Your Competitiveness thru Specialization? Ukraine: Tendency to Specialization by Crop

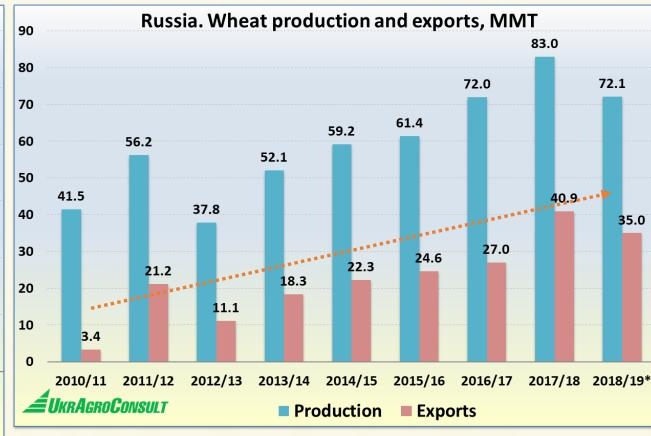






Looking for margins: Increase Your Competitiveness thru Specialization? Russia: tendency to Specialization by Crop



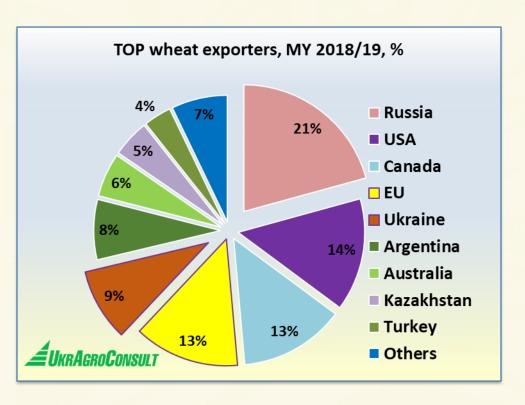


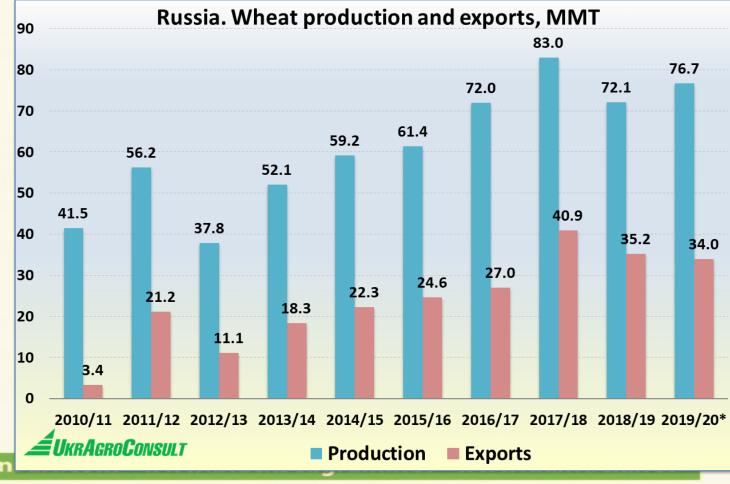
Wheat





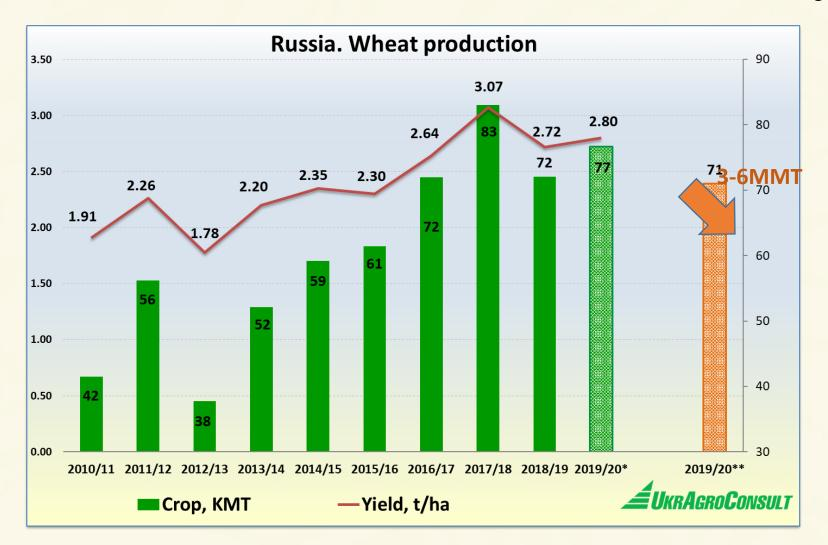
Russia – TOP Wheat Exporter





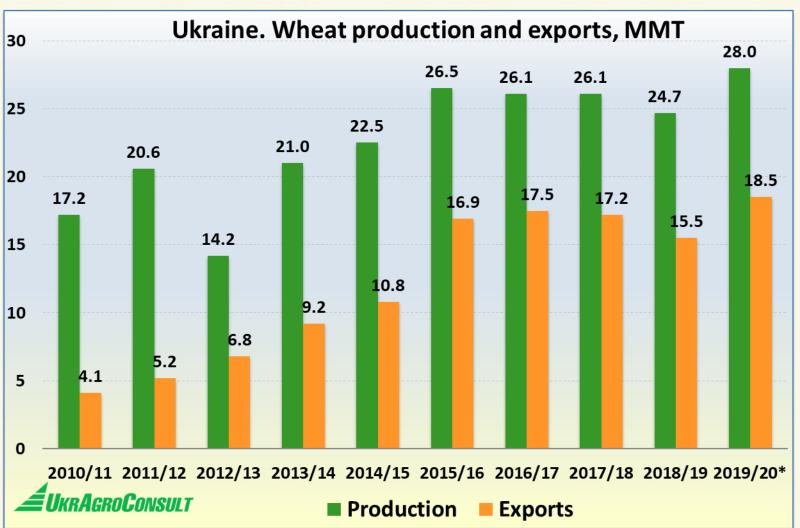


Russia: Wheat Production Uncertainty



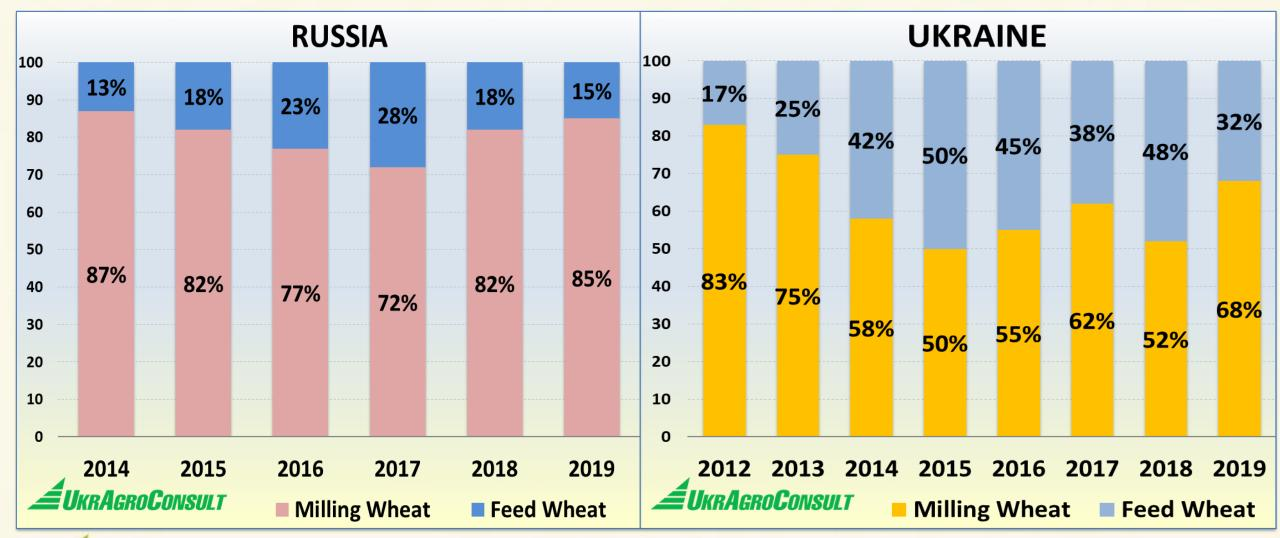


Ukraine: Wheat Production Record -2019





Wheat Quality – the Feature of 2019/20MY



*****UKRAGROCONSULT*

www.ukragroconsult.com www.blackseagrain.net www.uaindex.net

Source: UkrAgroConsult estimations

Wheat export background

2018/19	Australia	Argentina	Canada	EU	Kazakkstan	Russia	Ukraine	USA
Algeria		1600	750	4200			70	300
Bangladesh	50	300	1050		1	2000	1200	450
China	500		1700		500	60	1 1	
Egypt	100		100	1500		8500	1500	300
European Union			1700		150	1850	1100	800
Indonesia	1550	1200	1900			1400	2500	1000
Korea	750		250	3		300	1000	1350
Morocco		300	800	500		500	1 1050	0
Nigeria	250	200	950	400		1500	100	1000
Philippines	450		250	65		1000	1700	2300
Turkey			200	550	1 200	4200	350	
Vietnam	700	500	150	60		1300	1	250
Subtotal	4350	4100	9800	7278	850	22610	10571	7750
Others	6525	9900	13000	13722	3150	12390	4629	18287
Total 2018/19	10875	14000	22800	21000	4000	35000	15200	26037

Evolution of the Indonesian wheat market

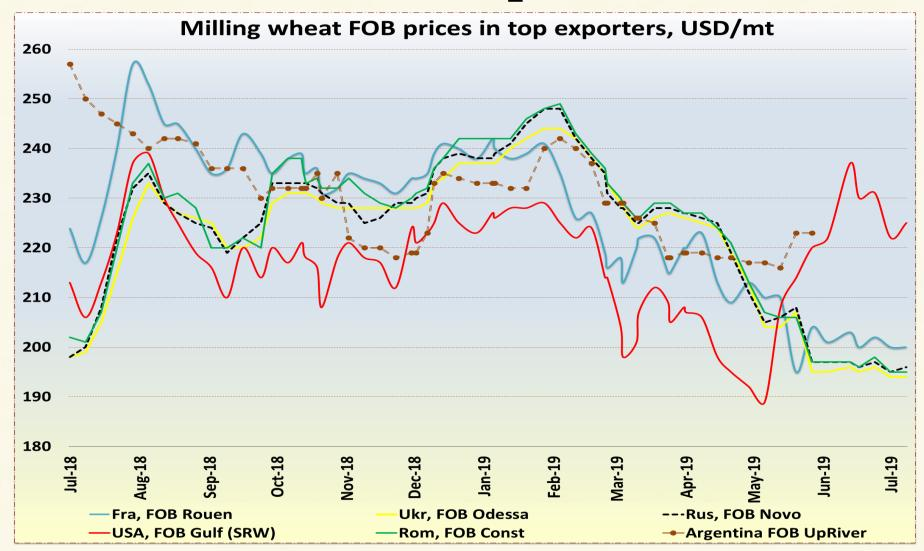
2015/16	2016/17	2017/18	2018/19
17%	16%	22%	22%
2%	4%	14%	9%
33%	48%	31%	10%

2019/20 ???
Will the Black
Sea wheat share
increase?

Make your bet!!!!!



Wheat competition





Milling wheat prices, C&F August

Destination	Wheat Origin						
of shipment	Black Sea	Canada	Australia				
Indonesia, Jakarta	\$ 234	\$ 239	\$ 244				

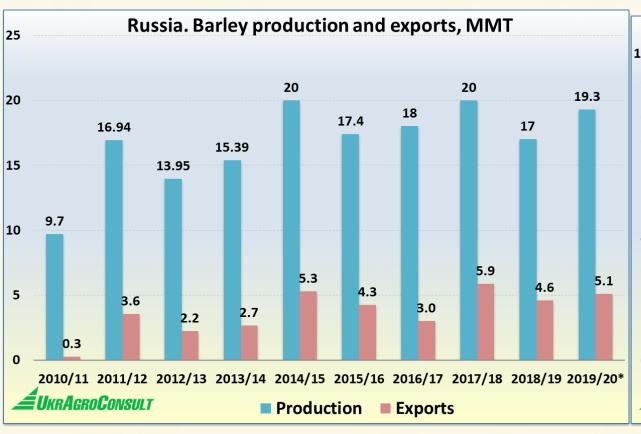


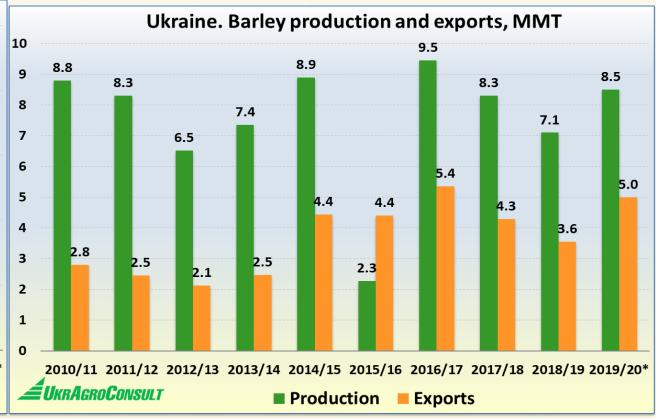
Barley





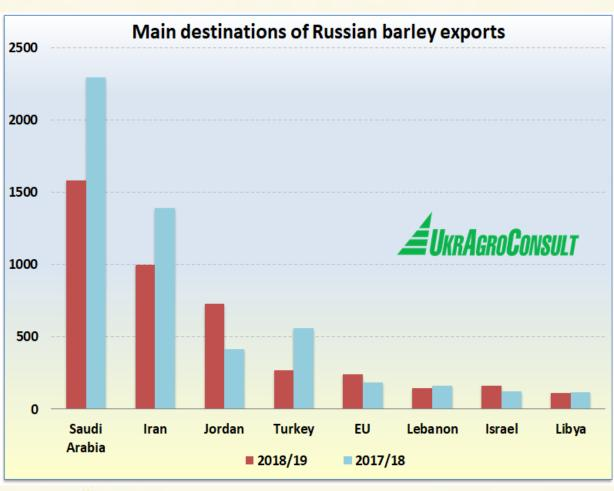
Barley production and exports Russia Ukraine

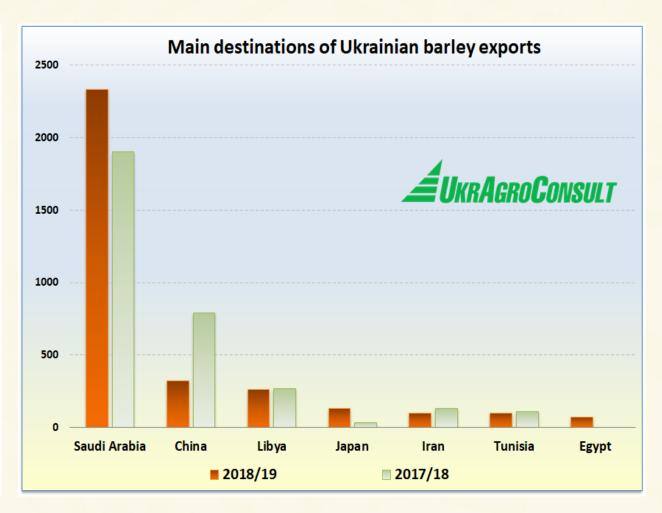






The main export destinations Russia Ukraine







Rapeseed



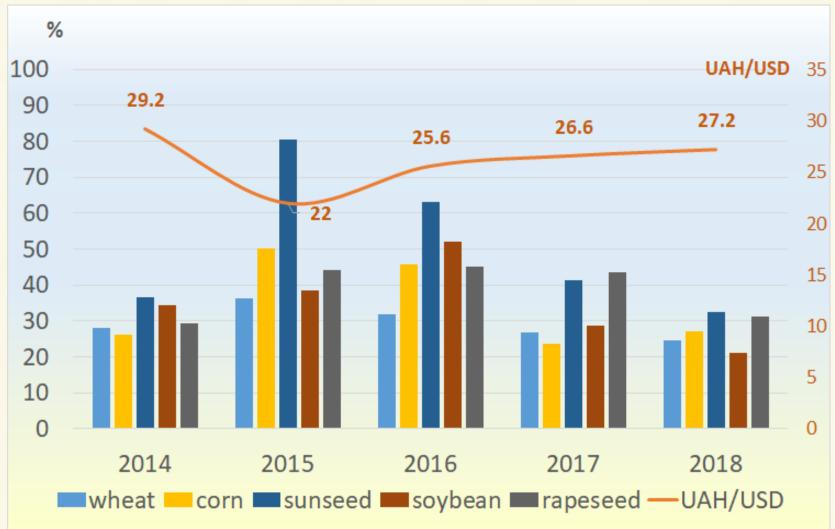


Ukraine: Domestic oilseed prices, EXW, UAH/MT



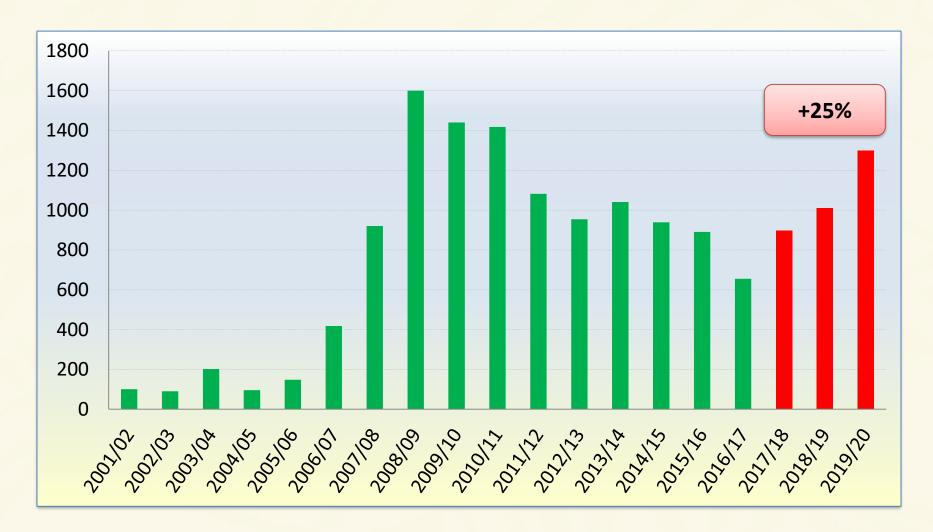


Production margin by crop, 2014-2018



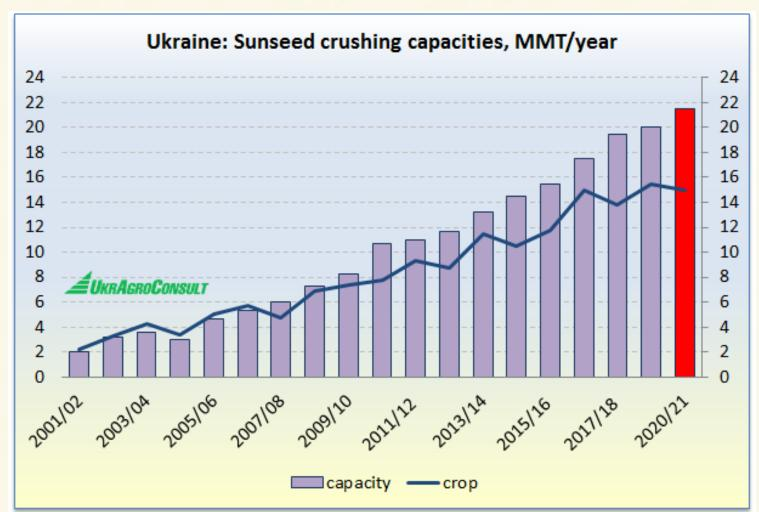


Ukraine: Winter rapeseed Area, Th ha





Ukraine: Crushing capacities





Ukraine: Oil Crops Crushing share, %

2018/19	98,2	11,6	43,4
2017/18	98,5	8,2	27



Ukraine: Rapeseed Supply&Demand, KMT

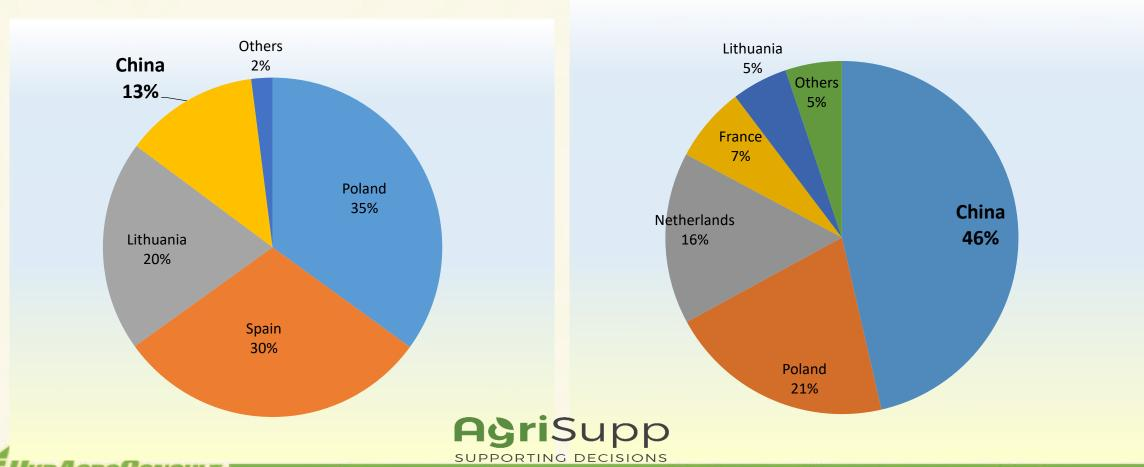
Rapeseed	2019/20	2018/19
Opening stocks	36	10
Production	3549	2853
Imports	4	4
SUPPLY	3590	2867
Crushing	550	330
Exports	2950	2495
Other	7	5
DEMAND	3507	2815
Ending stocks	134	52



Ukraine: Exports of Rapeoil

2017/18 - 7,7 KMT

2018/19 - 67,4KMT





www.ukragroconsult.com www.blackseagrain.net www.uaindex.net

Large Scale Farms

Ukraine: Agroholdings' Strategy - 2019

Total Land Bank of Agroholdings'

- 2017 5.95 M Ha
- 2018 5.62 M Ha

Top 15 Agroholdings' Land Bank

- 2017 3.3 M Ha
- 2018 3.2 M Ha

Total Number of Agroholdings

- 2017 93 Companies
- 2018 83 Companies



Ukraine: The biggest changes in strategy of agro holdings

- The biggest changes are related to shifting focus from size to profitability. As a result unrestrained land banking is no longer the fashion.
- The optimal size is what can be managed.
- A strong organization with good intelligence and management can operate a larger area than one person.
 The limiting factor is the human resource.

Russia: Twenty Top Farms are Owners of 7.87 M Ha priced at \$7.5B

The Biggest Farms (2018)

- Miratorg Company abt 1 M Ha (n/a)
- AgroKompleks Company 649 Th Ha (\$1.09 B)
- AgroHolding Step 412 Th Ha (\$0.72B)
- Source: https://www.forbes.ru/milliardery-photogallery/378069-hozyaeva-zemli-russkoy-20-samyh-dorogih-zemlevladeniy-rossii-reyting



HOW TO THINK OF TOMORROW?

- THE NEXT SCENARIO?





NEXT SCENARIO: HOW TO THINK OF TOMORROW?

Challenge

Reality of Commodity Analysts and Traders is as follows:

You are overwhelmed with information - too many sources,

too little analysis, too little time

HOW TO THINK OF TOMORROW?

• <u>Answer</u> - Real global advantage now - how effectively the information is processed



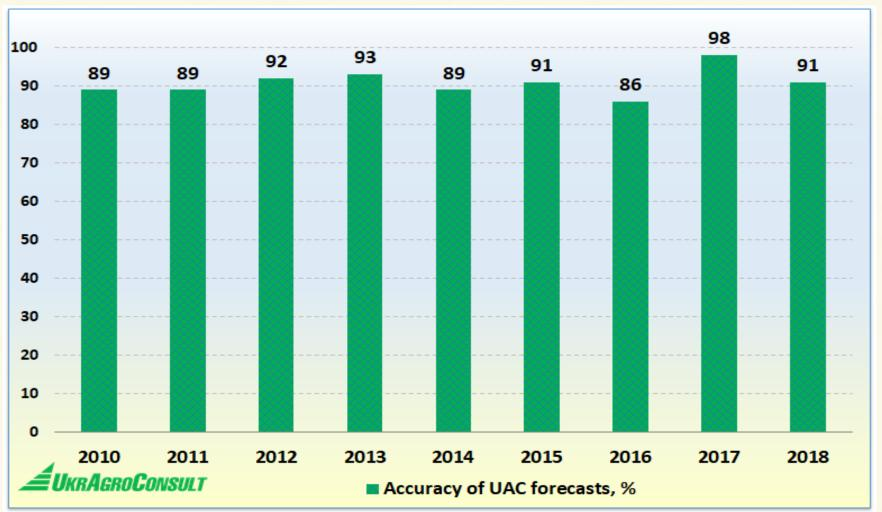
SalitaP

Rumors about Wheat Export Restrictions and CME Quotations: Russia and Ukraine





UkrAgroConsult Forecasts Accuracy Ukraine Grain Production, March release, 10Y average – 91%





NEXT SCENARIO: HOW TO THINK OF TOMORROW?

Agricultural data providers cash in on US federal shutdown FT, Mar 8, 2019 GREGORY MEYER — NEW YORK EMIKO TERAZONO — LONDON

 New Players in the Global Analytics – Could They Fill the Gap?

 Anyway - Stronger Competition is Easily Predicted in the Commodity Analysis Market



THANKYOU

call: +38044 364 5585

www.ukragroconsult.com

uac2015@ukragroconsuit.org

AgriSupp SUPPORTING DECISIONS

www.blackseagrain.net

www.ukragroconsult.com

