

13 March 2024 | 4:40 pm BreastScreen Australia Conference

Consumer Advisory contribution to and influence on BreastScreen SA program

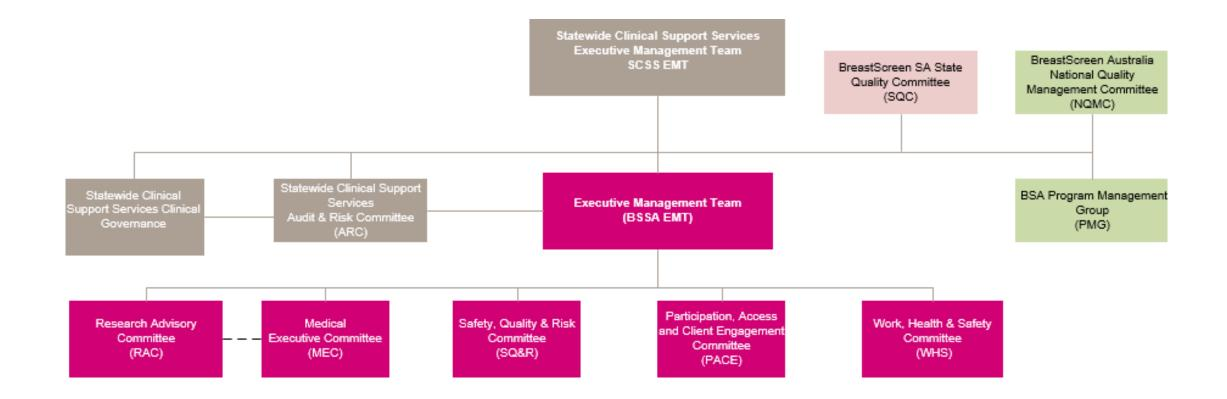
Developing BreastScreen SA's consumer and community engagement strategy



ELLEN KERRINS

Consumer Advisor BreastScreen SA

Governance & Quality Management



Client & community engagement strategy



Operational Plan 2023-2024

Operational Planning 2023-2024

BreastScreen SA Operational Planning

> Government of South Australia

Breast Screen





Professional Development Day 2023





Breast Density Research

Measuring breast density Shaping the future of breast cancer screening in South Australia

Screen

BreastScreen SA believes every woman should be aware of her individual risk factors for breast cancer, including her breast density.

Breast density is not a measure of how your breasts look or feel; it is the amount of glandular tissue in your breasts (that appears on a mammogram).

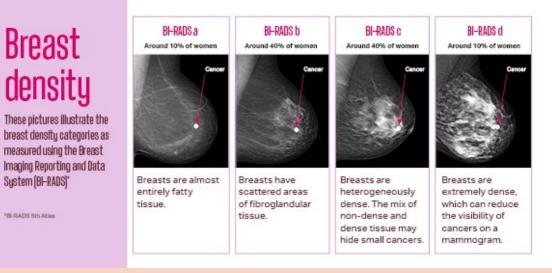
Breasts are made up of 2 main types of tissue - fatty and glandular tissue.

Fatty tissue appears dark on a mammogram, while glandular tissue appears 'dense' or white - as does breast cancer.

High breast density can increase the risk of breast cancer and can reduce the visibility of breast cancers on a screening mammogram.

You can find your breast density category in your results letter.

To find out more, please visit our website at breastscreen.sa.gov.au or call up on 13 20 50



Dear «Title» «Surname»

Result: No evidence of breast cancer Breast density category: BI-RADS a Next breast screen: Recommended for 2 years

We are pleased to advise that your recent screening mammogram showed no evidence of breast cancer. As this test only looks for breast cancer, we do not report on any non-cancerous (or benign) breast changes.

Your breast density category is BI-RADS a. This means your breasts are made of almost entirely non-dense (fatty) tissue. Around 10% of women who have a mammogram have this type of very low breast density. You can read more about breast density in the enclosed information or on our website at www.breastscreen.sa.gov.au

*BI-RADS Sth Atlas

System (BI-RADS)*

New Assessment Clinic at Wakefield Street



Online Bookings



Enter your suburb or postcode

Enter the suburb or postcode of where you would like to screen.

What is your preferred booking date?

19/02/2024

Do you have any of the following?

Please select all that apply:

O Breast implants

O Mobility restrictions

 Medical devices or piercings implanted in your upper body

 Continuous glucose monitoring device (with/without insulin pump)

O None

From 4-1 \$Setpenber 202;

increase inoveralloookings bookedreestboreen one

Prev Bast See BA clients Overdefor areastscreeth



Next

Incidents Reporting

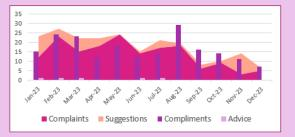




Consumer feedback by Charter of Healthcare Rights

01 Oct - 31 Dec 2023

Consumer feedback per month Jan -Dec 2023



Total Feedback	Complaints
49	10 complaints received
▼ 4	▼ 31
from last quarter	from last quarter
Total Complaints	Compliments
as % of screening	27 compliments received
10 / 23 075 mammograms	▼ 32
0.04%	from last quarter

Corporate Services	Incident and consumer feedback summary 01 Oct- 31 Dec 2023 Complaints and Suggestions – Charter of Health Care Rights Summary (22 received)	
Communication	Service Availability	
0 2 4	4 > 1 client complained there were not enough early, late or weekend screening appts > 1 client complained of lack of suitable dates for mobile unit clinic	
Improvements made in response to consu	Communication N = 7 Communication – Attitude N=1	
Communication Responding to complex behaviours in a breast so presentation at the December all of staff Professi All clients who had difficulty obtaining a satisfacted during working hours were accommodated Clients with a symptom i.e. lump are prompted to confirm eligibility – issue being monitored Access Feedback on hierarchy of online booking	Image: Section of the section of th	
to MapIT Team	Treatment N = 2	
 Feedback provided to staff as appropria 	 Treatment - Rough / Painful Treatment N = 2 1 x client complaint received re problems with last mammogram (mmg) and now wishes to suspend contact with BSSA. Client advised the procedure was very painful and feels the compression force was too great and burst her breast implants. Contact has been suspended as per clients wishes. Action Taken: Investigation of complaint by Radiography and clinical staff was conducted. Mammography compression forces applied in 2021 was minimal and the ocreent screening procedures for implants was followed. Letter sent too client on 22 December 2023. No incident reporting was required. 1 client experienced breast pain on compression during their screening mammogram and felt that the radiographer was diamissive 	
	Corporate Services N = 8	
	 1 client had difficulty locking changing room door 1 client suggested that BSSA branded signage is painted on the Marion Screening clinic 1 client suggested that hooks and/or shelf be placed in Finders Assessment Clinic 1 client suggested that chairs into assessment waiting area should be softer 	

- > 1 client complained that there is no pre populated questionnaire form and does not want to provide maiden name
- > 2 clients suggested an electronic form for consent forms
- 1 client suggested having artwork on the wall facing Assessment clinic biopsy machine to help her take her mind off what is happening.



13 March 2024 | 4:40 pm BreastScreen Australia Conference

Thank you...

BreastScreen SA's Consumer Advisory Group and Communications & Engagement team

ELLEN KERRINS

Consumer Advisor BreastScreen SA