STATINS: OPTIMISING THERAPY, ADDRESSING INTOLERANCE

Natalie Raffoul B.Pharm (Hons), GradCertPharmMed, MPS Joanne Gross B.Pharm (Hons), MPH, GradCertPharmPrac, BCGP, MSHPA





Cardiovascular disease





Most frequently managed conditions in Australian general practice



https://twitter.com/heartaust/status/781370301883887616

5 Reasons Why You SHOULD NOT Take Statins

ALERT! STATINS May NOT Be EFFECTIVE or SAFE





STATINS DO HARM. You are better off without them!

Alternative-Doctor.com Dr. Keith Scott-Mumby

The DANGERS of STATIN DRUGS





CASE STUDY



Meet Jim

- ▶ 52-year-old man who recently moved into the area
- Presents at your practice for the first time for a flu vaccination.
- It's been a while since he had his BP, cholesterol and glucose checked







Meet Jim

Medical history

Hypertension, diagnosed 6 years ago. Occasional heartburn.

Family history

Father had a stroke at age 54. Died at age 74. Mother had type 2 diabetes. Died at age 82.

Allergies Nil known.

Social history

Lives with wife and two boys (15 & 18yo) Graphic designer

SNAP

Lunches are often deep-fried takeaway Jim has been a smoker for 20 years, smoking 20 cigarettes per day. He has tried to quit smoking a number of times; all attempts have been unsuccessful. He has about 2-3 beers per week. Sedentary

Current medicines list		
MEDICINE	DOSE	
Irbesartan	150 mg daily	
Mylanta	prn	NPS MEDICI



Meet Jim

Blood test results (non-fasting)

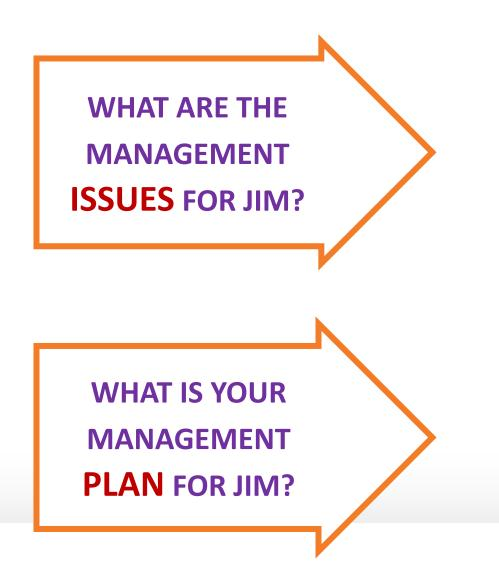
Lipid profile		
ТС	6.4 mmol/L	
HDL-C	0.8 mmol/L	
LDL-C	4.5 mmol/L	
TG	2.4 mmol/L	
Blood gluco	se	
Blood glucose 5.0 mmol/L		
HbA _{1c}	43.2 mmol/mol 6.1%	

Target < 4.0 mmol/L ≥ 1.0 mmol/L < 2.0 mmol/L < 2.0 mmol/L < 2.0 mmol/L < 5.5 mmol/L < 48 mmol/mol < 6.5%

Examination BP 136/86 mmHg BMI 32 kg/m² Waist circumference 108 cm



Small group discussion



Consider...

His lipid profile What CV risk factors does he have? Further screening

Consider...

- How will you quantify his risk
- How will you manage his risk?
- What do you need to check at baseline?
- Ongoing monitoring





Considering Jim's lipid profile, what would you do?



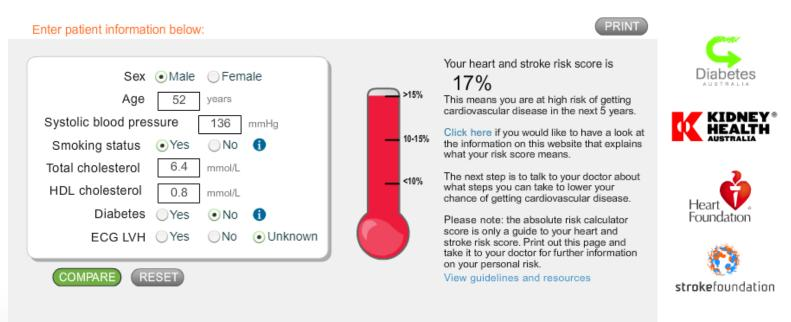
Blood test results (non-fasting)

	Target
6.4 mmol/L	< 4.0 mmol/L
0.8 mmol/L	\geq 1.0 mmol/L
4.5 mmol/L	< 2.0 mmol/L
2.4 mmol/L	< 2.0 mmol/L
se	Normal range
5.0 mmol/L	< 5.5 mmol/L
43.2 mmol/mol 6.1%	< 48 mmol/mol < 6.5%
	0.8 mmol/L 4.5 mmol/L 2.4 mmol/L 6 5.0 mmol/L 43.2 mmol/mol



Jim's absolute risk profile

Australian absolute cardiovascular disease risk calculator



An initiative of the National Vascular Disease Prevention Alliance 16:44 - Monday 21/08/2017





Guidelines recommend...

- High absolute CV risk or established CVD
 - Prescribe lipid-modifying medicines with lifestyle modification
- Moderate absolute CV risk
 - Try lifestyle modification before considering lipid-modifying medicines
- Low absolute CV risk
 - Encourage lifestyle modification; recognise that lipid-modifying medicines are usually not required



Don't commence therapy for hypertension or hyperlipidaemia without first assessing the absolute risk of a cardiovascular event.



Why treat high risk patients?

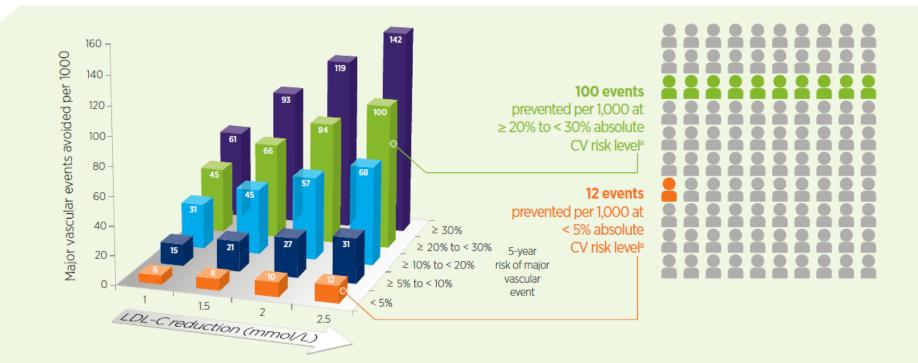


FIGURE 1 Predicted number of 5-year major vascular events prevented per 1,000 with LDL-C reductions from statin therapy at different absolute CV risk levels³

Bar graph adapted with permission from Cholesterol Treatment Trialists and Collaborators. Lancet 2012;380:581–90. ^a 2.5 mmol/L reduction of LDL-C with statin therapy





High risk patients missing out on statins

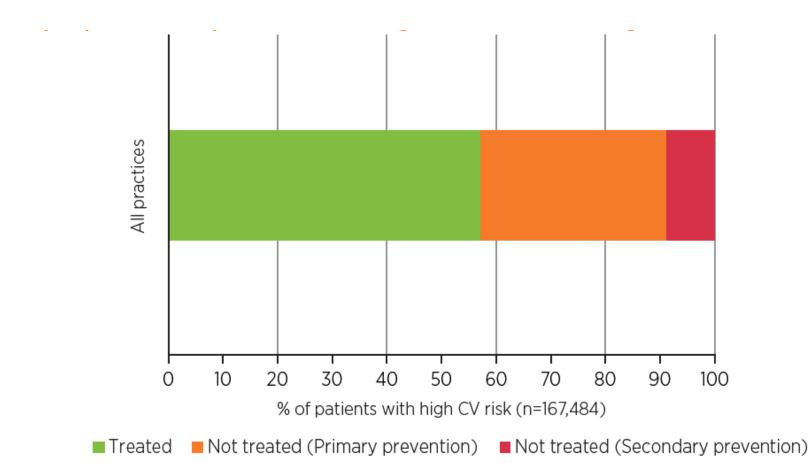


Figure 1: Proportion of patients aged 45–74 years at high CV risk according to statin treatment and prevention status



Now consider Jim with the same lipid profile, but <u>no</u> history of elevated BP or smoking.

PRINT

Would you recommend a lipid-modifying medicine?

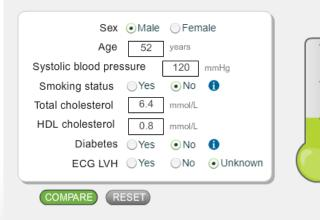
Australian absolute cardiovascular disease risk calculator

>15%

10-15%

<10%

Enter patient information below:





Your heart and stroke risk score is

what steps you can take to make sure you stay at low risk for getting cardiovascular disease

Please note: the absolute risk calculator score is only a guide to your heart and stroke risk score. Print out this page and take it to your doctor for further information on your personal risk. View guidelines and resources



Diabetes



strokefoundation

Blood	test	resu	lts ((non-f	fasting)

Lipid profile

HbA_{1c}

ТС	6.4 mmol/L
HDL-C	0.8 mmol/L
LDL-C	4.5 mmol/L
TG	2.4 mmol/L

Blood glucose

Blood glucose 5.0 mmol/L

43.2 mmol/mol 6.1%

Target

- < 4.0 mmol/L
- \geq 1.0 mmol/L
- < 2.0 mmol/L
- < 2.0 mmol/L

Normal range

< 5.5 mmol/L

< 48 mmol/mol < 6.5%



An initiative of the National Vascular Disease Prevention Alliance



Overprescribing of statins?

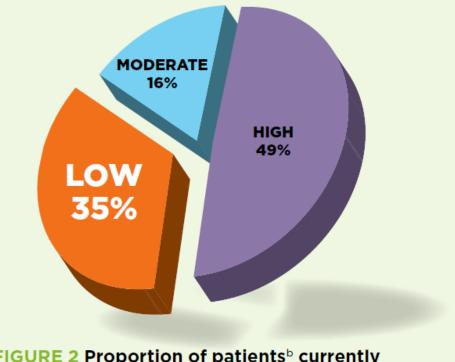
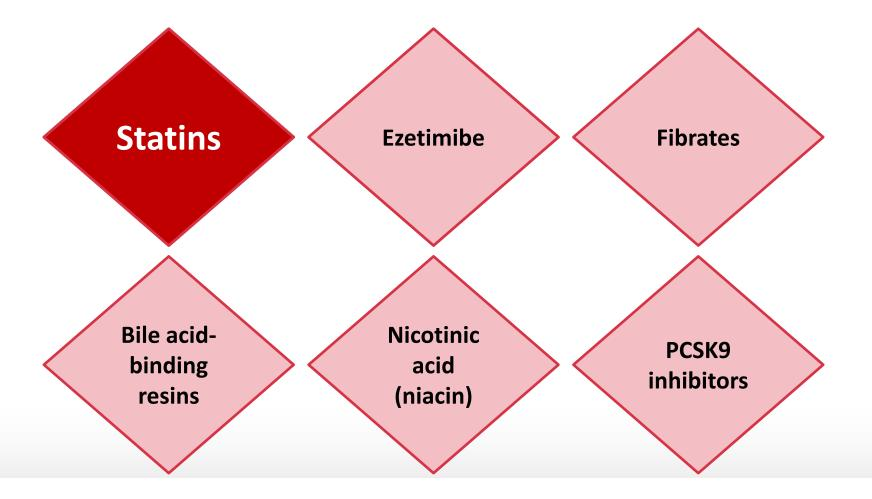


FIGURE 2 Proportion of patients^b currently prescribed statins who were at low, moderate and high absolute CV risk before starting treatment.

^b Australian general practice: MedicineInsight data: n=53,442⁷



Which lipid-modifying therapy to prescribe?







Statins are still first line

Statins		
	Risk reduction per 1 mmol/L c	lecrease in LDL-C
	All-cause mortality	12%
	CHD death	19%
	Major coronary events	23%
	Coronary revascularisation	24%
	Ischaemic stroke	19%
	Major vascular events	21%



CTT collaboration Lancet 2005; 366: 1267-1278



LDL-C: 'the lower the better'?

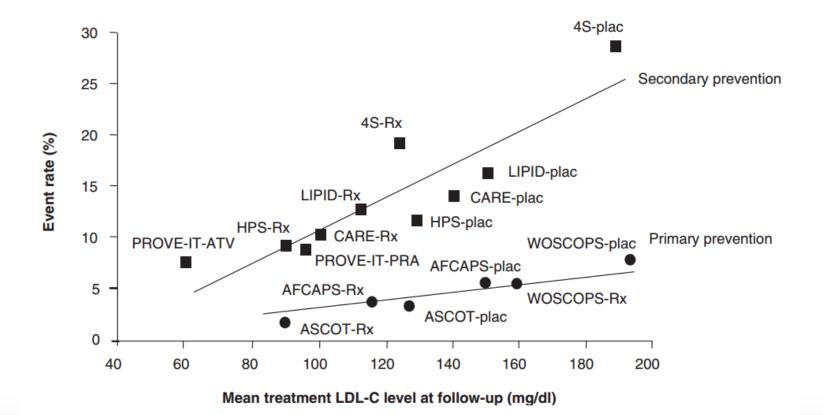


Figure 1. Relationship between on-treatment LDL-C and cardiovascular events in landmark statin trials.





The longer the duration, the better?

Table 2: Expected proportional risk reduction based on pre-treatment LDL-C, absolute magnitude of LDL-C reduction, and total duration of therapy.

Baseline LDL-C (mmol/L)	Absolute reduction LDL-C (mmol/L)	Duration of treatment exposure [expected proportional risk reduction (%)]				
		5 years	10 years	20 years	30 years	40 years
7	3.5	58	68	81	89	93
7	3.0	53	62	76	85	90
7	2.5	46	56	70	79	86
7	2.0	39	48	61	71	79
7	1.5	31	39	51	61	69
5	2.5	46	56	70	79	86
5	2.0	39	48	61	71	79
5	1.5	31	39	51	61	69
5	10	22	28	38	46	54
3	1.5	31	39	51	61	69
3	1.0	22	28	38	46	54
3	0.5	12	15	21	27	32
2	1.0	22	28	38	46	54
2	0.5	12	15	21	27	32



Which statin?









BUT first, what are you aiming for?



Australian guideline recommended lipid targets

тс	< 4.0 mmol/L
HDL-C	≥1.0 mmol/L
LDL-C	< 2.0 mmol/L primary prevention
	< 1.8 mmol/L secondary prevention ^c
Non-HDL-C	< 2.5 mmol/L
TG	< 2.0 mmol/L



NVDPA. Guidelines for the management of absolute cardiovascular disease risk. 2012.



Dose equivalency

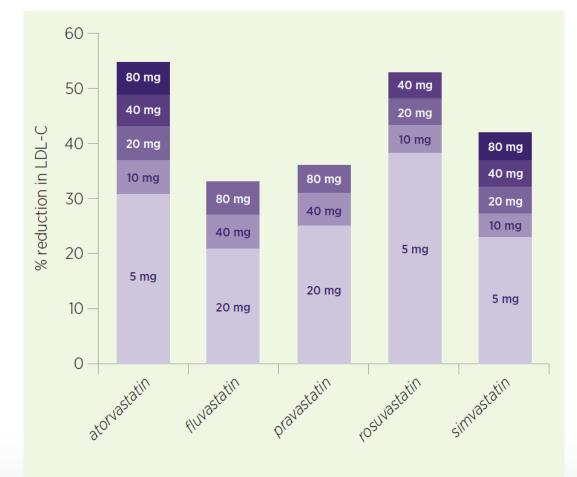


FIGURE 3 Effect of statins on LDL-C according to dose¹⁸

Adapted with permission from Law MR, et al. BMJ 2003;326:1423-7





Drug interactions (CYP450)

STATIN	METABOLISED BY	STATIN CONCENTRATION MAY BE INCREASED BY	STATIN CONCENTRATION MAY BE DECREASED BY	
Atorvastatin Simvastatin	CYP3A4 (main)	 CYP3A4 inhibitors Azole antifungals (all) Calcium channel blockers (only diltiazem, verapamil) Fluvoxamine Grapefruit juice HIV-protease inhibitor antiretrovirals (all) Macrolide antibacterials (only clarithromycin, erythromycin) Ticagrelor 	 CYP3A4 inducers Antiepileptics (some eg, carbamazepine phenytoin) HIV-protease inhibitor antiretrovirals (only ritonavir, tipranavir) Rifampicin St John's wort 	
Fluvastatin	CYP2C9 (main) CYP3A4 (lesser extent)		CYP2C9 inducers • Rifampicin • St John's wort CYP3A4 inducers (see above)	



Australian Medicines Handbook. Adelaide: Australian Medicines Handbook Pty Ltd, 2017.

Statin initiation and monitoring

START STATIN

At baseline check:

- CK
- ALT
- BSL

Counsel patients about what to expect when taking statins

CHECK AT 4 –8 WEEKS

- Lipids
- Adherence
- Lifestyle
- Adverse effects

Non-fasting lipid samples recommended in most cases

Non-adherence rates up to 67% after 12 months

Ongoing routine CK or ALT tests not recommended



So, back to Jim...

He agrees to start atorvastatin 20 mg daily.

6 weeks later...

Jim's LDL-C is 2.9 mmol/L





GROUP DISCUSSION



- 1) Increase statin dose
- 2) Switch to another statin
- 3) Add ezetimibe
- 4) Ask Jim to diet and exercise more





Statin initiation and monitoring

START STATIN

At baseline check:

- CK
- ALT
- BSL

Counsel patients about what to expect when taking statins

CHECK AT 4 -8 WEEKS

- Lipids
- Adherence
- Lifestyle
- Adverse
 effects

MEETING TARGETS

NOT MEETING TARGETS

- Check adherence to medicines and lifestyle
- Titrate statin to MTD

If persistently not meeting targetsconsider adding a second agent





How many patients are achieving lipid targets?

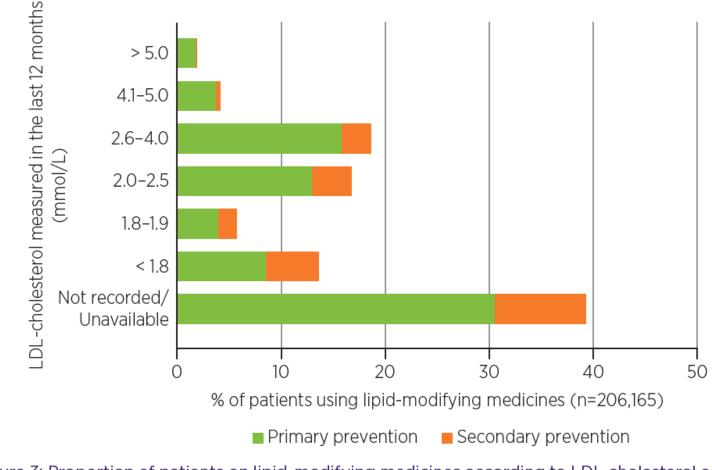


Figure 3: Proportion of patients on lipid-modifying medicines according to LDL-cholesterol and prevention status





What is the intensity of statin treatment?

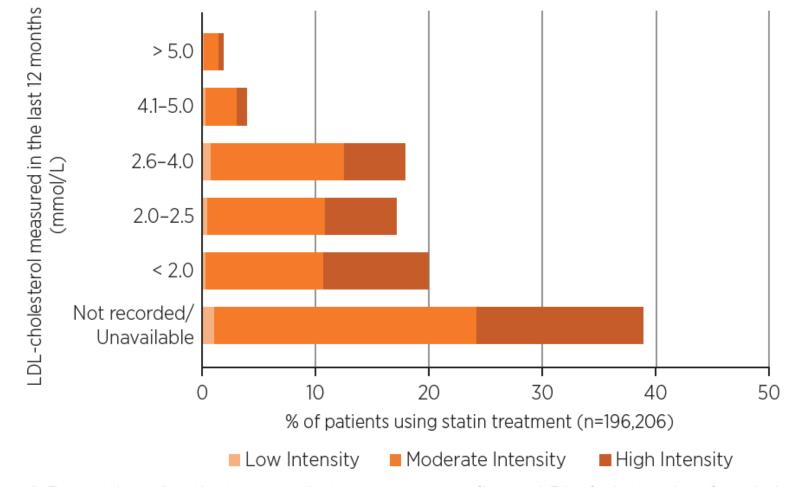


Figure 4: Proportion of patients on statin treatment according to LDL-cholesterol and statin intensity





6 months later...

- He is now on 40 mg atorvastatin (you up-titrated 4 months ago)
- When you ask him how things are going with his medicines he tells you he has sore muscles





SMALL GROUP DISCUSSION

(5 mins)



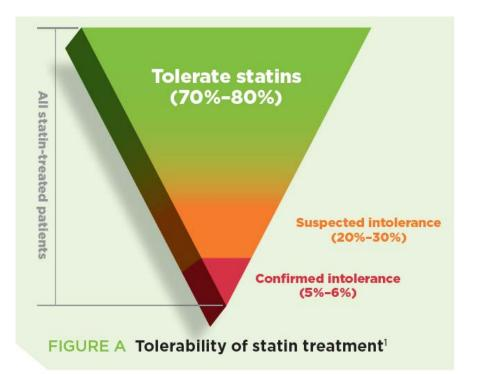
Consider...

How would you determine whether Jim's symptoms are likely to be statin-associated?

If you suspect statin- associated muscle symptoms (SAMS), what would you do to manage his symptoms?



SAMS = Statin Associated Muscle Symptoms



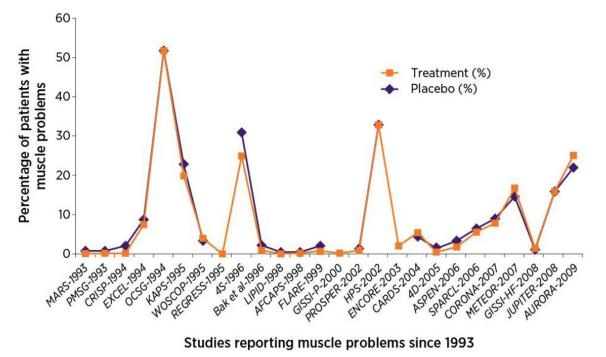


Figure 1. Muscle adverse events in statin- and placebo-treated patients in clinical trials between 1993 and 2009. Adapted from Ganga et al. 2014.¹²



Am Heart J. 2014 Jul;168(1):6-15. doi: 10.1016/j.ahj.2014.03.019.

PRIMO study



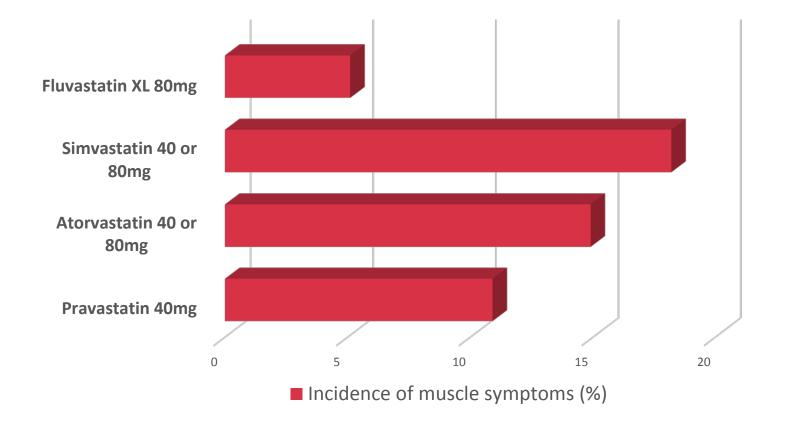


Figure 1: Rate of occurrence of muscular symptoms with individual statins in the PRIMO study





How do you know if statins are the culprit?

SAMS Assessment Guide

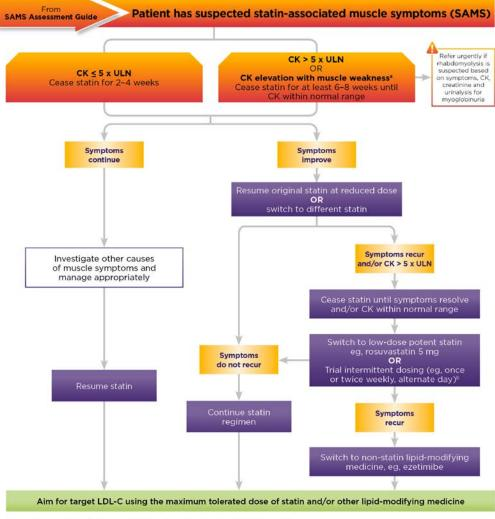
SAMS LESS LIKELY		SAMS MORE LIKELY
Unilateral Non-specific distribution Tingling, twitching, shooting pain, nocturnal cramps or joint pain	Nature of symptoms ^{4,6,7}	Bilateral Large muscle groups (eg, thighs, buttocks, calves, shoulder girdle) Muscle ache, weakness, soreness, stiffness, cramping, tenderness or general fatigue
Onset before statin initiation Onset > 12 weeks after statin initiation	Timing of symptoms ⁴	Onset 4–6 weeks after statin initiation Onset after statin dosage increase
 Non-statin causes of muscle symptoms including: conditions eg, hypothyroidism, polymyalgia rheumatica vitamin D deficiency unaccustomed/heavy physical activity medicines eg, glucocorticoids, antipsychotics, immunosuppressant or antiviral agents 	Other considerations ^{4,7}	Risk factors for SAMS including: • medicine or food interactions • high-dose statin therapy • history of myopathy with other lipid-modifying medicines • regular vigorous physical activity • impaired hepatic or renal function • substance abuse (eg, alcohol, opioids, cocaine) • female • low BMI
	CK levels ⁴	Elevated (> ULN; but may also be normal) Elevated CK levels decrease after statin ceased
		If SAMS is likely, proceed to the

SAMS Management Algorithm (see overleaf)



SAMS Management Algorithm

Managing SAMS – first Australian management algorithm



CK = creatine kinase, LDL-C = low density lipoprotein cholesterol, ULN = upper limit of normal

* CK > ULN and weakness demonstrated upon physical examination. ^b Higher potency statins with a long half-life are preferred for intermittent dosing eg, rosuvastatin and atorvastatin

Acknowledgements

Developed based on the 2012 Therapeutic Guidelines: Cardiovascular and 2016 European Society of Cardiology/European Atherosclerosis Society Guidelines for the management of dyslipidaemias, with input from experts:

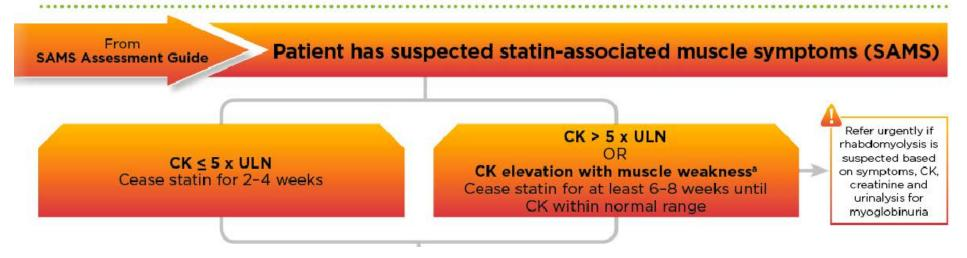
Assoc Prof David Colquhoun, Prof Ian Hamilton-Craig, Prof Mark Harris, Assoc Prof Karam Kostner, Prof Leonard Kritharides, Prof Mark Nelson, Dr Daniel Scherer, Assoc Prof David Sullivan, Prof Andrew Tonkin, Mr Garth Birdsey, Dr Chris Helms



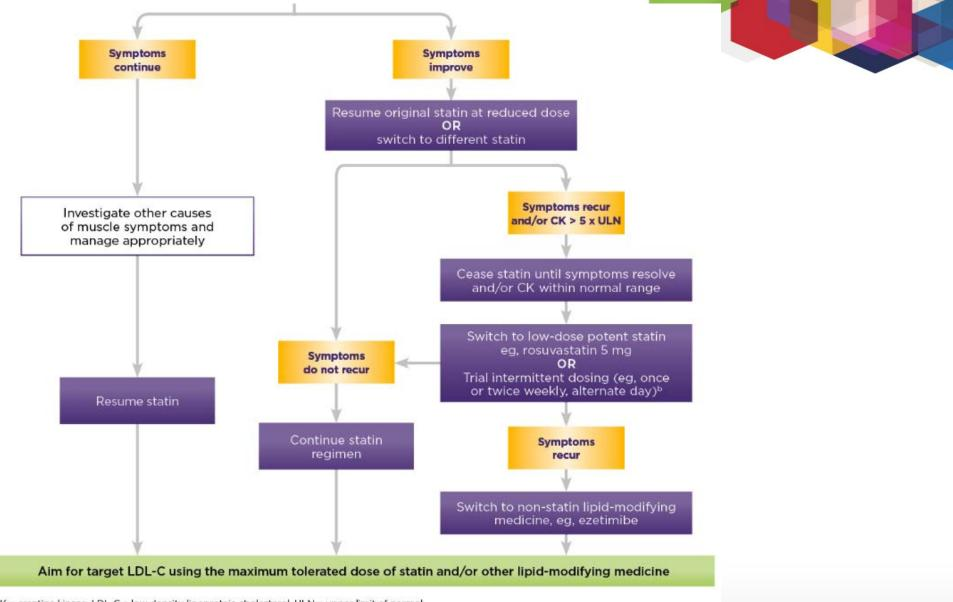
Independent, not-for-profit, evidence-based © 2017 NPS MedicineWise nps.org.au/statins



SAMS Management Algorithm







CK = creatine kinase, LDL-C = low density lipoprotein cholesterol, ULN = upper limit of normal ^a CK > ULN and weakness demonstrated upon physical examination. ^b Higher potency statins with a long half-life are preferred for intermittent dosing eg, rosuvastatin and atorvastatin



Independent, not-for-profit, evidence-based © 2017 NPS MedicineWise nps.org.au/statins





SUMMARY

- Assess absolute CV risk before prescribing lipid-modifying medicines
- Optimise LDL-C lowering by adequately trialling statin therapy before adding a second agent
- True statin intolerance is uncommon. Use a systematic approach to assess suspected statin intolerance





Virtual educational visits

- NPS MedicineWise now offers web-enabled virtual visits using Skype for Business
- Useful for practices or GPs who missed out on an educational visit. Or who find it difficult to schedule a visit at a date and time that suits them
- Contact your local Clinical Service Specialist to organize or our Program Engagement team: Phone: 02 8217 8700 Email: bookavisit@nps.org.au



Questions?

